

Turkey Monthly Banking Monitor

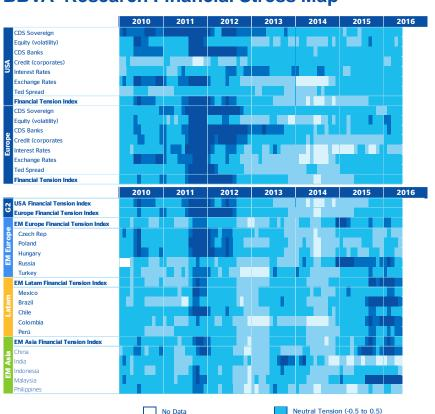
May June1st 2016



Global Developments

Financial tensions surged somewhat in May especially in EM as the probability of a FED rate hike increased.

BBVA Research Financial Stress Map



Very Low Tension (<1 sd) Low Tension (-1.0 to -0.5 sd) Financial Stress (FT) in Developed Markets remained in neutral with some volatility in equity markets as markets digest the potential hikes of the Fed Funds.

Financial stress were higher across the board in Emerging Markets. Turkey was not an exception but remain in neutral

Source: BBVA Research

High Tension (0.5 to 1 sd)

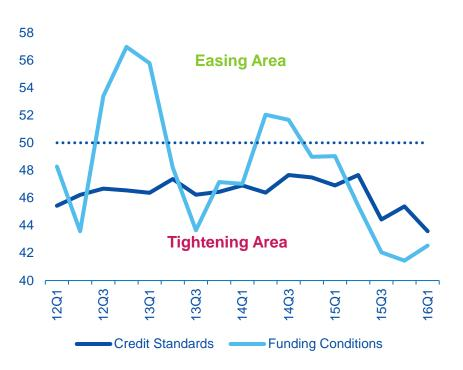
Very High Tension (>1 sd)



Global Developments

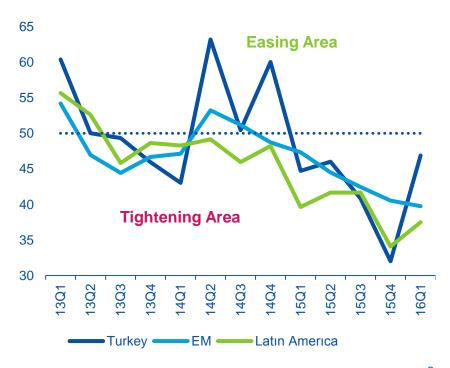
The EM Bank Lending Conditions tightened further with international funding conditions in negative but bottoming out. International funding still in the tightening area but improving faster in Turkey

IIF Bank Lending Survey for EM Levels



IIF Bank Lending Survey for International Funding Conditions for EM



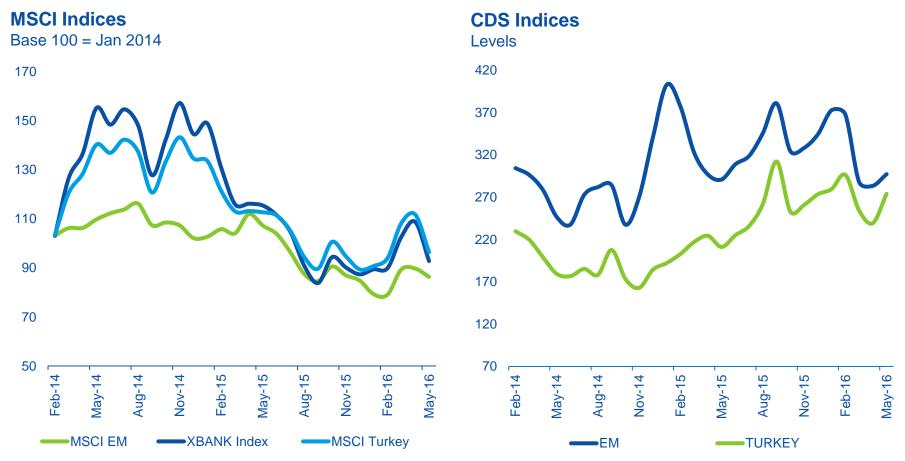


3



Turkey Financial Markets

EM Equities under pressure. Risk premium (CDS) mildly increase on a higher probability of a Fed rate hike in June.



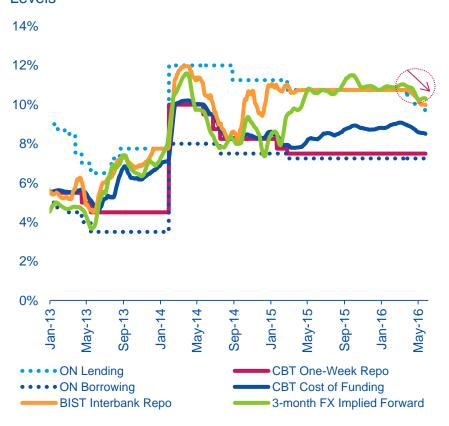
Source: Garanti Research, Bloomberg



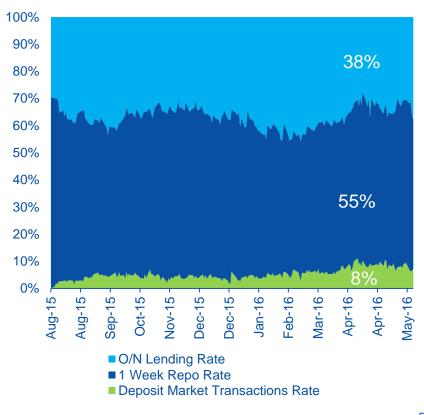
Monetary Policy

The CBT cut the upper bound of its interest rate corridor from 10% to 9.50% in May for the third consecutive month. Liquidity injections at 1W repo increased.

Turkey: Interest rate CorridorLevels



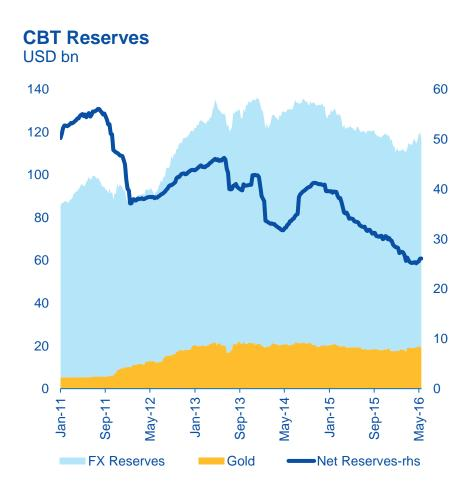
Turkey: Shares of the CBT Total Funding

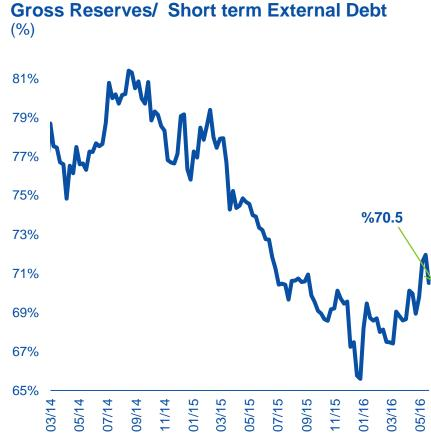




CBT Balance Sheet

FX reserves recovered somehow from low levels, CBT's net reserves stay at USD 26bn.





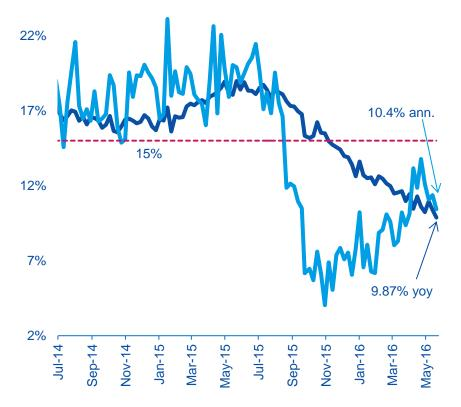
Source: Garanti Research, CBT

Loan Growth

YoY Credit growth fall below the 10% mark, the annual rate anticipate better momentum in the second part of the year

FX adjusted Credit Growth Rate

% yoy and 13 week ann. rates



YoY growth rate of FX adjusted credits fell below 10% (below the Central Bank 15% comfort range)

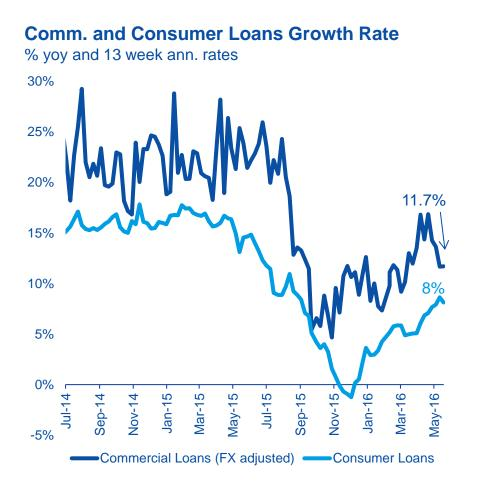
The annual rate and the ongoing CBT's easing process will support the stabilization/recovery in the second half of the year

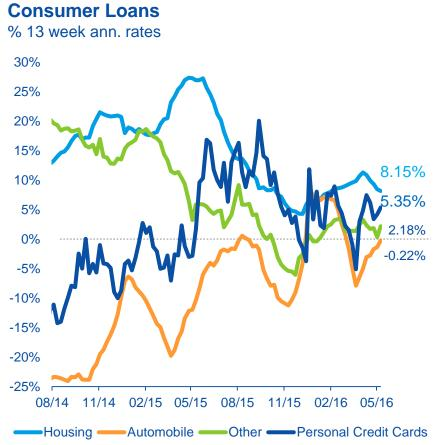
Source: Garanti Research and CBT



Loan Growth

Commercial loans slowed down while consumer continue to recover.





8

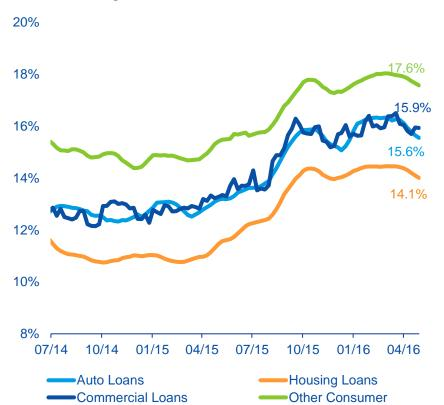
Source: Garanti Research, BRSA, CBT



Interest Rates

The CBT's decision to cut the upper bound of the interest rate corridor started to passthrough to retail and deposit rates

Comm. and Consumer Loans Interest Rates 4week mov.avg.



Deposit Interest Rates

4week mov.avg.



Source: Garanti Research, BRSA, CBT



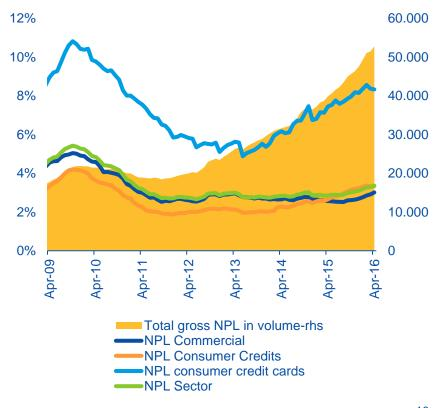
Asset Quality & Credit Risk

Non Performing Loans ratio continued its increase. NPL ratio of commercial credits reached 3% in April'16 compared to 2.5% in April'15. NPL of consumer credits inc. credit cards is 4.4% compared to 3.6% in the same period.

NPL Ratio of the Banking Sector

3.4% 3.4% 3,3% 3.2% 3,1% 3,0% 2,9% 2,8% 2.7% Feb-15 Aug-15 Dec-15 Feb-16 Apr-15

NPL Ratio and Volume by Segments



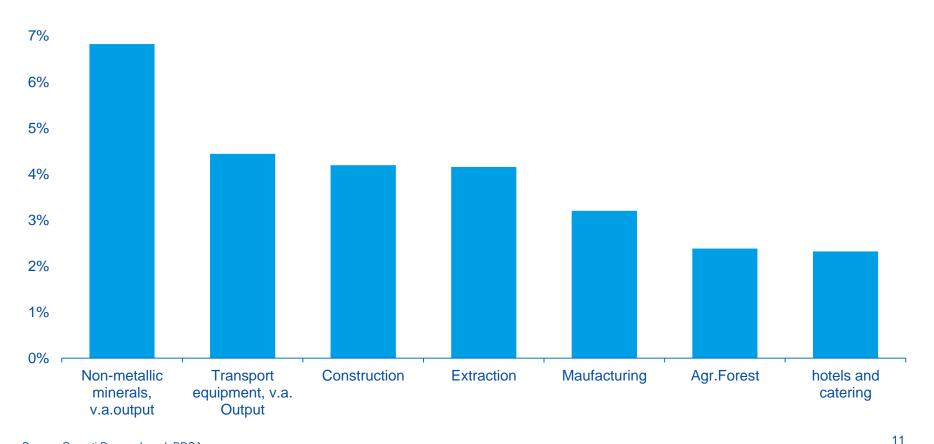
10



NPL in Sectorial Detail

Construction sector continues to take the lead at 6.8% in the NPL

NPL Ratio by Industry Sub-Segments

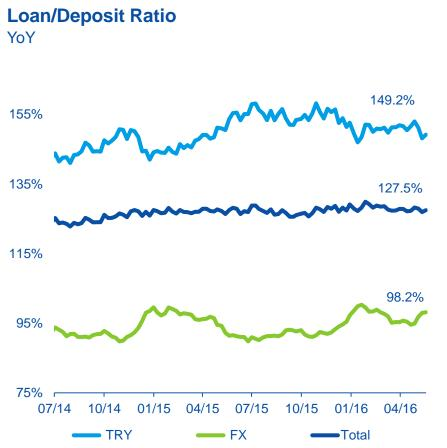


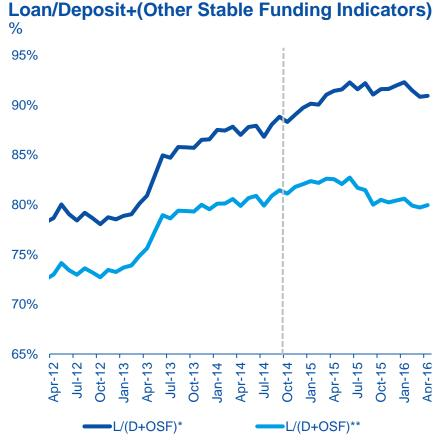
Source: Garanti Research and BRSA



Liquidity

CBT supports financial stability by inducing banks to borrow with core liabilities since Oct'14. The Loans to deposit CBT ratio L/(D+OSF) indicator stands at near 80%.

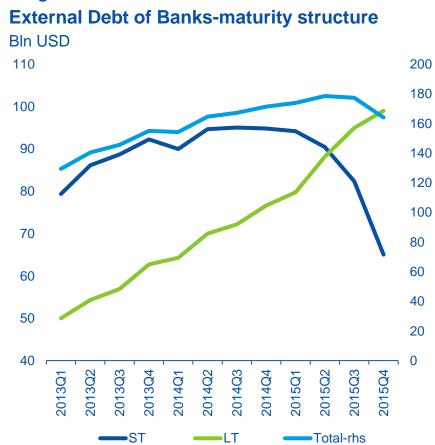


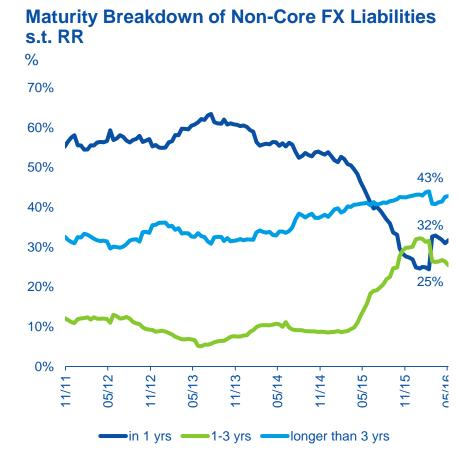




Liquidity

FX debts higher in the Long term than in the short term as banks continue to borrow at longer maturities.

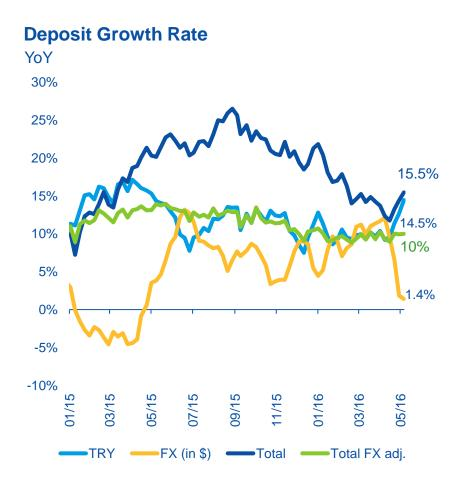


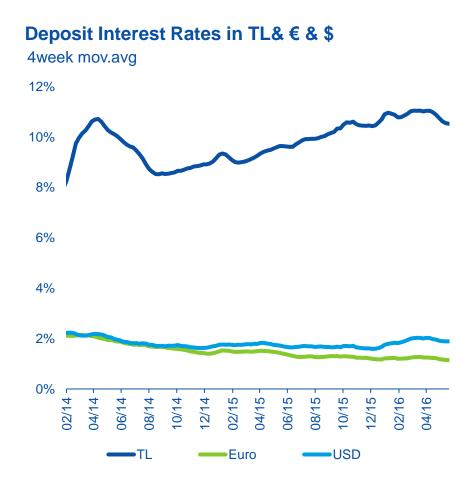




Deposits

A sharp swift in favor of TL deposits in May.





Source: Garanti Research and CBT



Solid Buffers

Both CAR and Common Equity Tier 1 capital ratios increased by almost 30bps in May (MoM).

Capital Adequacy Ratio & CET 1

20% 18% 15.8% 16% 13.6% 14% 12% 12% local regulatory minimum 10% 8% 4.5% local reg. min. 6% 4% Jan-15 Mar-15 May-15 Jan-16 May-14 Nov-14 Jul-15 Sep-15 Nov-15 **Mar-14** Jul-14 Sep-14 CAR Tier 1 Ratio

EM Capital Adequacy Ratios (Q4'15)



Source: Garanti Research, BRSA

Source: Garanti Research and IMF FSI



Regulatory Developments

- Risk weights on consumer loans: BRSA changed the risk weightings of consumer loans in line with Basel-III alignment. Effective as of March 31th, risk weightings of the non-mortgage consumer loans decreased to 75% from the range of 100-250%, risk weighting of the residential mortgages that are fully collateralized came down to 35% from 50%.
- Capital Adequacy (CAR): Regulation on CAR for systemically important financial institutions (SIFI), in line with the Basel-III process, has been published. Based on a score defined by the regulator, banks are classified in three categories and required to keep additional buffers depending on their categories. SIFI buffers will increase gradually and the buffers will be fully implemented by 2019. SIFI buffers for each year and each group is provided below:

	2016	2017	2018	2019
Group 1	0.25	0.50	0.75	1.00
Group 2	0.37	0.75	1.12	1.50
Group 3	0.50	1.00	1.50	2.00



Turkey Monthly Banking Monitor

May June 1st 2016

Garanti – BBVA Research
Deniz Ergun denizerg@garanti.com.tr