ECONOMIC ACTIVITY PULSE

**BBVA** 

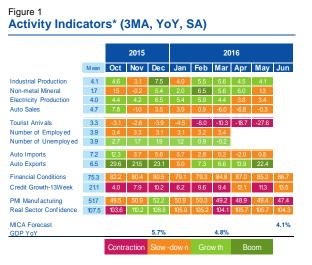
# Turkey: Still Robust GDP Growth in 2Q

Uğur N. Küçük / Seda Guler / Asuman Kemiksiz / Gonzalo de Cadenas

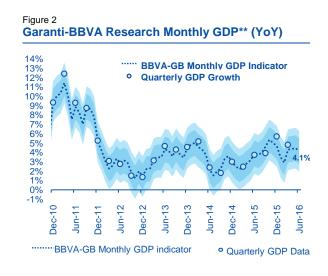
Industrial production (IP) grew by 5.6% (WDA YoY) in May, beating the consensus estimate (4.1%). On a separate release, retail sales (ex-auto) growth slowed down to 1.3% (WDA YoY) in May from 3.4% of April. April-May production and demand side data pointed at a modest slowdown economic activity in 2Q16 especially in ex-auto items, partly confirming the earlier easing signals from the confidence indicators. The indicators suggest a moderation of GDP growth towards 4% in 2Q16 following the 4.8% growth of 1Q16. We expect some moderation ahead but we maintain our 3.9% 2016 annual GDP growth forecast.

The Industrial production beat expectations & monthly GDP grows at 4%...

Industrial production surprised on the upside by growing 5.6% YoY (consensus 4.1%). With this, the annual growth rate of IP rebounded to 3.8% in April-May period, partially relieving the wounds of the weak start to 2Q16 in April (0.7% YoY). The production of consumer and capital goods was the prominent factors behind the correction. Hence so far in 2Q, the slowdown in the IP growth (from 5.6% YoY growth in 1Q) was on the back of the deceleration in the manufacture of all of the main sub-items except for the capital goods. In the sectorial detail, the data gives mixed outlook for the components of the domestic demand. While the sectors including the food, pharmaceutical and chemical products are strong; non-metallic products (related to construction) and furniture sectors are weaker. Meanwhile, exporting sectors continue to post robust growth.



\* Series are non-calendar adjusted. \*\*Garanti- BBVA Research monthly GDP is dynamic factor model (DFM) synthesizing high-frequency indicators to proxy monthly growth of GDP. A detailed explanation was made in Turkey Economic Outlook 3Q2015. Source: Garanti-BBVA Research Monthly GDP Model, Turkstat



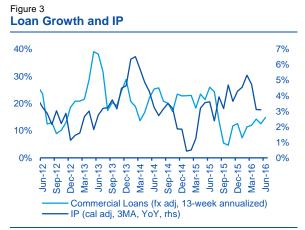
\* Series are non-calendar adjusted. \*\*Garanti- BBVA Research monthly GDP is dynamic factor model (DFM) synthesizing high-frequency indicators to proxy monthly growth of GDP. A detailed explanation was made in Turkey Economic Outlook 3Q2015. Source: Garanti-BBVA Research Monthly GDP Model, Turkstat

## ... risks are neutral around our above consensus 3.9% growth forecast

Our monthly GDP indicator points at a growth rate of 4.1% in 2Q, moderating from 1Q's 4.8% but still showing robust growth rates. Going into the high season in summer, tourism sector will weigh more on growth on the downside even after the recent initiative with Russia to suspend the sanctions. However, the lagged effects of minimum wage hike and refugees will prevent a significant slowdown, in our view. We maintain our 3.9% above consensus growth forecast for 2016, risks are balanced.





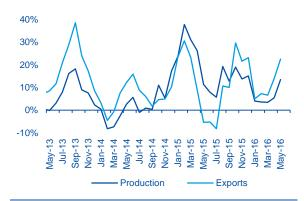


Source: Garanti Research, Turkstat, CBT, BRSA

#### Figure 5

**BBVA** 

### Automotive Production & Exports (3MA, YoY)



Source: Garanti Research, Turkstat, CBT, AMA

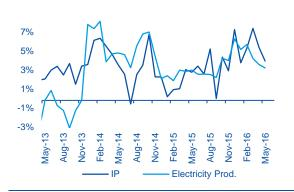
Figure 7

**Consumer Confidence & Retail Sales (3MA)** 



Source: Garanti Research, Turkstat

Figure 4 IP & Electricity Production (3MA, YoY)

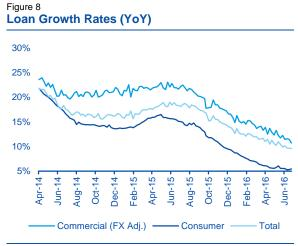


Source: Garanti Research, Turkstat, TETC

#### Figure 6 Manufacturing PMI & Calendar Adj. IP



Source: Garanti Research, Turkstat, Markit Economics







#### DISCLAIMER

This document has been prepared by BBVA Research Department, it is provided for information purposes only and expresses data, opinions or estimations regarding the date of issue of the report, prepared by BBVA or obtained from or based on sources we consider to be reliable, and have not been independently verified by BBVA. Therefore, BBVA offers no warranty, either express or implicit, regarding its accuracy, integrity or correctness.

Estimations this document may contain have been undertaken according to generally accepted methodologies and should be considered as forecasts or projections. Results obtained in the past, either positive or negative, are no guarantee of future performance.

This document and its contents are subject to changes without prior notice depending on variables such as the economic context or market fluctuations. BBVA is not responsible for updating these contents or for giving notice of such changes.

BBVA accepts no liability for any loss, direct or indirect, that may result from the use of this document or its contents.

This document and its contents do not constitute an offer, invitation or solicitation to purchase, divest or enter into any interest in financial assets or instruments. Neither shall this document nor its contents form the basis of any contract, commitment or decision of any kind.

In regard to investment in financial assets related to economic variables this document may cover, readers should be aware that under no circumstances should they base their investment decisions in the information contained in this document. Those persons or entities offering investment products to these potential investors are legally required to provide the information needed for them to take an appropriate investment decision.

The content of this document is protected by intellectual property laws. It is forbidden its reproduction, transformation, distribution, public communication, making available, extraction, reuse, forwarding or use of any nature by any means or process, except in cases where it is legally permitted or expressly authorized by BBVA.