

**INFLATION PULSE** 

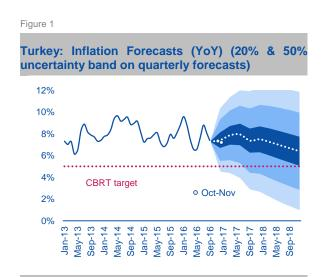
# Turkey: Food Prices Lowered the Headline

Ugur N. Kucuk / Seda Guler / Asuman Kemiksiz / Gizem Onen

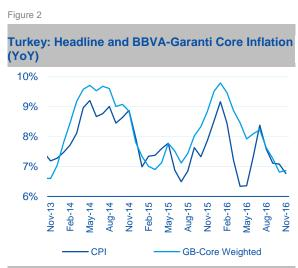
Consumer prices rose less than expected (0.52% vs 0.80%) in November driving the headline inflation to moderate from 7.2% to 7.0%. Monthly contraction in food prices was the main driver behind the lower than expected headline figure. Core inflation remained flat at 7% due to weak to modest demand conditions. However, inflation is set to increase starting from December as the recent sharp depreciation in TL, higher energy prices and the recent tax hikes on auto and tobacco&alcohol will outweigh the impact of weak domestic demand. In this respect, risks on our 7.7% year-end inflation are balanced.

### Food and core prices helped one more time in November

Monthly food inflation was -0.67%, leading to the lowest November annual inflation by 3.25%. Both the unprocessed and processed food prices contributed to the decline; however the unprocessed prices took the lead. Core inflation stayed flat at 7% as the lower increase than its seasonal average and the high base effect of last year in clothing prices and the fall in furniture prices compensated the rise in tourism related sub-items (first annual increase in both recreation & culture and restaurant &hotel prices since the start of 2016). Going forward, we expect the exchange rate pass-through and the recent prices hikes to outweigh weak domestic demand as the main driver in core prices. We calculate a minimum total impact of recent hikes around 0.6pp on the headline figure as of December.



Source: Garanti Research & Turkstat



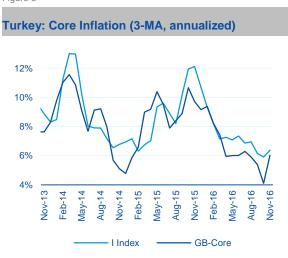
Source: Garanti Research Inflation Model & Turkstat



### Risks on our 7.7% year-end inflation are balanced

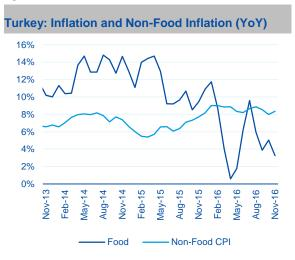
Looking ahead, the pass though of the sizeable exchange rate depreciation, the recent tax and regulated transportation price hikes and rising pressure stemming from energy prices (higher oil prices and low base effect of last year) will likely push the headline inflation in December higher. On the positive side, pressures from food prices and the output gap could be lower. All in all, we think that risks to our 7.7% year-end headline inflation forecast are balanced.

Figure 3



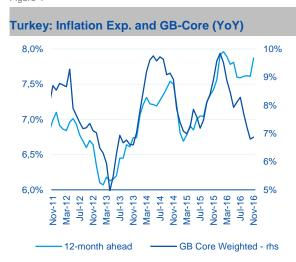
Source: Garanti Research Inflation Model & Turkstat

Figure 5



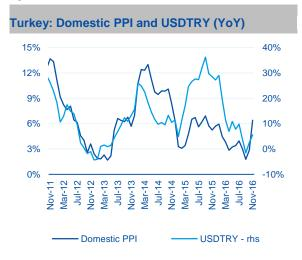
Source: Garanti Research & Turkstat

Figure 4



Source: Garanti Research Inflation Model & Turkstat

Figure 6



Source: Garanti Research, CBT & Turkstat



## Turkey Economic Watch 5 Dec 2016

Table 1

Turkey: CPI in Subcomponents			
CPI	MoM	YoY	
Total	0.5%	7.0%	
Food	-0.6%	3.6%	
Beverage & Tobacco	0.0%	22.6%	
Clothing & Textile	3.9%	4.6%	
Housing	0.9%	5.9%	
Household Equipment	-0.1%	5.5%	
Health	0.1%	9.2%	
Transportation	0.5%	9.6%	
Communication	0.6%	3.1%	
Recr. & Culture	1.3%	4.3%	
Education	0.1%	9.5%	
Rest. & Hotels	0.5%	8.5%	
Misc. Goods & Services	1.2%	10.9%	

Source: Garanti Research & Turkstat

Table 2

Turkey: Domestic PPI in Subcomponents			
Domestic PPI	MoM	YoY	
Total	2.0%	6.4%	
Mining & Quarrying	2.5%	6.2%	
Manufacturing	2.4%	8.2%	
Food Products	0.8%	5.6%	
Textiles	2.1%	7.3%	
Wearing Apparel	-0.1%	4.6%	
Coke & Petroleum Products	0.8%	16.8%	
Chemicals	4.1%	7.3%	
Other Non-Metallic Mineral	0.8%	2.5%	
Basic Metals	10.1%	18.1%	
Metal Products	2.8%	7.9%	
Electrical Equipment	1.8%	7.2%	
Electricity, Gas, Steam	-3.2%	-13.4%	

Source: Garanti Research & Turkstat



### Turkey Economic Watch

#### **DISCLAIMER**

This document has been prepared by BBVA Research Department, it is provided for information purposes only and expresses data, opinions or estimations regarding the date of issue of the report, prepared by BBVA or obtained from or based on sources we consider to be reliable, and have not been independently verified by BBVA. Therefore, BBVA offers no warranty, either express or implicit, regarding its accuracy, integrity or correctness.

Estimations this document may contain have been undertaken according to generally accepted methodologies and should be considered as forecasts or projections. Results obtained in the past, either positive or negative, are no guarantee of future performance.

This document and its contents are subject to changes without prior notice depending on variables such as the economic context or market fluctuations. BBVA is not responsible for updating these contents or for giving notice of such changes.

BBVA accepts no liability for any loss, direct or indirect, that may result from the use of this document or its contents.

This document and its contents do not constitute an offer, invitation or solicitation to purchase, divest or enter into any interest in financial assets or instruments. Neither shall this document nor its contents form the basis of any contract, commitment or decision of any kind.

In regard to investment in financial assets related to economic variables this document may cover, readers should be aware that under no circumstances should they base their investment decisions in the information contained in this document. Those persons or entities offering investment products to these potential investors are legally required to provide the information needed for them to take an appropriate investment decision.

The content of this document is protected by intellectual property laws. It is forbidden its reproduction, transformation, distribution, public communication, making available, extraction, reuse, forwarding or use of any nature by any means or process, except in cases where it is legally permitted or expressly authorized by BBVA.