

**ECONOMIC ACTIVITY PULSE** 

## **Turkey: Gradual Recovery Underway**

Ugur Kucuk / Seda Guler / Asuman Kemiksiz / Gizem Onen

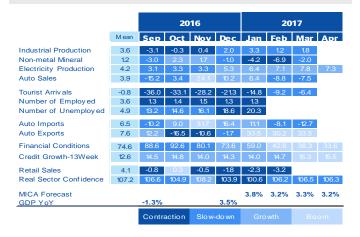
8 May 2017

Incoming data suggest the gradual recovery in economic activity is still underway. Our monthly GDP indicator signals economic activity to grow at 3.3% YoY, slightly lower than 4Q16 growth of 3.5%. Industrial production (IP) in March grew by 2.8% (calendar adjusted, yoy), parallel to the market but lower than our expectations. Looking ahead, exports have lost momentum in April as the support from the automotive sector has loosened somewhat. Another important hard data, electricity consumption also moderated in April, suggesting that activity lost some pace around the referendum. We think that lagged impacts of Government incentives on top of rapid credit expansion and tax cuts will be supporting growth, especially in 2H17.

## Moderating IP growth in the short term

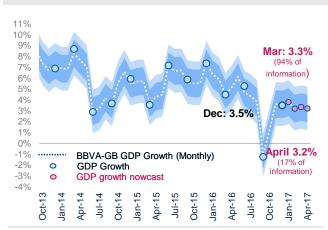
The positive news on March IP data are the intermediate goods production which turned to growth and sizable contribution from durable consumer goods thanks to the tax cuts of the Government. In quarterly terms, IP grew by 1.8% (yoy) in 1Q17, slightly lower than 2.0% in 4Q16. The outlook is more or less the same with the prominent factors of energy and capital goods, contributing 1.2pp and 0.8pp, respectively. The support from consumer goods production has become in favor of durable goods, while intermediate goods production remained weak. In sectorial detail, auto and electricity production continued to lead as IP excluding these two sectors contracted by 0.7%. Exporting sectors performed relatively better in 1Q17, confirming the likely positive net exports contribution. Looking ahead, IP is likely to find support from the lagged effects of strong credit growth thanks to the Treasury guarenteed Credit Guarantee Fund, the extended tax cuts on durable white goods and continuum of fiscal expansion. Improving EU demand and trade relations with important export partners, including Russia, will also help to keep recovery on track.

Figure 1 Activity Indicators (3MA, YoY, SA)



Source: Garanti-BBVA Research Monthly GDP Model, Turkstat

Figure 2 Garanti-BBVA Research Monthly GDP (YoY)\*



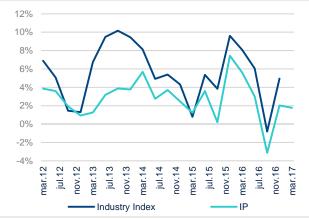
Source: \*BBVA-Garanti monthly GDP is dynamic factor model (DFM) synthesizing high-frequency indicators to proxy monthly growth of GDP. Source: BBVA-Garanti Monthly GDP Model, Turkstat \*Our indicator is also available on Bloomberg with the ticker GBTRGDPY Index

## Gradual recovery is on track, lagged effects will be supportive in 2H17

Although IP growth shows signals of slowdown in the short term we think the gradual recovery is still on track. The lagged effects of policy stimulus, improving EU demand and export relations and favorable base effects in 2H17 are all supporting. After posing a relatively moderate growth rate in the first half, we forecast the recovery to gain momentum in the second half. We deem the overall risks are balanced on our 2017 growth estimate of 3%.

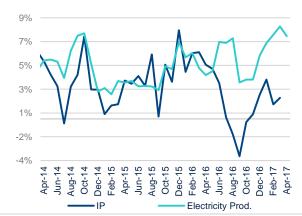


Figure 3 IP vs Industry component in GDP (3MA, YoY)



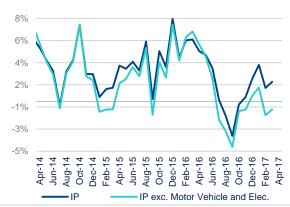
Source: Garanti Research, Turkstat

Figure 5 IP & Electricity Production (3MA, YoY)



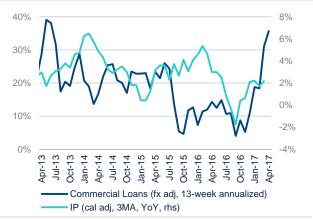
Source: Garanti Research, Turkstat, TETC

**Figure 7** IP Excluding Motor and Electricity Production (3MA, YoY)



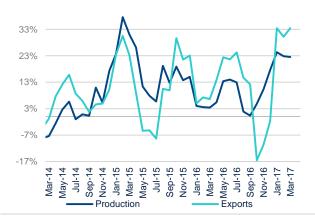
Source: Garanti Research & Turkstat

Figure 4 Loan Growth and IP



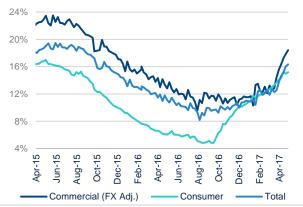
Source: Garanti Research, Turkstat, CBT, BRSA

Figure 6 Automotive Prod. & Exports (3MA, YoY)



Source: Garanti Research, Turkstat, CBT, AMA

Figure 8 Loan Growth Rates (YoY)



Source: Garanti Research, Turkstat, CBT, BRSA



## **DISCLAIMER**

This document has been prepared by BBVA Research Department, it is provided for information purposes only and expresses data, opinions or estimations regarding the date of issue of the report, prepared by BBVA or obtained from or based on sources we consider to be reliable, and have not been independently verified by BBVA. Therefore, BBVA offers no warranty, either express or implicit, regarding its accuracy, integrity or correctness.

Estimations this document may contain have been undertaken according to generally accepted methodologies and should be considered as forecasts or projections. Results obtained in the past, either positive or negative, are no guarantee of future performance.

This document and its contents are subject to changes without prior notice depending on variables such as the economic context or market fluctuations. BBVA is not responsible for updating these contents or for giving notice of such changes.

BBVA accepts no liability for any loss, direct or indirect, that may result from the use of this document or its contents.

This document and its contents do not constitute an offer, invitation or solicitation to purchase, divest or enter into any interest in financial assets or instruments. Neither shall this document nor its contents form the basis of any contract, commitment or decision of any kind.

In regard to investment in financial assets related to economic variables this document may cover, readers should be aware that under no circumstances should they base their investment decisions in the information contained in this document. Those persons or entities offering investment products to these potential investors are legally required to provide the information needed for them to take an appropriate investment decision.

The content of this document is protected by intellectual property laws. It is forbidden its reproduction, transformation, distribution, public communication, making available, extraction, reuse, forwarding or use of any nature by any means or process, except in cases where it is legally permitted or expressly authorized by BBVA.