

Inflation: Outlook worsens on core dynamics

Seda Guler / Gizem Onen

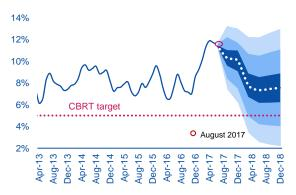
5 September 2017

In August, consumer prices rose by 0.52%, remarkably higher than the consensus (0.1%) and even our estimate (0.3%). Annual consumer inflation jumped up to double digits (10.7% from 9.8% in July) as expected but now posing extra upward risk for the year-end figure. The negative surprise is coming from the core inflation as it increased to 10.2% (vs. our expectation of 9.9%) while food inflation proved to be lower than its seasonal average. Exchange rate pass-through mostly on the recent appreciation of Euro, second round price effects on especially services prices and spill-overs from the narrowing output gap continued to be the factors behind. Elsewhere, domestic producer prices (PPI) inflation picked up to 16.3% from 15.5%, impying ongoing upward pressure from cost push factors on consumer prices. Looking ahead, we expect core inflation to ease below 10% only starting from December and the headline to touch 11% in September and stay close to those levels till December before it would sizably fall to 9-9.5% at the end of the year.

New round of pass-through on core prices

As we highlighted in our previous publications, core inflation outlook continued to deteriorate in August (1.0pp jump only in 2 months). Recent appreciation of Euro prevents the likely relief from the slowing yearly depreciation of TL against US dollar. Clothing, furniture and automobile prices reflect this pass-through, as only these could mostly explain the hike in core inflation. Second round price effects on services prices on top of cost push factors also imply upward pressure together with narrowing output gap. Apart from these, as the methodological change of this year will give extra push on the core in the two months ahead, we expect the core to stay close to 10.5% in the next 3 months and then ease marginally below 10% in December. Food inflation will also be the other increasing factor as annual food inflation rose to 11.8% in August from 9.9% and the base effects will be on the pushing side till December. Besides, energy inflation also picked up on fuel prices, contributing to the annual headline by 0.3pp on the upside.





Aug-17

Aug-19

GB-Core Weighted

Figure 2 CPI & BBVA-Garanti Core Inflation (YoY)

Source: Garanti Research Inflation Model & Turkstat

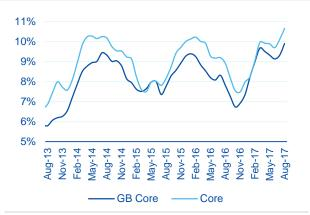
Upside risks for the year-end and implying more inertia for the next year

This year's methodological change assigning fixed weights and second round price effects on cost push factors will keep core inflation close to 10.5% till December before easing only marginally below 10% in December and converging to 8-8.5% towards the end of 1Q18. We maintain our year-end headline inflation estimate at 9%, with clearly upside risks from core inflation outlook, which would require the CBRT to stay tight a little longer, in our view.

Source: Garanti Research & Turkstat

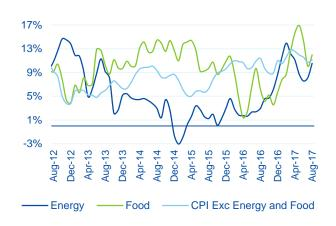


Figure 1 BBVA-GB and CBRT Core Inflation (YoY)



Source: Garanti Research Inflation Model & Turkstat

Figure 1 Food and Energy Inflation (YoY)



Source: Garanti Research & Turkstat

Figure 1 CPI in Subcomponents

CPI	MoM	YoY
Total	0.5%	10.7%
Food	-0.2%	12.0%
Beverage & Tobacco	0.0%	10.4%
Clothing & Textile	-3.1%	5.7%
Housing	0.7%	7.8%
Household Equipment	1.7%	8.7%
Health	0.2%	11.7%
Transportation	2.1%	17.4%
Communication	0.1%	1.8%
Recr. & Culture	0.3%	11.2%
Education	2.8%	10.3%
Rest. & Hotels	1.0%	11.1%
Misc. Goods & Services	0.7%	10.9%

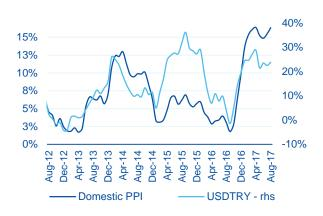
Source: Garanti Research & Turkstat

Figure 2 Inflation Exp. and GB-Core Inflation (YoY)



Source: Garanti Research Inflation Model & Turkstat

Figure 2 Domestic PPI and USDTRY (YoY)



Source: Garanti Research, CBT & Turkstat

Figure 2 Domestic PPI in Subcomponents

Domestic PPI	MoM	YoY
Mining & Quarrying	0.9%	11.4%
Manufacturing	0.9%	17.9%
Food Products	-0.2%	9.9%
Textiles	-0.2%	19.8%
Wearing Apparel	0.1%	7.4%
Coke & Petroleum Produ	5.3%	43.5%
Chemicals	-0.1%	21.2%
Other Non-Metallic Mine	0.2%	8.1%
Basic Metals	4.0%	42.5%
Metal Products	0.9%	18.8%
Electrical Equipment	1.3%	18.1%
Electricity, Gas, Steam	0.8%	0.1%

Source: Garanti Research Inflation Model & Turkstat



DISCLAIMER

This document has been prepared by BBVA Research Department, it is provided for information purposes only and expresses data, opinions or estimations regarding the date of issue of the report, prepared by BBVA or obtained from or based on sources we consider to be reliable, and have not been independently verified by BBVA. Therefore, BBVA offers no warranty, either express or implicit, regarding its accuracy, integrity or correctness.

Estimations this document may contain have been undertaken according to generally accepted methodologies and should be considered as forecasts or projections. Results obtained in the past, either positive or negative, are no guarantee of future performance.

This document and its contents are subject to changes without prior notice depending on variables such as the economic context or market fluctuations. BBVA is not responsible for updating these contents or for giving notice of such changes.

BBVA accepts no liability for any loss, direct or indirect, that may result from the use of this document or its contents.

This document and its contents do not constitute an offer, invitation or solicitation to purchase, divest or enter into any interest in financial assets or instruments. Neither shall this document nor its contents form the basis of any contract, commitment or decision of any kind.

In regard to investment in financial assets related to economic variables this document may cover, readers should be aware that under no circumstances should they base their investment decisions in the information contained in this document. Those persons or entities offering investment products to these potential investors are legally required to provide the information needed for them to take an appropriate investment decision.

The content of this document is protected by intellectual property laws. It is forbidden its reproduction, transformation, distribution, public communication, making available, extraction, reuse, forwarding or use of any nature by any means or process, except in cases where it is legally permitted or expressly authorized by BBVA.