

Monitoring world geopolitics through Big Data

Alvaro Ortiz and Tomasa Rodrigo

Big Data Spain 2017



Summary



01 Introduction: why and how we use Big Data

Geopolitical and social analysis

1 03 The geography and the digital transformation

Introduction: why and how we use Big Data



Traditional data could not answer some relevant questions





Political events and social reaction





The use of Big Data and Data science techniques allows us to quantify these trends



New framework in the digital era...



New availability of data



Combination of historical data with real time data



Better and faster infrastructure



Advanced data science techniques and algorithms



New answers to old questions



Higher computational abilities to face more data granularity

BBVA Research

...which needs the development of new competences to take advantage of it



Making the right questions



Developing the data management and programming capabilities to work with largescale datasets



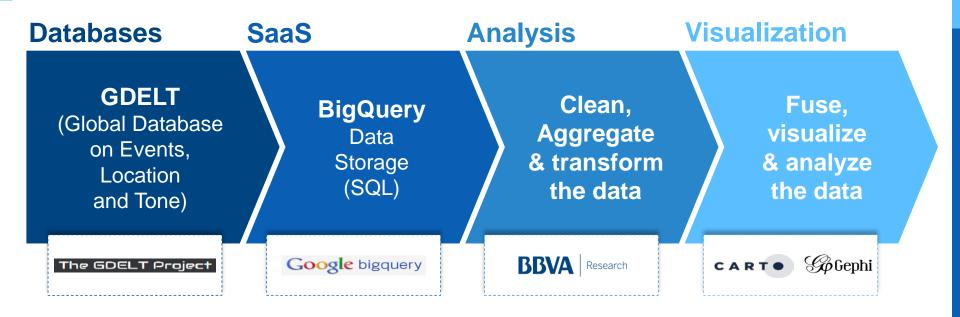
Deepening the statistical and econometric skills to analyze and deal with high-dimensional data



Interpreting the results: summarize, describe and analyze the information



Our working process



What is GDELT?

Global Database on Events Location and Tone

Open database of human society from every corner of the globe dating back to 1979 ...

... including over 300 events around the world and more than 30000 themes...

... georeferenced across the entire planet...

...and collecting emotions using some of the most sophisticated algorithms



GDELT database and sentiment analysis

Average tone =
$$\frac{\sum Positive\ words\ - \sum Negative\ words}{\sum Total\ words}$$



Global Content Analysis Measures (GCAM)

40 different sentiment dictionaries
to capture
more than 2300 emotions and dimensions
with a value score

BBVA Research

Our products


Political, Geopolitical Social Indexes (Political Indexes)




Geographical Analysis Housing Prices (sentiment on Housing Prices)



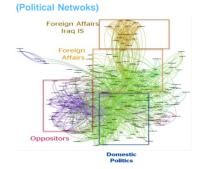
Color Maps NAFTA Topics (Nafta Project)



Financial Stability & Macroprudential (ECB & FED FS index by FED Board)




Politics & Financial Networks




Measuring Sentiments

(sentiment Analysis on Economy and Society)



Mix Hard data & Sentiment & VAR models

(CBSI and Turkey Sentiment Indexes)



Monetary & Stability tones by Central Banks



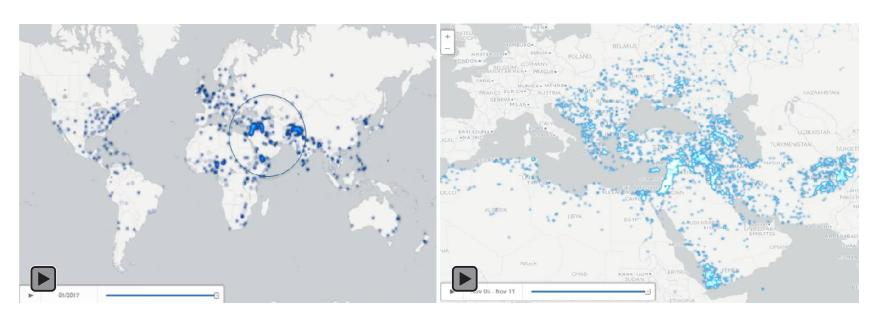
Geopolitical and social analysis



Tracking Geopolitics on real time

is useful to identify the main hot spots and potential spillovers

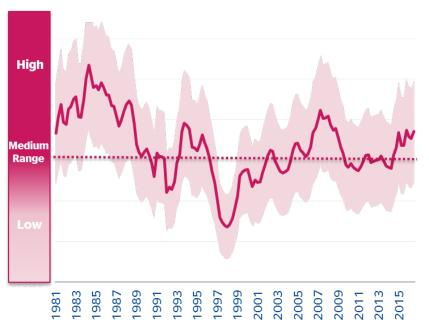
Conflict Intensity Map Nov 2017 (Number of conflicts/ Total events)



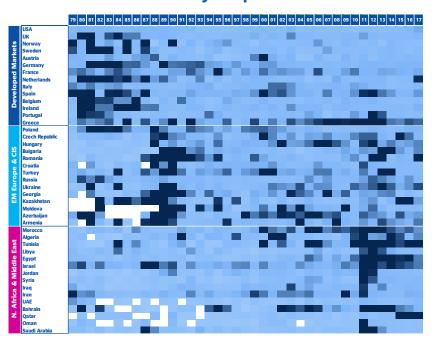


From an historical perspective...

BBVA Research World Conflict Intensity Index 1979-2017



World Protest Intensity Map 1979-2017

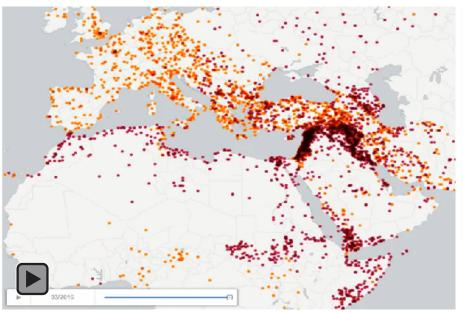


Source: www.gdelt.org & BBVA Research

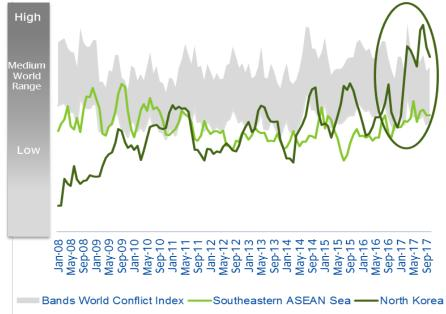


...to the current "hot" spots...

BBVA Research Refugees Flows Map in 2015-17 Number of media citations about refugees' inflows and outflows



BBVA Research Asia Conflict Intensity Index 2008-17





... in "high definition"

Social unrest events across the world: Cairo, Istanbul and Hong Kong cases

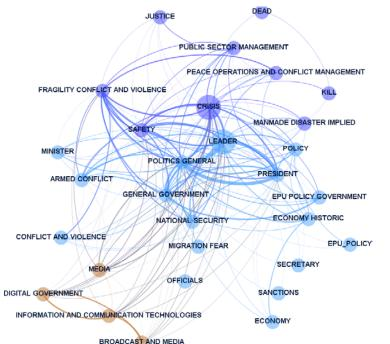
Protest events



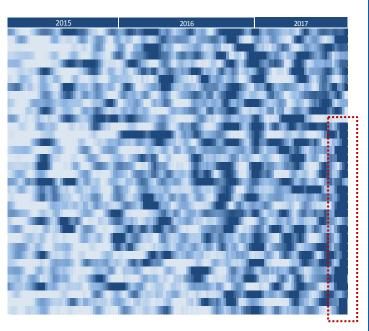


We can check hot spots like North Korean tensions in detail...

Topics network related with North Korea 2017 Topics colormap related with North Korea 2015- 17



Democracy Education Flection Leader Media msm Self identified human rights Broadcast and media Public sector management Governance Political party republican Anti corruption Peace operations and conflict management Criminal justice Social development Human rights Dictatorship Communist Soldiers Fragility conflict and violence Conflict and violence Political violence and war Nuclear and chemical war Manmade disaster implied Political violence and civil war Weapons of mass destruction Nuclear energy Weapons bomb Weapons cruise missile Weapons surface to air missile Weapons warhead Armedconflict Bombthreat

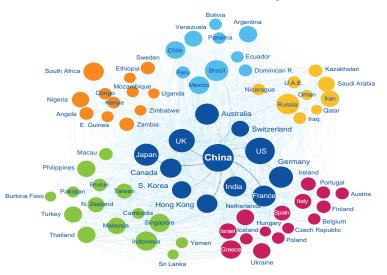


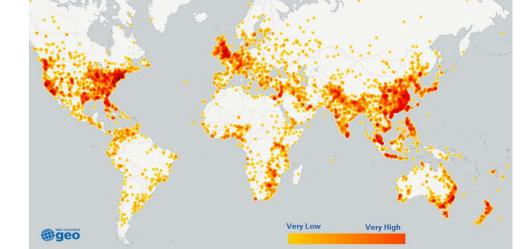
17



... the China's links with the rest of the world...

Chinese slowdown: the country network and the media perception





- Financial & Trade lines impaired (Main trade partners)
- Impact on commodity Exporters from Latam
- Conversation on Oil demand

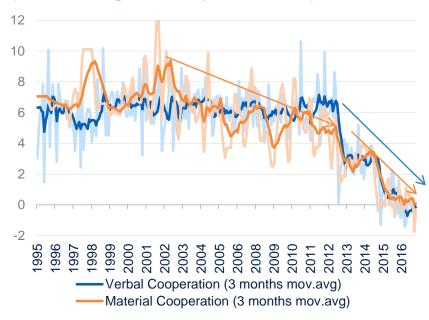
- Activity Impact in Europe
- Activity Impact in EM Asia
 Impact on commodity Exporters from Africa



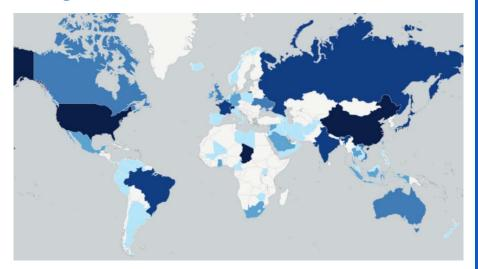
... the world trade evolution from an historical perspective...

BBVA Research World Trade Support Index

(Tone & Coverage verbal cooperation at WTO)



BBVA Research Trade Support Index Changes 2008-17





... and even the Spanish economic perception around the world

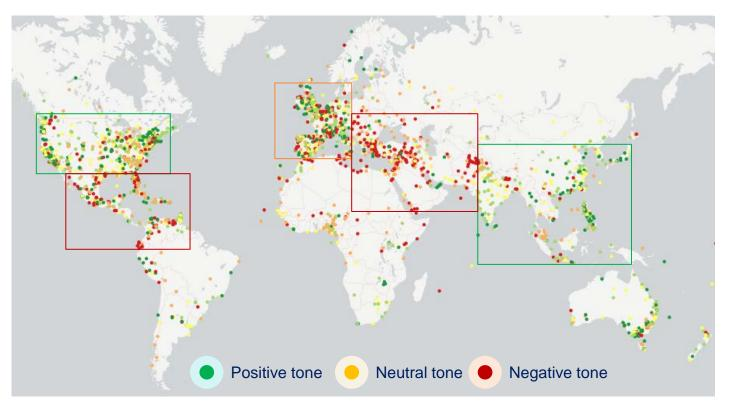
Spanish perception around the world according to the media



The geography and the digital transformation



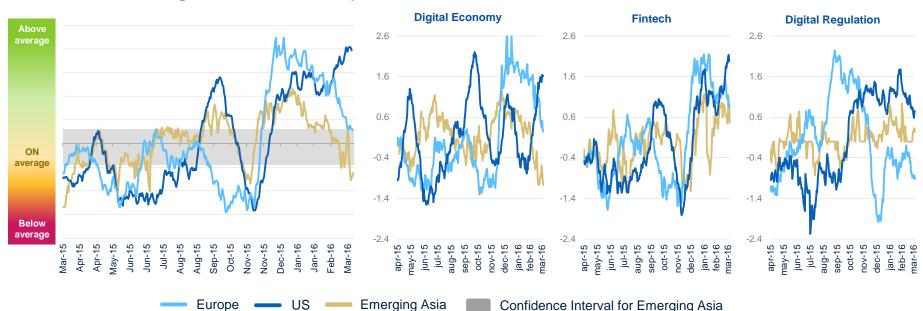
Media digital sentiment over the world in 2017 varies between regions...





...and over time. Our index allows us to understand the driving forces behind this evolution...

Media sentiment digital index and components

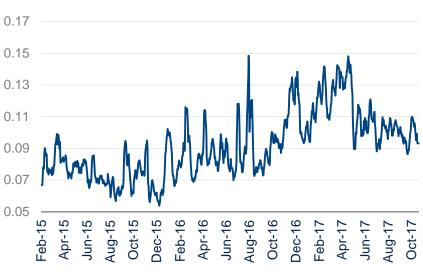


Source: www.gdelt.org & BBVA Research

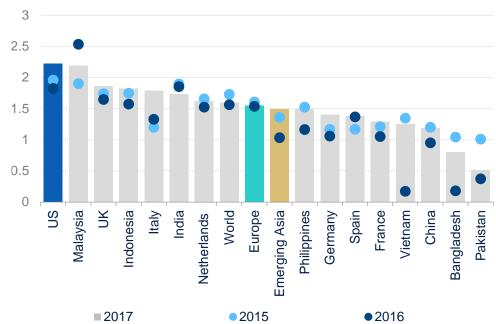


...focusing on particular cases such as the Big Data perception

Big Data world media coverage over time



Big Data media sentiment by countries

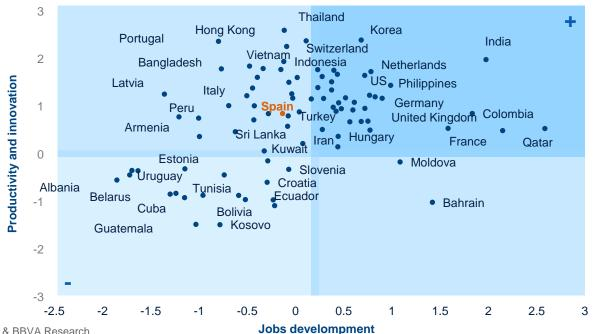


23



Digital evolution and its impact on employment and productivity

Importance of digital variables to explain job development and productivity according to the media





You can find us at:



www.bbvaresearch.com



Alvaro Ortiz Tomasa Rodrigo



@alvaroortiz1968@TomasaRodrigo





Monitoring world geopolitics through Big Data

Alvaro Ortiz and Tomasa Rodrigo

Big Data Spain 2017