

BBVA Research

Eurozone Economic Watch

April 2018



Eurozone: solid growth and broadly unchanged projections, with protectionist risks

- Confidence has weakened in 1Q18 since the extraordinary high mood in late 2017. Bad weather and supply-chain constraints could have weighed on recent figures. Protectionism fears are not likely to be much reflected yet in these figures. Some leading indicators from surveys, such as employment or backlogs of work, remain positive.
- Hard data softened again in February after the good performance in the second half of 2017, suggesting also some moderation in activity, but it is too early to detect a reversal in the trend, especially without significant changes in fundamentals in recent months. Both retail sales and industrial production slowed down, but the recovery in the labour markets and foreign trade continued.
- Reflecting this, our MICA-BBVA model estimates some moderation in GDP growth at around 0.5% QoQ in 1Q18 (from slightly upward revised 0.7% in 4Q17).
- Both domestic and global fundamentals remain strong although stabilizing: (i) fiscal and monetary policy will continue to be expansionary (the latter decreasing only gradually); (ii) global growth should continued to support foreign trade; and (iii) the narrowing labour market slack and still low inflation should continue to support consumption.
- We maintain our baseline scenario broadly unchanged, with a GDP growth forecast of 2.3% for 2018 (revised up by 0.1pp) while keeping a gradual slowdown to 1.8% for next year.
- Core inflation resumed the gradual upward trend in 1Q18, while the easing of the headline rate was driven by non-core components. Headline inflation is projected to hover around 1.5% YoY over next year and to increase gradually afterwards (1.5% in 2018 and 1.6% in 2019) driven by core (1.3% in 2018 and 1.6% in 2019).
- Risks to our baseline scenario are coming mostly from increasing protectionism and domestic politics.



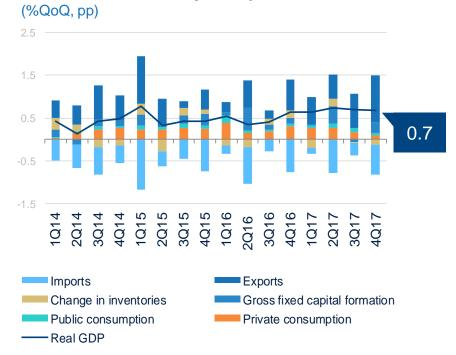


Economic developments

Growth is still strong and balanced but data shows early signs of moderation

A slight moderation from high growth levels seems to be taking place in 1Q18

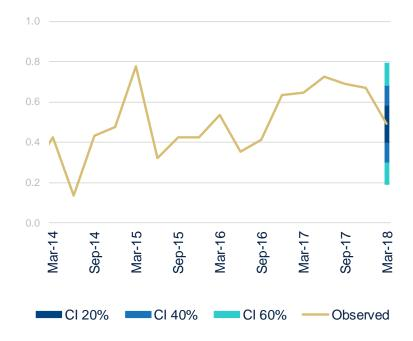
The quarterly GDP growth figure of 4Q17 was revised upwards by 0.1pp to 0.7% QoQ. In this context, our MICA-BBVA model points to a quarterly GDP growth of 0.5% QoQ in 1Q18, slightly lower than previously forecasted



GDP, contribution by components

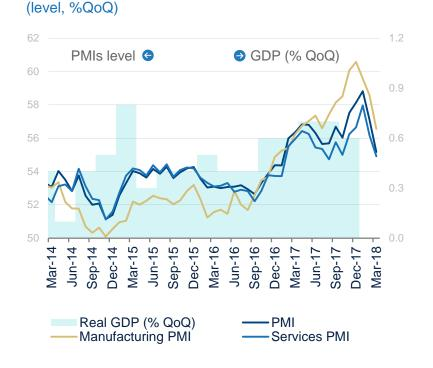
GDP and MICA forecasts

(%QoQ)

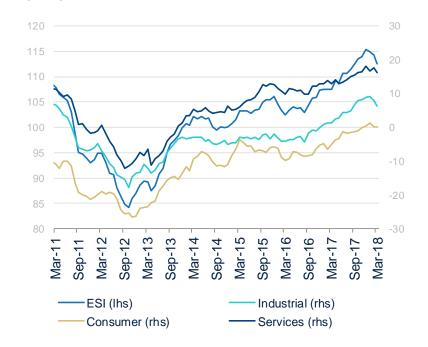


Optimism has weakened in 1Q18 since the extraordinary high mood in late 2017

Despite that sentiment indicators have extended the downward trend from high levels, the reduced optimism is still consistent with a robust growth pace in early 2018 and in coming quarters



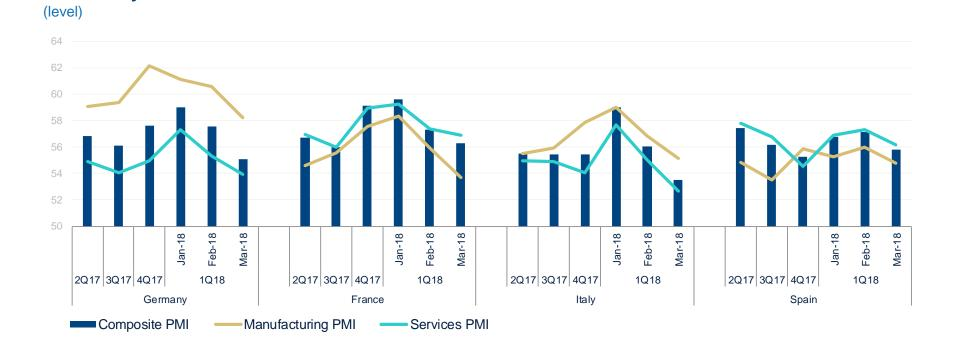
EC confidence survey (level)



PMI and GDP

In both manufacturing and services PMIs, high confidence continued to soften across major countries during March

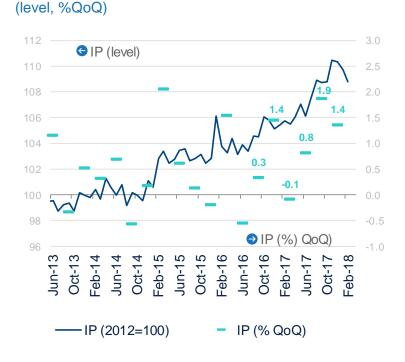
Bad weather and supply-chain constraints during a prolonged winter could have weighed on recent figures. Nonetheless, some components from surveys, such as employment, remain at high levels



PMI survey

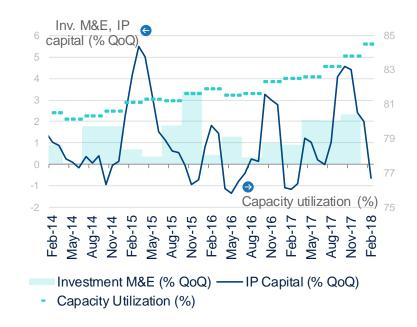
Industrial output growth moderates further in February

Production declined again in February (-0.8% MoM), but the weakness in early 2018 took place after a high dynamism in 2H17 (around 1.6% QoQ on average)



IP capital equipment, investment in M&E and capacity utilization

(%QoQ, %)

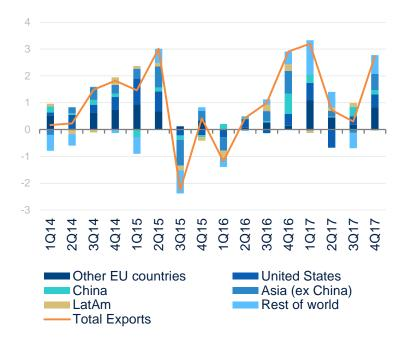


Industrial production

Exports are still growing but at a more moderate pace in 1Q18, while imports seem to be declining

200 Exports, imports & 1.2 trade balance (€ bn) e 1.0 0.9 0.8 0.4 Trade balance (% GDP) Ð 140 Aug-14 May-15 Aug-15 May-16 Aug-16 Nov-16 Feb-14 Feb-15 Nov-15 Feb-16 May-14 May-17 **Nov-13** Feb-17 Aug-17 Nov-1 Feb-1 Trade balance (€ bn) Imports (€ bn) Exports (€ bn) Trade balance (%GDP)

Exports by destination (%QoQ, pp)



Trade balance

(€ bn, %GDP)

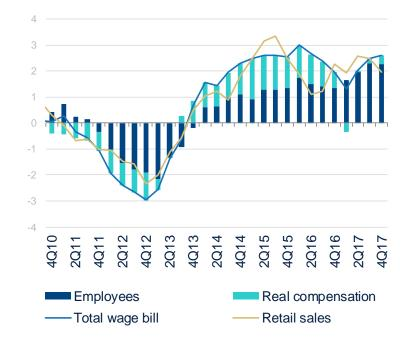
Retail sales softened at the start of the year despite strong consumer confidence

Consumer confidence gains has stabilized at high levels in 1Q18 despite increased market volatility and political uncertainty



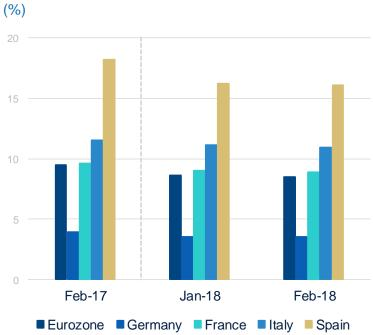
Retail sales and consumer confidence ((%QoQ, pts)





The labour market slack continued to narrow in 1Q18

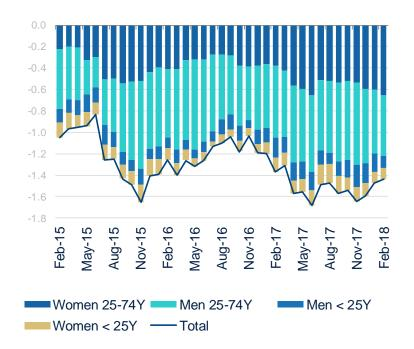
The unemployment rate declined to 8.5% in February, which is 1% lower than a year ago



Unemployment rate by country

The decline in unemployment is concentrated in the group of prime-aged men

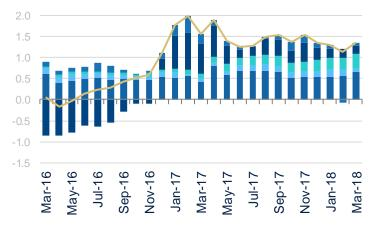
Annual unemployment change by gender & age (millions)



Headline inflation increased in March pushed by foods while core measure remained broadly stable

 HICP Inflation increased to 1.3% YoY (+0.2pp) driven mostly by unprocessed food

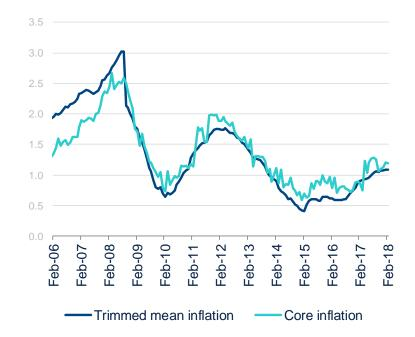
Inflation and contribution of components (%YoY, pp)





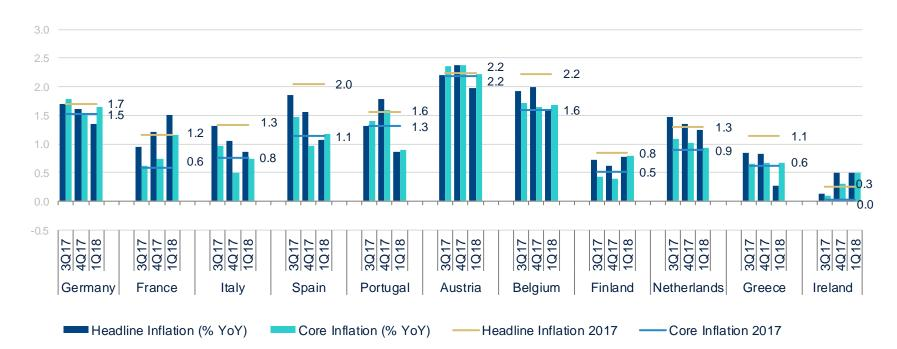
Core inflation picked-up a bit to 1.3% YoY, still showing a gradual recovery

Core and trimmed-mean inflation (%YoY)



Core inflation has increased in most countries in early 2018

Headline and core inflation (%YoY)









Updated forecasts

Solid growth but moderating in the forecast horizon

Growth drivers for the Eurozone

_

Resilient domestic factors

- Narrowing labour market slack
- Profit gains still on track
- Favourable lending conditions

Strong global demand

- Positive spillovers from higher US growth
- China's good performance

41

Some setbacks from market volatility

 Protectionist narratives and political stalemate could weigh on confidence

Still supportive economic policies

 Very gradual ECB's exit added to slightly expansionary fiscal policy



Inflation remains weak and increasing slowly

- Inflationary pressures remain contained, reinforced by the euro appreciation
- Wage growth still subdued

\sim

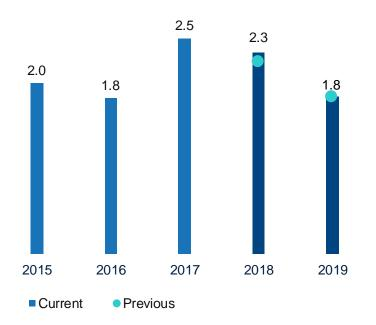
Global risks intensify

- Higher risk of possible escalation of protectionist measures
- Domestic risks, mostly from politics

Slightly more upbeat outlook in the short-term in the EZ, but a gradual slowdown ahead is still expected

- Minor upward revision in 2018 GDP growth (+0.1pp to 2.3%) to account for stronger exports
- A gradual slowdown is still expected over the forecast horizon with growth reaching a plateau

Eurozone GDP growth and forecast (%)



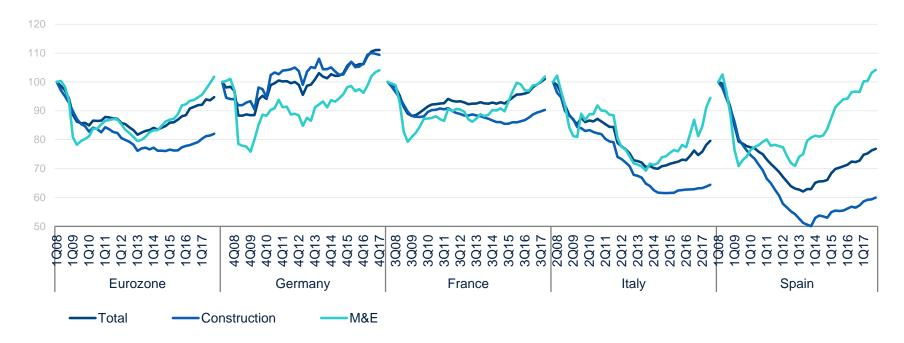
- Despite a slightly lower contribution from domestic demand, the investment recovery remains on track, adding to resilient consumption
- Still subdued inflationary pressures while core inflation resumed its gradual upward trend in 1Q18

2016	2017 (e)	2018 (f)	2019 (f)
1.8	2.5	2.3	1.8
1.9	1.7	1.6	1.6
1.8	1.2	1.3	1.1
4.5	3.2	3.5	3.0
2.3	1.9	1.9	1.8
3.4	5.4	5.1	4.0
4.8	4.5	4.6	4.2
-0.5	0.6	0.4	0.0
3.4	3.5	3.5	3.3
-1.5	-1.1	-0.8	-0.6
0.2	1.5	1.5	1.6
	1.8 1.9 1.8 4.5 2.3 3.4 4.8 -0.5 3.4 -1.5	1.8 2.5 1.9 1.7 1.8 1.2 4.5 3.2 2.3 1.9 3.4 5.4 4.8 4.5 -0.5 0.6 3.4 3.5 -1.5 -1.1	1.9 1.7 1.6 1.8 1.2 1.3 4.5 3.2 3.5 2.3 1.9 1.9 3.4 5.4 5.1 4.8 4.5 4.6 -0.5 0.6 0.4 3.4 3.5 3.5

Investment remains on track, slowly regaining pre-crisis levels

Investment by country

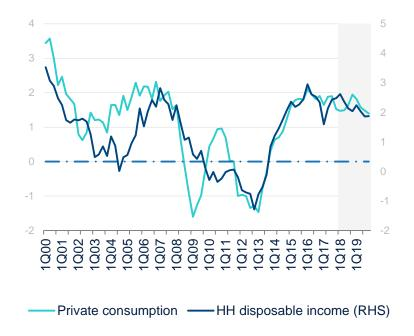
(1Q18=100)



Solid consumption in 2018-19 despite still moderate wage growth

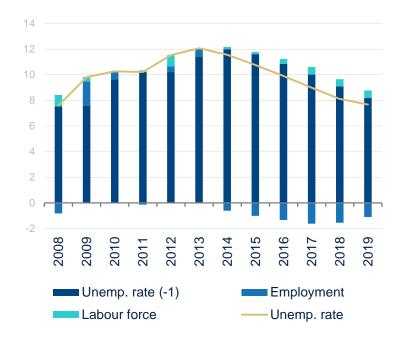
- Private consumption has shown strong growth and adds to buoyant confidence levels
- Real disposable income to slightly moderate on higher inflation expectations

Private consumption and real labour income (% YoY)

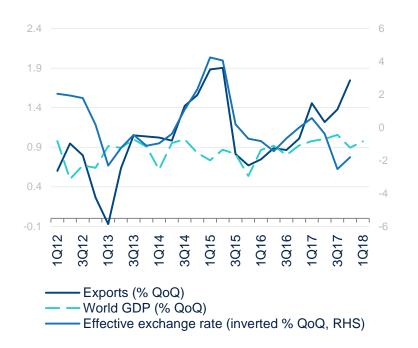


Unemployment rate expected to keep its downward trend

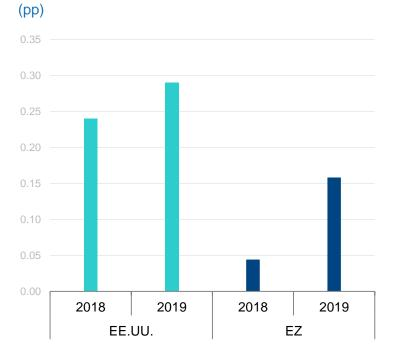
Unemployment rate and contribution (%, pp)



Upward revision of US growth forecasts could add further support to global demand, while the impact from the euro strength is still limited



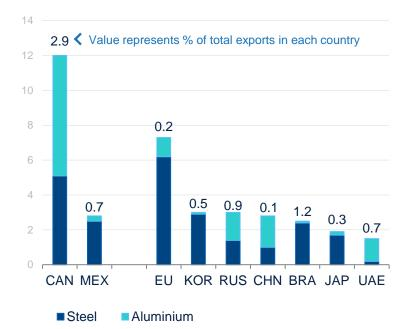
Exports, EURUSD and World GDP



Effect of higher US growth on Eurozone GDP growth

The risk of a protectionist escalation creates uncertainty about the global economic outlook

Exports, EURUSD and World GDP



- US tariffs on steel and aluminum have a small direct impact on activity:
 - They represent only a small share of total exports
 - Exemption for many countries until May
 - The greatest negative impact may come from indirect effects and possible reaction of the countries concerned
- The mutual tariff increase between the US and China (25%, 50bn USD in 2017):
 - Larger effect: 38% exports to China (3% of the total US exports) and 11% of exports to the US (2% of the total chinese exports)
 - They can only be the beginning of a major escalation
- EU faces a potential loss of USD2.6bn (0.1% of good exports) according to US Commerce Department estimation

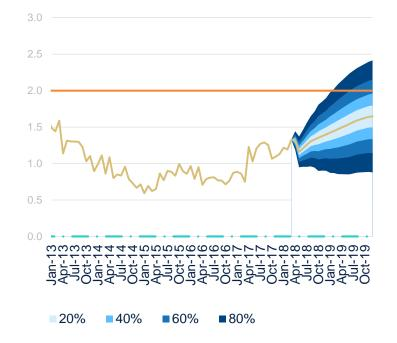
Headline inflation to hover around 1.5% over next year and to increase gradually afterwards driven by core components

- Core inflation resumed the gradual upward trend in 1Q18, as expected, while the easing of the headline rate was driven by non-core components
- HICP headline inflation and forecast (% YoY)



 Broadly unchanged inflation projections: more evident gradual increase in core inflation from 2019 onwards

HICP core inflation and forecast $(\% Y_0 Y)$



The ECB is making progress on the QE exit, but avoiding tensions



The QE will end in 2018

- Monthly purchases of assets (30bn EUR) up to September
- Purchases withdrawal between September and December

Interest





As we approach the end of QE, the **focus shifts to the rate hikes**: when and at what pace

But the **ECB will remain in debt markets**: reinvestment of maturities The challenge for the ECB is to manage the interest rate expectations (forward guidance)



and risk premium

Key issues in QE exit:

Exchange rate (Euro) Expectations on interest rate hikes

Germany: solid growth based on the strength of domestic demand

	2016	2017 (e)	2018 (f)	2019 (f)
Real GDP	1.9	2.5	2.4	1.8
Private consumption	1.9	2.1	1.7	1.6
Public consumption	3.7	1.6	1.7	1.6
Investment	2.9	3.9	3.8	3.1
Domestic demand (cont. pp)	2.2	2.3	2.1	1.9
Exports	2.4	5.3	6.5	4.1
Imports	3.8	5.6	6.6	4.8
Net exports (cont. pp)	-0.4	0.2	0.4	0.0
Current account (% GDP)	8.5	8.1	8.3	7.9
Budget balance (% GDP)	0.8	0.9	1.0	1.0
HICP (avg. %YoY)	0.4	1.7	1.7	1.8

- Recent data suggest that economic activity is still favoured by external demand
- GDP growth forecasts are kept unchanged, characterized by a gradual deceleration going forward
- Private consumption will moderate due to a tighter labour market, the gradual upturn of inflation and softer confidence
- The still positive global outlook will continue to support strong trade figures and investment
- Public expenditure expected to grow steadily given an unchanged fiscal policy stance
- Local risks coming mostly from a weakened government coalition that could weigh on the potential reform agenda

France: growth revised up thanks to the support of net exports

	2016	2017 (e)	2018 (f)	2019 (f)
Real GDP	1.1	2.0	2.0	1.6
Private consumption	2.1	1.3	1.6	1.5
Public consumption	1.2	1.6	1.4	1.2
Investment	2.7	3.8	3.7	2.7
Domestic demand (cont. pp)	1.9	2.3	2.0	1.6
Exports	1.9	3.3	4.9	3.5
Imports	4.2	4.1	4.3	3.2
Net exports (cont. pp)	-0.8	-0.4	0.0	0.0
Current account (% GDP)	-0.9	-1.2	-1.0	-0.9
Budget balance (% GDP)	-3.4	-2.8	-2.6	-2.6
HICP (avg. %YoY)	0.3	1.2	1.3	1.5

- Exports and investments surprised to the upside at the end of 2017
- We revised up GDP growth in 2018 to 2.0% (+0.1pp), while keeping a view of growth moderation in 2019
- Private consumption to benefit from reduced labour market slack, high confidence and low inflation
- Reforms will continue to spur investment and prolong the positive business cycle
- Nonetheless, imports' growth will partly offset the higher contributions of exports coming from the recovery in global trade
- The reform agenda and fiscal consolidation are on track but could be delayed by the risk of heightened social discontent

Italy: the growth gap with the Eurozone persists despite a better performance

2016	2017 (e)	2018 (f)	2019 (f)
1.0	1.6	1.5	1.3
1.4	1.4	1.1	1.0
0.6	0.1	0.3	0.4
3.3	3.9	4.2	2.2
1.3	1.4	1.4	1.1
2.6	6.0	5.0	3.3
3.8	5.7	5.2	3.1
-0.3	0.2	0.1	0.1
2.7	3.0	2.8	2.4
-2.5	-2.2	-1.9	-1.6
-0.1	1.3	1.3	1.6
	1.0 1.4 0.6 3.3 1.3 2.6 3.8 -0.3 2.7 -2.5	1.0 1.6 1.4 1.4 0.6 0.1 3.3 3.9 1.3 1.4 2.6 6.0 3.8 5.7 -0.3 0.2 2.7 3.0 -2.5 -2.2	1.0 1.6 1.5 1.4 1.4 1.1 0.6 0.1 0.3 3.3 3.9 4.2 1.3 1.4 1.4 2.6 6.0 5.0 3.8 5.7 5.2 -0.3 0.2 0.1 2.7 3.0 2.8 -2.5 -2.2 -1.9

- Broadly stable growth figures, despite coming somewhat below expectations in 4Q17
- We keep our GDP growth forecasts at 1.5% and 1.3% in 2018 and 2019, respectively
- Investment figures have surprised to the upside and will continue to underpin growth
- Private consumption should gradually moderate, mostly dragged down by higher inflation
- The recovery in global trade will support higher exports dynamism, consolidating a positive contribution from net external demand
- Policy uncertainty and risks of populism remain latent after the elections

Spain: upward revision in growth in spite of the economic policy uncertainty

2016	2017 (e) 2018 (f) 2019 (f)		
3.3	3.1	2.9	2.5
2.9	2.4	2.2	2.0
0.8	1.6	1.7	1.9
3.3	5.0	4.8	5.4
2.5	2.8	2.6	2.6
4.8	5.0	4.8	6.1
2.7	4.7	4.2	6.9
0.7	0.3	0.3	-0.1
1.9	1.7	1.5	1.1
-4.3	-3.1	-2.4	-1.7
-0.2	2.0	1.5	1.6
	3.3 2.9 0.8 3.3 2.5 4.8 2.7 0.7 1.9 -4.3	3.3 3.1 2.9 2.4 0.8 1.6 3.3 5.0 2.5 2.8 4.8 5.0 2.7 4.7 0.7 0.3 1.9 1.7 -4.3 -3.1	3.3 3.1 2.9 2.9 2.4 2.2 0.8 1.6 1.7 3.3 5.0 4.8 2.5 2.8 2.6 4.8 5.0 4.8 2.7 4.7 4.2 0.7 0.3 0.3 1.9 1.7 1.5 -4.3 -3.1 -2.4

- Recent economic data point towards a stronger GDP growth (+0.4pp to 2,9% in 2018 and +0.2pp to 2.5% in 2018)
- Consumption is slowing down gently, but exports and investment show clear signs of recovery
- Uncertainty in Catalonia remains high, but decreasing
- External fundamentals driven by global demand still support a relatively strong recovery
- Political uncertainty, fiscal adjustment and a non inclusive recovery are the main local risk



BBVA Research

Eurozone Economic Watch

April 2018



Disclaimer

This document has been prepared by BBVA Research Department, it is provided for information purposes only and expresses data, opinions or estimations regarding the date of issue of the report, prepared by BBVA or obtained from or based on sources we consider to be reliable, and have not been independently verified by BBVA. Therefore, BBVA offers no warranty, either express or implicit, regarding its accuracy, integrity or correctness.

Estimations this document may contain have been undertaken according to generally accepted methodologies and should be considered as forecasts or projections. Results obtained in the past, either positive or negative, are no guarantee of future performance.

This document and its contents are subject to changes without prior notice depending on variables such as the economic context or market fluctuations. BBVA is not responsible for updating these contents or for giving notice of such changes.

BBVA accepts no liability for any loss, direct or indirect, that may result from the use of this document or its contents.

This document and its contents do not constitute an offer, invitation or solicitation to purchase, divest or enter into any interest in financial assets or instruments. Neither shall this document nor its contents form the basis of any contract, commitment or decision of any kind.

In regard to investment in financial assets related to economic variables this document may cover, readers should be aware that under no circumstances should they base their investment decisions in the information contained in this document. Those persons or entities offering investment products to these potential investors are legally required to provide the information needed for them to take an appropriate investment decision.

The content of this document is protected by intellectual property laws. It is forbidden its reproduction, transformation, distribution, public communication, making available, extraction, reuse, forwarding or use of any nature by any means or process, except in cases where it is legally permitted or expressly authorized by BBVA.