

### **Economic Watch**

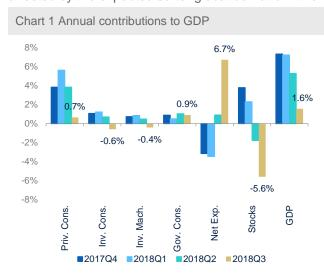
# Turkey: Sharper than expected adjustment in 3Q GDP

Ali Batuhan Barlas / Adem Ileri / Serkan Kocabas / Seda Guler Mert / Alvaro Ortiz

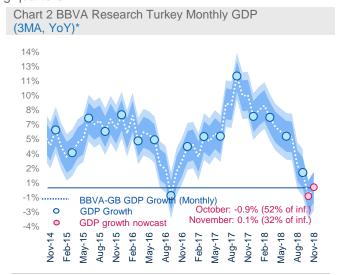
Turkish Economy grew by 1.6% in annual terms in 3Q18, failing to satisfy expectations (2.2% Consensus vs. 2.2% BBVA Research). Seasonally and calendar adjusted quarterly growth rate turned to be negative with -1.1%, which signals that the adjustment in the economy becomes faster and is likely to deepen further. Domestic demand gives the lowest contribution to growth since 2009, compensated by the sizable reversal of net exports. Our monthly GDP indicator (also in Bloomberg, GBTRGDPY Index) nowcasts a contraction of 0.9% in October and near 0% growth in November, possibly supported by temporary tax incentives (with 52% and 32% info, respectively). We maintain our GDP growth estimate at 3% for 2018, while risks are on the downside for our 2019 growth forecast of 1%.

### Growth solely backed by services in 3Q18

As widely expected, domestic demand includes a sharp adjustment with only 0.4pp contribution to growth and if stocks are also included, its contribution becomes sizably negative with 5.2pp. Private consumption grew only 1.1%, backed by non-durable goods and services; while Government consumption remains to be supportive with 7.5% growth. Investment expenditures contracted by 3.8%, mainly on machinery and equipment (-8.5%); though construction investment also shrank by 1.8%. All in all, the adjustment in domestic demand was compensated by a sharp reversal of external demand, due to a sizable contraction in imports and relatively stronger performance of exports, which led to a net exports contribution of 6.7pp. On the supply side, the growth was solely backed by the services with 1.8pp, in which trade, transportation, accommodation, restaurants (1.0pp) and public services on education, health and social work (0.9pp) mainly weighed. The deceleration in industry was noteworthy with 0.3% (down from 4.2% in 2Q), while construction sector contracted by 5.3%. Agricultural sector grew only limitedly at 1%, even when its share is the highest seasonally. As the overall production becomes negative except for the services, the sharp depletion of stocks makes it harder for exporters to continue with high performance, which will also be affected by the expected softer global demand in the coming quarters.



Source: BBVA Research Turkey



\*BBVA-Research Turkey monthly GDP is dynamic factor model (DFM) synthesizing high-frequency indicators to proxy monthly growth of GDP. Source: BBVA-Garanti Monthly GDP Model, Turkstat

### Downside risks for 2019 GDP growth are increasing

Given the worsening high frequency indicators, we estimate industrial production could shrink further in 4Q. Although recent tax incentives in certain sectors could bring some recovery in expenditures, it could be compensated from the continuation of depletion in stocks. We maintain our GDP growth estimate at 3% for 2018, but risks could be on the downside our 2019 growth forecast of 1%.

### **Creating Opportunities**



#### Chart 3 Sectorial Growth (YoY) 25% 20% 15% 10% 5% 0% -5% Dec-14 Mar-15 Sep-15 Sep-16 Jun-15 Mar-16 Jun-16 Mar-17 Jun-17 Sep-17 Dec-15 Dec-16

Source: BBVA Research Turkey, Turkstat

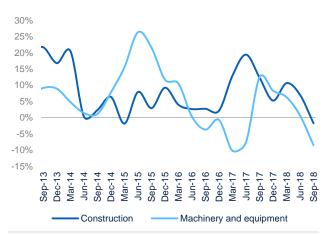
Agriculture

#### Chart 5 Gross Fixed Capital Formation (YoY)

Industry

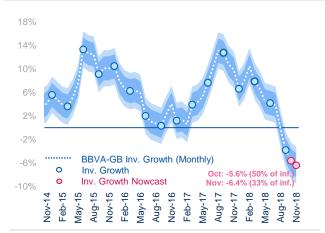
Construction

Services



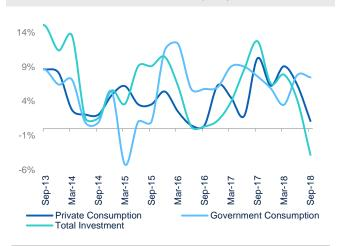
Source: BBVA-Research Turkey, Turkstat, CBT, AMA

#### Chart 7 Monthly Investment Nowcast (3MA)



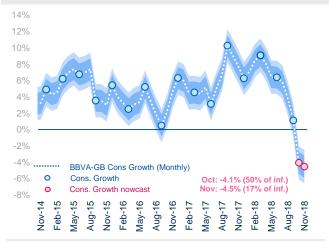
Source: BBVA Research Turkey Monthly GDP Model, Turkstat

Chart 4 Domestic Demand Growth (YoY)



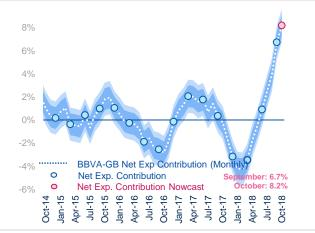
Source: BBVA-Research Turkey, Turkstat, TETC

#### Chart 6 Monthly Consumption Nowcast (3MA)



Source: BBVA Research Turkey Monthly GDP Model, Turkstat

#### Chart 8 Monthly Net Exports Nowcast (Annual cont.)



Source: BBVA Research Turkey Monthly GDP Model, Turkstat



#### **DISCLAIMER**

This document has been prepared by BBVA Research Department, it is provided for information purposes only and expresses data, opinions or estimations regarding the date of issue of the report, prepared by BBVA or obtained from or based on sources we consider to be reliable, and have not been independently verified by BBVA. Therefore, BBVA offers no warranty, either express or implicit, regarding its accuracy, integrity or correctness.

Estimations this document may contain have been undertaken according to generally accepted methodologies and should be considered as forecasts or projections. Results obtained in the past, either positive or negative, are no guarantee of future performance.

This document and its contents are subject to changes without prior notice depending on variables such as the economic context or market fluctuations. BBVA is not responsible for updating these contents or for giving notice of such changes.

BBVA accepts no liability for any loss, direct or indirect, that may result from the use of this document or its contents.

This document and its contents do not constitute an offer, invitation or solicitation to purchase, divest or enter into any interest in financial assets or instruments. Neither shall this document nor its contents form the basis of any contract, commitment or decision of any kind.

In regard to investment in financial assets related to economic variables this document may cover, readers should be aware that under no circumstances should they base their investment decisions in the information contained in this document. Those persons or entities offering investment products to these potential investors are legally required to provide the information needed for them to take an appropriate investment decision.

The content of this document is protected by intellectual property laws. It is forbidden its reproduction, transformation, distribution, public communication, making available, extraction, reuse, forwarding or use of any nature by any means or process, except in cases where it is legally permitted or expressly authorized by BBVA.



## **BBVA Research Turkey Unit**

Chief Economist for Turkey, China and Big Data Unit Álvaro Ortiz

alvaro.ortiz@bbva.com

Adem İleri ademil@bbva.com

Serkan Kocabas serkankoc@bbva.com Ali Batuhan Barlas albari@bbva.com

Yigit Engin yigite@bbva.com Deniz Ergun denizer@bbva.com

Pelin Ayranci Pelin.ayranci@bbva.com Seda Guler Mert sedagul@bbva.com

#### **BBVA Research**

Chief Economist BBVA Group Jorge Sicilia Serrano

Macroeconomic Analysis Rafael Doménech

r.domenech@bbva.com

Digital Economy Alejandro Neut robertoalejandro.neut@bbva.com

Global Macroeconomic Scenarios

Miguel Jiménez mjimenezg@bbva.com

Global Financial Markets Sonsoles Castillo s.castillo@bbva.com

Long-Term Global Modelling and Analysis Julián Cubero juan.cubero@bbva.com

Innovation and Processes Oscar de las Peñas oscar.delaspenas@bbva.com Financial Systems and Regulation Santiago Fernández de Lis sfernandezdelis@bbva.com

Digital Regulation and Trends Álvaro Martín alvaro.martin@bbva.com

Regulation Ana Rubio arubiog@bbva.com

Financial Systems Olga Cerqueira olga.gouveia@bbva.com Spain and Portugal Miguel Cardoso miguel.cardoso@bbva.com

United States Nathaniel Karp nathaniel.Karp@bbva.com

Mexico Carlos Serrano carlos.serranoh@bbva.com

Turkey, China and Big Data Álvaro Ortiz alvaro.ortiz@bbva.com

Turkey Álvaro Ortiz alvaro.ortiz@bbva.com

Asia Le Xia le.xia@bbva.com South America Juan Manuel Ruiz juan.ruiz@bbva.com

Argentina Gloria Sorensen gsorensen@bbva.com

Colombia Juana Téllez juana.tellez@bbva.com

Peru Francisco Grippa fgrippa@bbva.com

Venezuela Julio Pineda juliocesar.pineda@bbva.com