

**Economic Watch** 

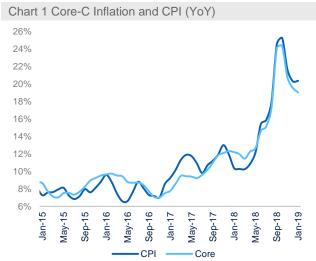
# Turkey: Inflation stays at 20.35% as expected

Adem Ileri / Serkan Kocabas / Seda Guler Mert / Alvaro Ortiz

Consumer prices rose by 1.06% in January parallel to expectations (1%, Consensus & BBVA Research), leading the annual inflation to stay at 20.35%. As expected, the sizable acceleration in food inflation was compensated by the utility price reductions and the easing in core prices on the back of the stabilization in currency and poor demand. Annual core C inflation retreated to 19.0% from 19.5% on the support from goods prices, while the services inflation jumped carrying risks from high inertia on backward indexation. Looking ahead, in contrast to the Central Bank's updated projections pointing more or less a steady level in 1H19, we still expect a transitory increase in the headline in 1Q19 at around 1pp and a further slight pick-up in April when the tax incentives are dropped. Higher-than-expected minimum wage rise, the potential price hike in cigarettes and seasonally higher food prices still play an important role, keeping the likelihood to have the headline above 20% till 2H19. We maintain our year-end inflation estimate at 16%.

### Inflation surged on the back of food and services prices

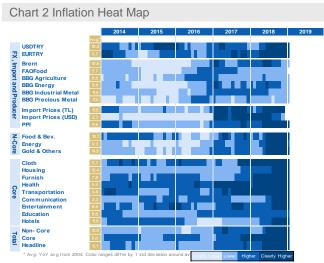
Monthly inflation mainly stemmed from sizably higher food inflation than its seasonal average and services prices, while energy and core prices were the downside factors. Due to bad weather conditions, food prices increased by 6.9% mom, leading the annual figure to rise to 31% from 25% in December. Besides, 2.1% mom pick-up in services prices probably caused by backward indexation on top of the high year-end inflation realization was the other main factor on inflation. However, especially led by clothing and furniture prices, core inflation still remained almost steady on monthly basis due to stabilization in currency, lower demand and diminishing exchange rate pass-thru. Despite the recent recovery in core inflation, the trend (permanent) factor, eliminating temporary effects still has an increasing pattern and hovers near 15% due to the deterioration in pricing behavior since 3Q16 (Chart 5). Energy inflation also helped the headline, with an annual figure down to 13.1% from 20.8%, thanks to the recent utility price reductions, lower oil prices and gains in the currency. Though, in contrast to our negative monthly expectation, domestic producer prices rose by 0.45% and stayed near 33% in annual terms, still reflecting the high cost-push factors. On the other hand, the revised weights in inflation basket show important changes among the sub-items (+1.1pp core C, +0.3pp food & beverages, -0.5pp energy and -0.9pp tobacco in Chart6) and could alter the magnitude from expected price changes. All in all, cost-push factors and high food inflation remain to be the main upside risks on inflation, while widening output gap and stabilized currency being the buffers.





## The Central Bank will remain tight in the short term

Despite the recent recovery in core prices on cyclical and irregular factors, its trend still shows an increasing track. We expect the headline inflation stay above 20% till 2H19 and end the year at 16% on favorable base effects, deeper negative output gap and stabilized currency. We still maintain our view that the Central Bank should wait for at least June, when the trend inflation gains some stabilization, to start a gradual easing cycle.



Source: BBVA Research Turkey & Turkstat

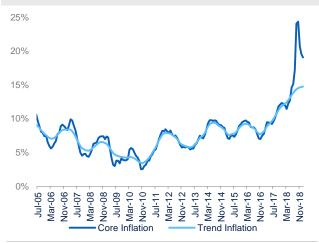


#### Chart 3 Inflation expectations, YoY



Source: BBVA Research Turkey Inflation Model & Turkstat

#### Chart 5 Core C Inflation vs. Trend



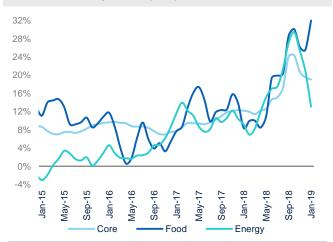
Source: BBVA Research Turkey UCSVO-MA Model, Turkstat

#### Chart 7 CPI in Subcomponents

	MoM	YoY
Total	1.1%	20.4%
Food & Non-alcoholic beverages	6.4%	31.0%
Beverage & Tobacco	0.6%	2.6%
Clothing & Textile	-8.0%	12.5%
Housing	-3.1%	17.2%
Household Equipment	0.7%	29.1%
Health	3.6%	18.0%
Transportation	0.2%	14.7%
Communication	0.7%	11.5%
Recr. & Culture	3.2%	23.1%
Education	0.1%	10.0%
Rest. & Hotels	1.1%	19.9%
Misc. Goods & Services	3.6%	29.6%

Source: BBVA Research Turkey & Turkstat

Chart 4 CPI Components (YoY)



Source: CBRT & Turkstat

#### Chart 6 Changes in Weights in the CPI Basket

Main Indices in CPI Basket	2019	Chg. From 2018 (pp)
Food & Non-alcoholic beverages	23.3%	0.3
Beverage & Tobacco	4.2%	-0.9
Clothing & Textile	7.2%	0.0
Housing	15.2%	0.3
Household Equipment	8.3%	0.7
Health	2.6%	-0.1
Transportation	16.8%	-0.7
Communication	3.7%	-0.2
Recreation & Culture	3.3%	-0.1
Education	2.4%	-0.3
Restaurants & Hotels	7.9%	0.6
Misc. Goods & Services	5.2%	0.4

Source: BBVA Research Turkey, Turkstat

#### Chart 8 Domestic PPI in Subcomponents

	MoM	YoY
Total	0.5%	32.9%
Mining & Quarrying	2.8%	22.5%
Manufacturing	0.5%	29.6%
Food Products	1.3%	26.2%
Textiles	1.3%	32.8%
Wearing Apparel	-1.8%	24.9%
Coke & Petroleum Products	-3.0%	28.6%
Chemicals	-0.3%	41.6%
Other Non-Metallic Mineral	1.9%	26.5%
Basic Metals	-2.3%	27.8%
Metal Products	-0.3%	31.5%
Electrical Equipment	3.6%	35.1%
Electricity, Gas, Steam	0.4%	92.8%

Source: BBVA Research Turkey & Turkstat



#### **DISCLAIMER**

This document has been prepared by BBVA Research Department, it is provided for information purposes only and expresses data, opinions or estimations regarding the date of issue of the report, prepared by BBVA or obtained from or based on sources we consider to be reliable, and have not been independently verified by BBVA. Therefore, BBVA offers no warranty, either express or implicit, regarding its accuracy, integrity or correctness.

Estimations this document may contain have been undertaken according to generally accepted methodologies and should be considered as forecasts or projections. Results obtained in the past, either positive or negative, are no guarantee of future performance.

This document and its contents are subject to changes without prior notice depending on variables such as the economic context or market fluctuations. BBVA is not responsible for updating these contents or for giving notice of such changes.

BBVA accepts no liability for any loss, direct or indirect, that may result from the use of this document or its contents.

This document and its contents do not constitute an offer, invitation or solicitation to purchase, divest or enter into any interest in financial assets or instruments. Neither shall this document nor its contents form the basis of any contract, commitment or decision of any kind.

In regard to investment in financial assets related to economic variables this document may cover, readers should be aware that under no circumstances should they base their investment decisions in the information contained in this document. Those persons or entities offering investment products to these potential investors are legally required to provide the information needed for them to take an appropriate investment decision.

The content of this document is protected by intellectual property laws. It is forbidden its reproduction, transformation, distribution, public communication, making available, extraction, reuse, forwarding or use of any nature by any means or process, except in cases where it is legally permitted or expressly authorized by BBVA.



## **BBVA Research Turkey Unit**

Chief Economist for Turkey, China and Big Data Unit Álvaro Ortiz

alvaro.ortiz@bbva.com

Adem İleri ademil@bbva.com

Serkan Kocabas serkankoc@bbva.com Ali Batuhan Barlas albari@bbva.com

Yigit Engin yigite@bbva.com

Deniz Ergun denizer@bbva.com

Pelin Ayranci Pelin.ayranci@bbva.com Seda Guler Mert sedagul@bbva.com

#### **BBVA Research**

Chief Economist BBVA Group Jorge Sicilia Serrano

Macroeconomic Analysis Rafael Doménech

r.domenech@bbva.com

Digital Economy Alejandro Neut robertoalejandro.neut@bbva.com

Global Macroeconomic Scenarios

Miguel Jiménez mjimenezg@bbva.com

Global Financial Markets Sonsoles Castillo s.castillo@bbva.com

Long-Term Global Modelling and Analysis Julián Cubero juan.cubero@bbva.com

Innovation and Processes Oscar de las Peñas oscar.delaspenas@bbva.com Financial Systems and Regulation Santiago Fernández de Lis sfernandezdelis@bbva.com

Digital Regulation and Trends Álvaro Martín alvaro.martin@bbva.com

Regulation Ana Rubio arubiog@bbva.com

Financial Systems Olga Cerqueira olga.gouveia@bbva.com Spain and Portugal Miguel Cardoso miguel.cardoso@bbva.com

> United States Nathaniel Karp nathaniel.Karp@bbva.com

Mexico Carlos Serrano carlos.serranoh@bbva.com

Turkey, China and Big Data Álvaro Ortiz alvaro.ortiz@bbva.com

Turkey Álvaro Ortiz alvaro.ortiz@bbva.com

Asia Le Xia le.xia@bbva.com South America Juan Manuel Ruiz juan.ruiz@bbva.com

Argentina Gloria Sorensen gsorensen@bbva.com

Colombia Juana Téllez juana.tellez@bbva.com

Peru Francisco Grippa fgrippa@bbva.com

Venezuela Julio Pineda juliocesar.pineda@bbva.com