

Activity

Spain: no signs of slowdown for the moment

Luis Díez / Camilo A. Ulloa 18 June 2019

GDP growth could be between 0.6% and 0.7% QoQ in 2Q19, which, if confirmed, would introduce an upwards bias to the BBVA Research growth forecast for 2019 (2.2% YoY). Despite the slowdown in investment, domestic demand continues to account for most of the increase in GDP, thanks to the acceleration in consumer spending. Meanwhile, exports may have regained some traction. In any case, job creation could be losing momentum as 2Q19 goes by, while core inflation is expected to remain below 1%, showing no demand or cost pressures.

GDP growth remains high, despite uncertainty

With about 50% of the information available for the second quarter of the year, the MICA-BBVA¹ model estimates that the quarterly GDP growth may stand between 0.6% and 0.7% QoQ (see Figure 1). If these estimates prove correct, the upward bias would be consolidated in the scenario forecast by BBVA Research for the year as a whole (2.2% YoY).² In any case, slowdown is still a possibility given that certain risks still stand. Externally, the main risks include depletion of growth in developed economies and the development of trade tensions. Domestically, there is still uncertainty surrounding economic policy and the end impact of some of the measures approved in recent months.

Domestic demand leads growth, boosted by consumption and residential investment

In the second quarter of the year, the signals drawn from expenditure and confidence indicators suggest that private consumption growth could accelerate slightly with regard to the growth seen in 1Q19 (see Figure 2). In contrast, budget execution data indicates that the growth in public consumption will be somewhat lower than during the last quarter.

With regard to investment, partial indicators show that investment in machinery and equipment could be close to stagnation, which implies, in any case, consolidating a healthy level of activity following the strong recovery seen in the first quarter of the year (see Figure 3). Moreover, residential investment could continue to grow, although its rate of progress is expected to be somewhat slower than recorded last quarter (see Chart 4).

Economic watch / 18 June 2019

1

¹ For more details on the MICA-BBVA model, see M. Camacho, M. and Domenech, R. (2010): "MICA-BBVA: A Factor Model of Economic and Financial Indicators for Short-Term GDP Forecasting" BBVA WP 10/21, available at: https://bit.ly/2OTgtl1 2 See "Spain Outlook 2Q19": https://bit.ly/31xo8PF



External demand has regained some traction, although uncertainty continues to loom

Following a disappointing performance last year, the available data suggests that exports of goods could return to positive ground (see Figure 5). Similarly, exports of services are expected to grow back following the fall in 1Q19. Most notably, these include growth in the tourism sector following almost complete stagnation in the first quarter. However, uncertainty remains high about this expected improvement, given the adverse global environment.

The recovery of the labour market could be losing momentum as 2Q19 goes by

BBVA Research estimates indicate that the number of Social Security affiliations grew by 31,000 people in May, seasonally and working days adjusted (SWDA), 10,000 less than in April. If this rate of job creation continues for the remainder of the quarter, the variation in the number of affiliations could be around 0.6% QoQ, SWDA, in 2Q19, somewhat less than at the end of the first quarter of the year (0.7% QoQ, SWDA). For its part, unemployment continued its downwards trend in May (by 10,000 people, SWDA, according to BBVA Research), which, if continued into June, could lead to a drop in 2Q19 similar to that seen in 1Q19 (-1.1% QoQ, SWDA) (see Figure 6).

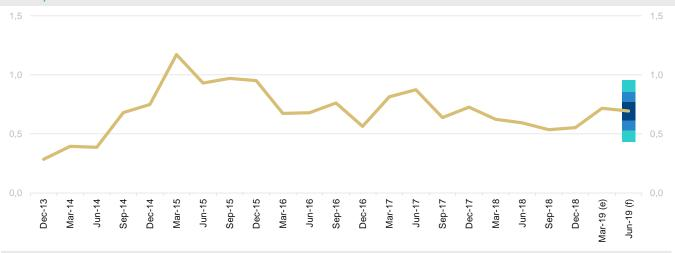
Inflation fell in May and will decrease again in June

Following the rise seen in the first months of the year (0.5 pp between January and April), headline inflation dropped by 0.7 pp to 0.8% YoY in May, which was due to the fall in the price of electricity and fuels (base effect generated following the upturn in energy prices last year). The slowdown in the core component, which excludes energy and unprocessed food, also contributed as it reversed the calendar effect of Easter on inflation in services. As a result, core inflation slowed down two tenths to 0.7% YoY. Thus, the increase in headline inflation in May was once again 0.3 pp lower than that recorded in the EMU countries as a whole. According to BBVA Research forecasts, the differential in the core component appears to have closed.

Moving forward, inflation is expected to fall again, due to a monthly reduction in the price of electricity and fuels, in addition to the absorption of the base effect following the upturn that took place a year ago. This would introduce a downward bias on BBVA Research's inflation forecast for the whole year (1.1% YoY). In this context, core inflation is estimated to remain close to 0.7% over the coming months.



Figure 1. SPAIN: OBSERVED GROWTH IN GDP AND FORECASTS FROM THE MICA-BBVA MODEL (% QOQ SWDA)



(e) Flash estimate. (f) Forecast.

Source: BBVA Research based on INE (Spanish National Institute of Statistics) data.

Figure 2. SPAIN: SELECTION OF INDICATORS LINKED TO HOUSEHOLD CONSUMPTION (% QOQ, SWDA, UNLESS OTHERWISE INDICATED)



(e) Flash estimate. (f) Forecast.

Source: BBVA Research based on data from official bodies

Figure 3. SPAIN: SELECTION OF INDICATORS LINKED TO INVESTMENT IN EQUIPMENT AND MACHINERY (% QOQ, SWDA, UNLESS OTHERWISE INDICATED)



(e) Flash estimate. (f) Forecast.

Source: BBVA Research based on data from official bodies

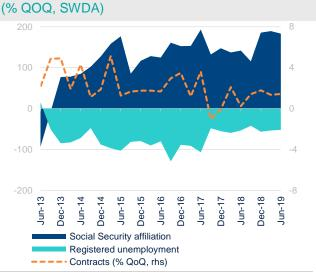


Figure 4. SPAIN: SELECTION OF INDICATORS LINKED TO INVESTMENT IN RESIDENTIAL CONSTRUCTION (% QOQ, SWDA, UNLESS OTHERWISE INDICATED)



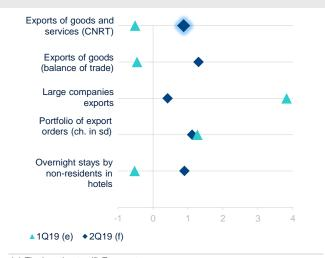
(e) Flash estimate. (f) Forecast. Source: BBVA Research based on data from official bodies

Figure 6. LABOUR MARKET FIGURES



Source: BBVA Research based on MTMySS data

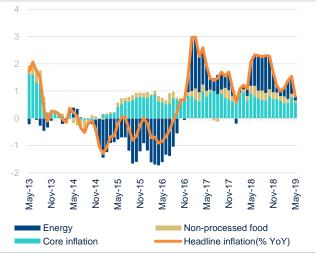
Figure 5. **SPAIN: SELECTION OF INDICATORS LINKED TO EXPORTS** (% QOQ, SWDA, UNLESS OTHERWISE INDICATED)



(e) Flash estimate. (f) Forecast.

Source: BBVA Research based on data from official bodies

Figure 7. **SPAIN: CONTRIBUTION TO YEAR-ON-YEAR CPI GROWTH** (PP)



Source: BBVA Research based on INE data.



Table 1. SPAIN: MACROECONOMIC FORECASTS (ANNUAL RATES OF CHANGE IN %, UNLESS OTHERWISE INDICATED)

(Annual average, %)	2016	2017	2018	2019 (f)	2020 (f)
Activity					
Real GDP	3.2	3.0	2.6	2.2	1.9
Private consumption	2.9	2.5	2.3	2.0	1.7
Public consumption	1.0	1.9	2.1	2.2	1.6
Gross Capital Formation	2.9	4.8	5.3	4.1	3.9
Equipment and Machinery	5.2	6.0	5.4	3.0	3.7
Construction	1.1	4.6	6.2	4.8	3.7
Housing	7.0	9.0	6.9	4.6	4.3
Domestic Demand (contribution to growth)	2.4	2.9	2.9	2.4	2.1
Exports	5.2	5.2	2.3	2.8	3.8
Imports	2.9	5.6	3.5	3.8	4.5
External demand (contribution to growth)	0.8	0.1	-0.3	-0.3	-0.2
Nominal GDP	3.5	4.2	3.6	3.8	3.5
(Billions of euro)	1118.7	1166.3	1208.2	1254.8	1299.1
Labour market					
Employment, based on Labour Force Survey	2.7	2.6	2.7	2.0	1.7
Unemployment rate (% of labour force)	19.6	17.2	15.3	13.9	12.8
Employment (full-time equivalent) based on Quarterly National Accounts	3.1	2.8	2.5	2.0	1.6
Apparent labour productivity	0.1	0.1	0.1	0.2	0.3
Prices and costs					
CPI (annual average)	-0.2	2.0	1.7	1.1	1.4
CPI (end of period)	1.6	1.1	1.7	1.2	1.5
GDP deflator	0.3	1.3	1.0	1.6	1.6
Pay per salaried employee	-0.5	0.3	0.8	2.1	2.3
Unit labour cost	-0.6	0.2	0.8	1.9	2.0
External sector					
Balance of payments on current account (% of GDP)	2.3	1.8	1.0	0.9	0.8
Public sector (*)					
Debt (% of GDP)	99.0	98.1	97.2	95.9	94.5
Balance Public Admin. (% GDP)	-4.3	-3.0	-2.6	-2.2	-1.9
Households					
Nominal disposable income	1.8	1.6	3.7	4.7	5.2
Savings rate (% of nominal income)	8.0	5.7	5.4	6.6	8.0

Annual change in %, unless expressly indicated.

Forecast (f).
Forecast closing date: 5 April 2019.

(*) Excluding financial assistance to Spanish banks Source: BBVA Research



DISCLAIMER

This document has been prepared by BBVA Research Department. It is provided for information purposes only and expresses data, opinions or estimations regarding the date of issue of the report, prepared by BBVA or obtained from or based on sources we consider to be reliable, and have not been independently verified by BBVA. Therefore, BBVA offers no warranty, either express or implicit, regarding its accuracy, integrity or correctness.

Any estimations this document may contain have been undertaken according to generally accepted methodologies and should be considered as forecasts or projections. Results obtained in the past, either positive or negative, are no guarantee of future performance.

This document and its contents are subject to changes without prior notice depending on variables such as the economic context or market fluctuations. BBVA is not responsible for updating these contents or for giving notice of such changes.

BBVA accepts no liability for any loss, direct or indirect, that may result from the use of this document or its contents.

This document and its contents do not constitute an offer, invitation or solicitation to purchase, divest or enter into any interest in financial assets or instruments. Neither shall this document nor its contents form the basis of any contract, commitment or decision of any kind.

With regard to investment in financial assets related to economic variables this document may cover, readers should be aware that under no circumstances should they base their investment decisions on the information contained in this document. Those persons or entities offering investment products to these potential investors are legally required to provide the information needed for them to take an appropriate investment decision.

The content of this document is protected by intellectual property laws. Reproduction, transformation, distribution, public communication, making available, extraction, reuse, forwarding or use of any nature by any means or process is prohibited, except in cases where it is legally permitted or expressly authorised by BBVA.







