

# **U.S. Elections Chartbook**

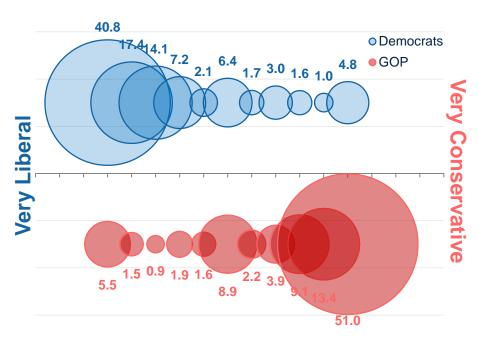
December 2019

- Seven candidates qualified for the Democratic debate on 12/19
- Party nomination starts with Iowa Caucus on February 3, 2020
- Super Tuesday on March 3; over 50% of delegates by end of March
- Democratic convention on July 13-16, 2020
- GOP convention on August 24-27, 2020
- Elections on November 3, 2020

### **Voter Perceptions of Partisanship**

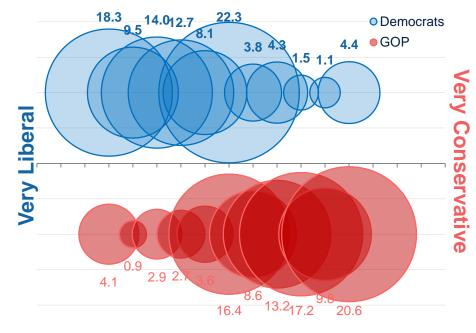
#### PARTISAN VOTERS VIEWS OF OPPOSING PARTY<sup>1</sup>

WEIGHT = SHARE OF SELF-IDENTIFIED VOTERS %



#### MODERATE VOTERS VIEWS OF PARTIES

WEIGHT = SHARE OF SELF-IDENTIFIED VOTERS %



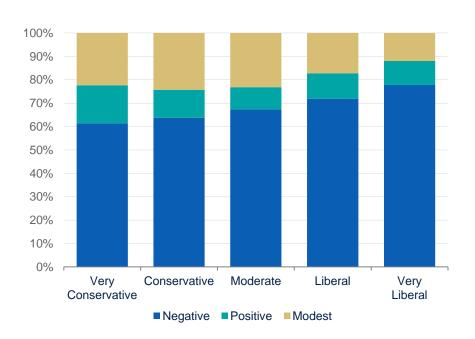
Source: BBVA Research & Pew Research Center

<sup>&</sup>lt;sup>1</sup> Voters who self-identify as either very liberal (conservative) of liberal (conservative)

## **Ideology and Attitudes About Russia and Social Media Bots**

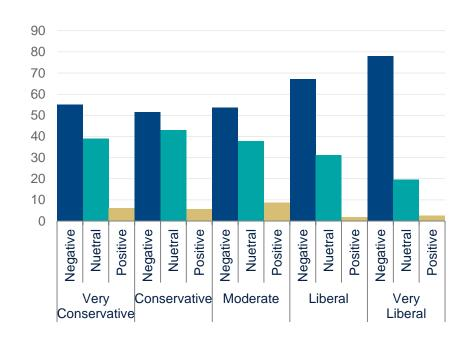
#### **BOTS & THEIR IMPACT ON VOTER PERCEPTIONS**

SHARE OF SUBPOPULATION. %



#### **ATTITUDES ABOUT RUSSIA**

SHARE OF SUBPOPULATION, %

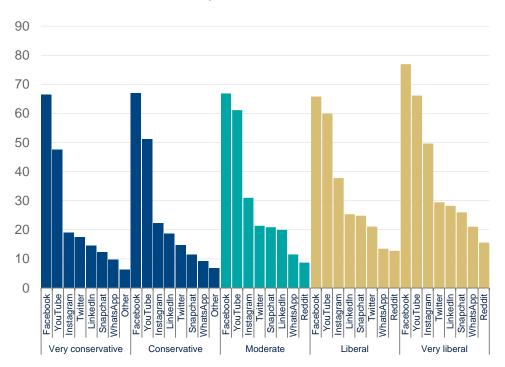


Source: BBVA Research & Pew Research Center

## **Voter Media Preferences and Ideology**

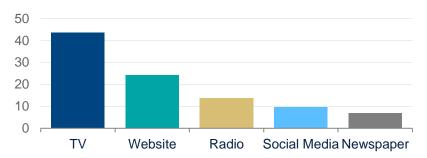
#### **VOTER SOCIAL MEDIA PREFERENCES**

SHARE OF SUBPOPULATION, %



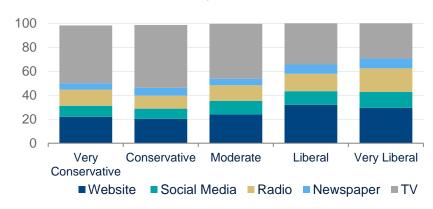
#### **VOTER NEWS PREFERENCES**

SHARE OF SUBPOPULATION, %



### **VOTER NEWS PREFERENCES BY IDEOLOGY**

SHARE OF SUBPOPULATION, %

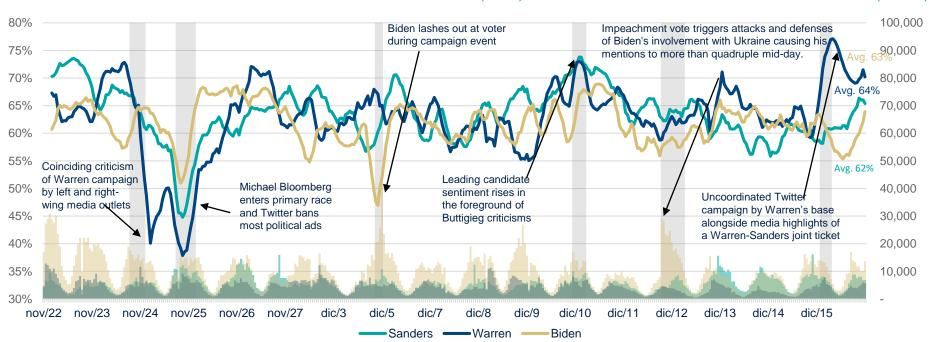


Source: BBVA Research & Pew Research Center

### **Social Media**

#### TWITTER SENTIMENT ANALYSIS

PERCENT OF POSITIVE TWEETS DIRECTED TOWARDS A CANDIDATE (LEFT) NUMBER OF HOURLY MENTIONS OF A CANDIDATE (RIGHT)

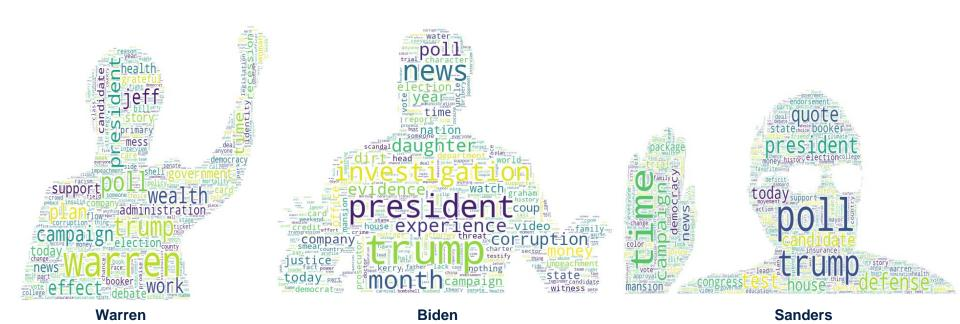


Source: BBVA Research and Twitter

### **Social Media**

#### LEADING CANDIDATE TWITTER WORD CLOUD

SIZE CORRESPONDS TO FREQUENCY OF USE IN TWEETS DIRECTED TOWARDS A CANDIDATE

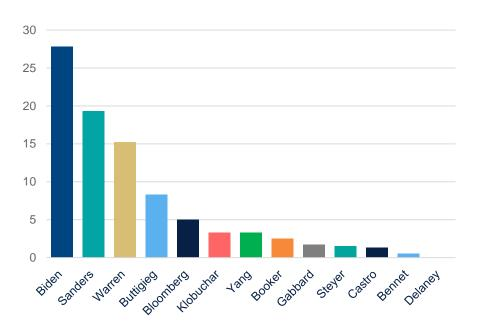


Source: BBVA Research and Twitter

## **Democratic Party Nomination**

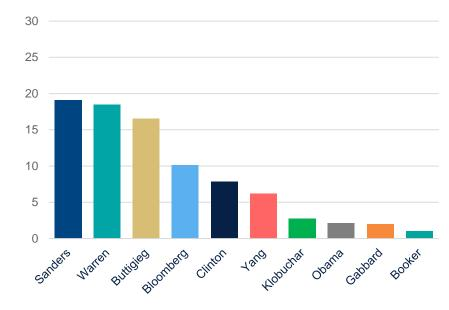
#### **DEMOCRATIC PARTY NOMINATION**

POLLS, %



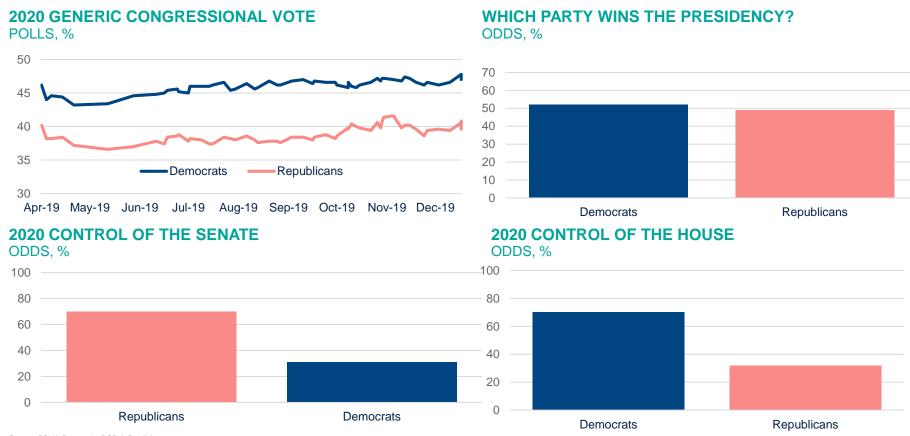
#### **DEMOCRATIC PARTY NOMINATION**

BETTING ODDS, %



Source: BBVA Research and RCP

### 2020 Election

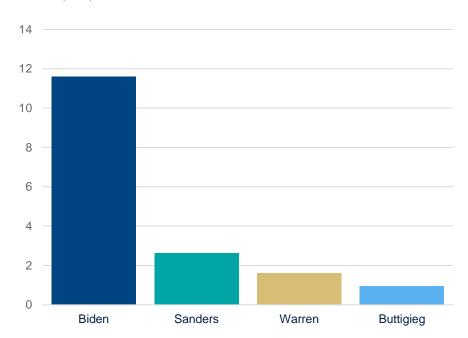


Source: BBVA Research, RCP & PredicIt

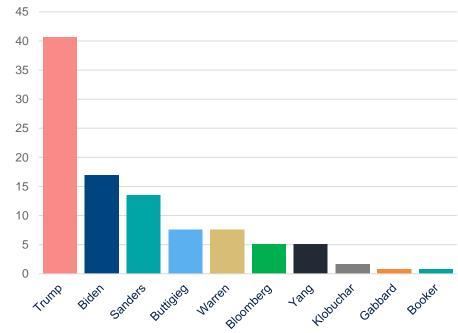
### **2020 Presidential Election**

#### 2020 ELECTION SPREAD, CANDIDATE VS. TRUMP

POLLS, PP, AVERAGE NOV 15 TO DEC 17



# WHO WILL WIN THE 2020 PRESIDENTIAL ELECTION ODDS, %

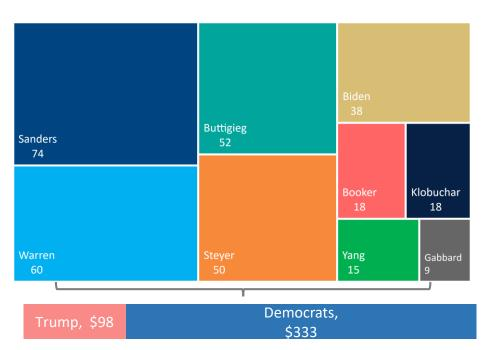


Source: BBVA Research & RCP, & PredictIt

# **Campaign Financing**

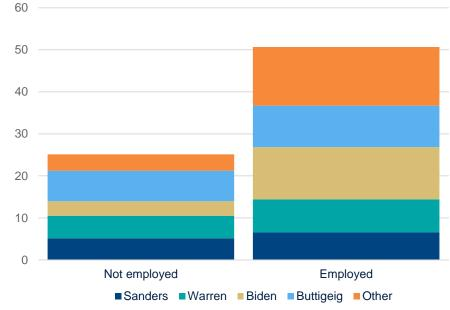
#### **TOTAL RECEIPTS 2019-2020**

US\$M, JAN 1 2019 - PRESENT



#### INDIVIDUAL CONTRIBUTIONS BY EMPLOYMENT STATUS

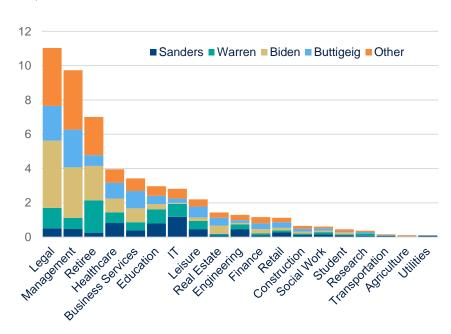
US\$M; JAN 1, 2019 - PRESENT



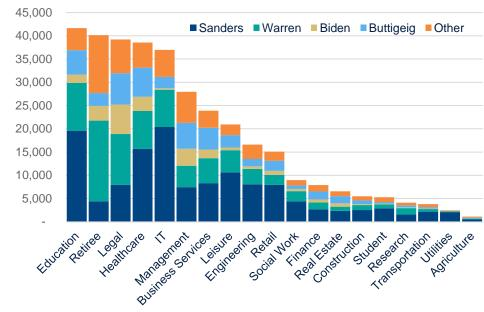
Source: Federal Elections Commission. Data retrieved in 12/11/2019 Receipts include: individual contributions, PACs, other committees, party committee and candidate financing

# **Campaign Financing: Democrats**

# INDIVIDUAL CONTRIBUTIONS BY OCCUPATION US\$M



# INDIVIDUAL CONTRIBUTIONS BY OCCUPATION NUMBER OF INDIVIDUALS



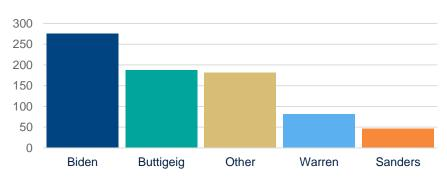
#### INDIVIDUAL CONTRIBUTIONS

US\$M, JAN 1 2019 - PRESENT



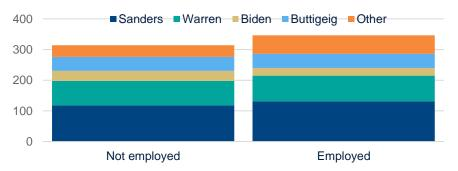
#### **AVERAGE INDIVIDUAL CONTRIBUTION**

US\$, JAN 1 2019 - PRESENT



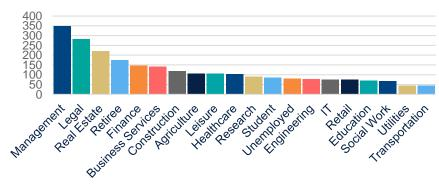
#### INDIVIDUAL CONTRIBUTIONS BY EMPLOYMENT STATUS

NUMBER OF INDIVIDUALS (THOUSANDS); JAN 1, 2019 - PRESENT



### AVERAGE INDIVIDUAL CONTRIBUTIONS BY OCCUPATION

US\$, JAN 1 2019 - PRESENT

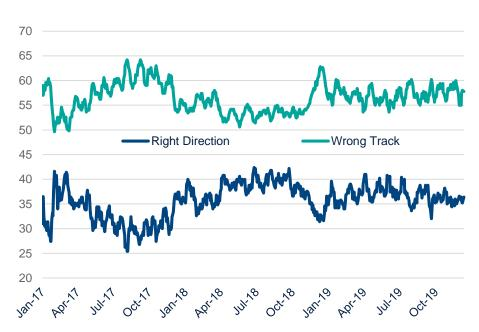


Source: Federal Elections Commission. Data retrieved in 12/11/2019 Individual contributions exclude PACs, other committees, party committee and candidate financing

# **Opinion Polls: The Country and the President**

#### **DIRECTION OF THE COUNTRY**

POLLS, %



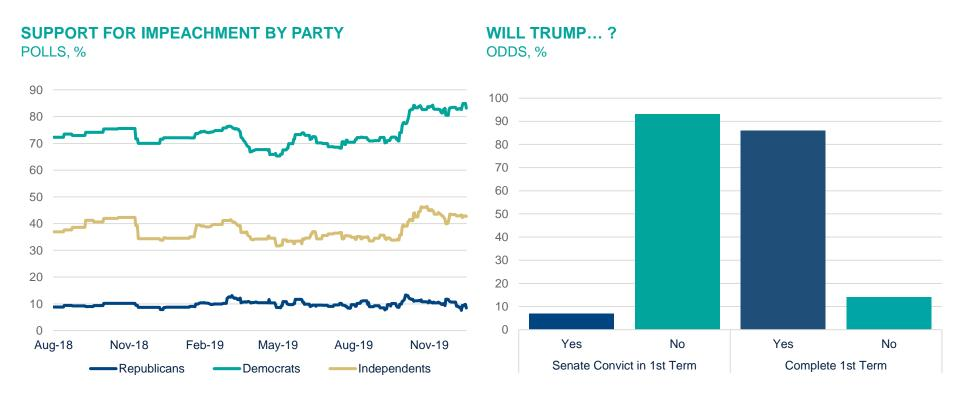
#### PRESIDENT'S JOB APPROVAL





Source: BBVA Research and RCP

# **Impeachment Process: Opinion Polls and Odds**



### **Disclaimer**

This document was prepared by Banco Bilbao Vizcaya Argentaria's (BBVA) BBVA Research U.S. on behalf of itself and its affiliated companies (each BBVA Group Company) for distribution in the United States and the rest of the world and is provided for information purposes only. Within the US, BBVA operates primarily through its subsidiary Compass Bank. The information, opinions, estimates and forecasts contained herein refer to the specific date and are subject to changes without notice due to market fluctuations. The information, opinions, estimates and forecasts contained in this document have been gathered or obtained from public sources, believed to be correct by the Company concerning their accuracy, completeness, and/or correctness. This document is not an offer to sell or a solicitation to acquire or dispose of an interest in securities.



# **U.S. Elections Chartbook**

December 2019