

Economic Watch

Turkey: CPI started the year at 12.15%

Adem Ileri / Seda Guler Mert / Alvaro Ortiz 03 February 2020

Consumer prices increased by 1.35% (1.0% Consensus vs. 1.5% BBVA Research) in January, leading the annual figure to rise to 12.15% up from 11.84% in December. Our divergence basically stemmed from food inflation, which remained seasonally high compared to the recent years but lower than what we have expected. Though, the headline accelerated as we forecasted, which was pushed mainly by the unfavorable base effects on energy prices. Also, core inflation continued to preserve the signals of the recent recovery in domestic demand, but still to a lower extent which was helped by the still negative output gap. Apart from this, more stabilized currency, current suppressive cost push factors and more favorable administrative prices continue to be the supporting factors for disinflation. Though, sticky services inflation, inertia on indexation, still unanchored inflation expectations and less competitive currency over the narrowing real interest gap remain to be the challenging factors. Looking ahead, in absence of shocks, headline inflation could hover near 12% in 1Q20 before experiencing levels 10.5-11% in 2Q20 and finally one digit levels in the second half of the year. We expect consumer inflation to be 8.5% at the end of 2020 under the assumptions of a neutral real exchange rate and a food inflation at historically seasonal averages.

Annual inflation pushed by the unfavorable base effects on energy prices

Food inflation which remained seasonally high (4.9% realization vs. 4.7% on average in the last 5 years) was the main reason on the divergence of both our estimates and the consensus. Though, as food inflation was exceptionally high (6.9%) in January last year, annual food inflation still declined on base effects to 8.7% from 10.8%. On the other hand, core prices continued to preserve the signals of the slow but ongoing recovery in domestic demand as annual core inflation slightly picked up to 9.9% despite the tax reduction in furniture prices (-0.4pp impact on Core C). Most importantly, recent wide-spread acceleration in core prices (Chart 3) and sticky services component (remains annually near 12%, Chart 5) could be the much more worrisome point. So, the main reason behind the acceleration in the annual headline inflation was the energy prices as the last year's price cuts on water and electricity provided a lower base for this year (Chart 4). On the positive side, first, cost push factors remain relatively weak as domestic producer prices increased by 1.8% mom, leading the annual figure to reach 8.8%. Second, the currency still stays resilient despite the narrowing real interest gap. Third, negative output gap still prevents jumps for inflationary motives. Lastly, favorable administrative prices in terms of tax cuts and no price hike in alcoholic beverages and tobacco in the first half of 2020 (with a 1.8pp higher weight in the 2020 basket) will be supportive. All in all, we still expect inflation to fluctuate near 12% in 1Q20 and 10.5-11% in 2Q20 depending on seasonal factors and the expected recovery in economic activity.

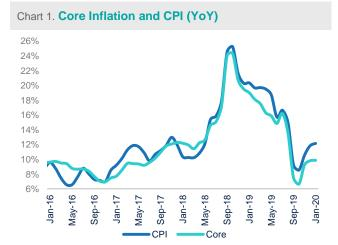
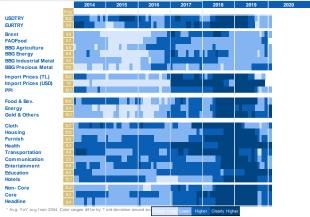


Chart 2. Inflation Heat Map



Source: BBVA Research Turkey, Turkstat

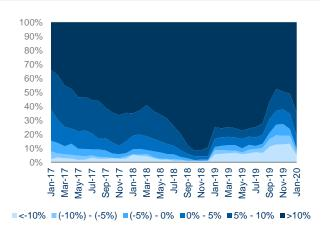
Source: BBVA Research Turkey & Turkstat

The expected pick-up in inflation in 1Q will require the CBRT to become prudent

Volatile market sentiment led by both local and external factors, stickiness on inertia and inflation expectations and rapid recovery in domestic demand prove to be the main challenges over pricing behavior. In absence of shocks, we still expect inflation to experience one-digit levels in the second half of the year, which should be accompanied by prudent monetary and fiscal policies.

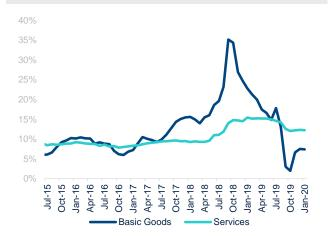


Chart 3. Inflation Diffusion Map, YoY



Source: BBVA Research Turkey, Turkstat,

Chart 5. Basic Goods and Services Prices, YoY

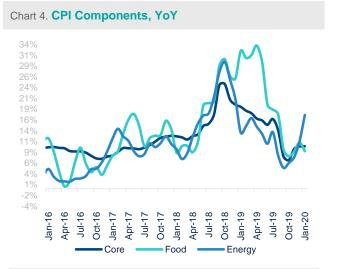


Source: BBVA Research Turkey UCSVO-MA Model, Turkstat

Chart 7. CPI in Subcomponents

	МоМ	YoY
Total	1.4%	12.2%
Food & Non-alcoholic beverages	4.7%	9.0%
Beverage & Tobacco	0.0%	42.2%
Clothing & Textile	-6.7%	6.0%
Housing	1.2%	14.8%
Household Equipment	-1.4%	7.5%
Health	4.0%	14.1%
Transportation	0.9%	13.0%
Communication	-0.2%	2.1%
Recreation & Culture	1.9%	5.7%
Education	0.6%	15.1%
Restaurants & Hotels	1.4%	13.5%
Misc. Goods & Services	4.9%	15.0%

Source: BBVA Research Turkey & Turkstat



Source: BBVA-Research Turkey, Turkstat,

Chart 6. Inflation Expectations, YoY



Source: BBVA Research Turkey, Turkstat

Chart 8. Domestic PPI in Subcomponents

	МоМ	ΥοΥ
Total	1.8%	8.8%
Mining & Quarrying	2.3%	12.8%
Manufacturing	1.8%	8.4%
Food Products	2.3%	15.1%
Textiles	1.7%	6.2%
Wearing Apparel	-0.7%	-0.7%
Coke & Petroleum Products	5.5%	18.9%
Chemicals	1.4%	2.7%
Other Non-Metallic Mineral	0.3%	7.3%
Basic Metals	2.6%	2.2%
Metal Products	3.7%	12.0%
Electrical Equipment	1.7%	8.2%
Electricity, Gas, Steam	1.0%	13.1%

Source: BBVA Research Turkey & Turkstat



DISCLAIMER

This document has been prepared by BBVA Research Department. It is provided for information purposes only and expresses data, opinions or estimations regarding the date of issue of the report, prepared by BBVA or obtained from or based on sources we consider to be reliable, and have not been independently verified by BBVA. Therefore, BBVA offers no warranty, either express or implicit, regarding its accuracy, integrity or correctness.

Any estimations this document may contain have been undertaken according to generally accepted methodologies and should be considered as forecasts or projections. Results obtained in the past, either positive or negative, are no guarantee of future performance.

This document and its contents are subject to changes without prior notice depending on variables such as the economic context or market fluctuations. BBVA is not responsible for updating these contents or for giving notice of such changes.

BBVA accepts no liability for any loss, direct or indirect, that may result from the use of this document or its contents.

This document and its contents do not constitute an offer, invitation or solicitation to purchase, divest or enter into any interest in financial assets or instruments. Neither shall this document nor its contents form the basis of any contract, commitment or decision of any kind.

With regard to investment in financial assets related to economic variables this document may cover, readers should be aware that under no circumstances should they base their investment decisions on the information contained in this document. Those persons or entities offering investment products to these potential investors are legally required to provide the information needed for them to take an appropriate investment decision.

The content of this document is protected by intellectual property laws. Reproduction, transformation, distribution, public communication, making available, extraction, reuse, forwarding or use of any nature by any means or process is prohibited, except in cases where it is legally permitted or expressly authorised by BBVA.

