

U.S. Elections Chartbook

December 2020

Creating Opportunities

Summary

- As we predicted, Biden won the 2020 presidential election.
- Gains among non-college educated white men edged Biden to victory in swing states despite a lower margin of victory among non-whites.
- Although this election saw the highest voter turnout since 1908, contrary to expectations, it did not result in a blue wave.
- Demand for conservative media and suspicion of fraud has dropped since election day. Nonetheless, around one-third of the electorate is doubtful of the validity of the results.
- Since the election, approval on the direction of the country has dwindled while that on the economy has rebounded.
- Although voters gave Democrats the presidency and the House, the latest polls & odds suggest the GOP will win Georgia runoff election resulting in a divided government.

Key Dates



DECEMBER 8

Last day to resolve election controversies in any state

DECEMBER 23

Electoral votes must be received by the President of the Senate

JANUARY 6

Congress counts electoral votes and declares President and Vice President

DECEMBER 14

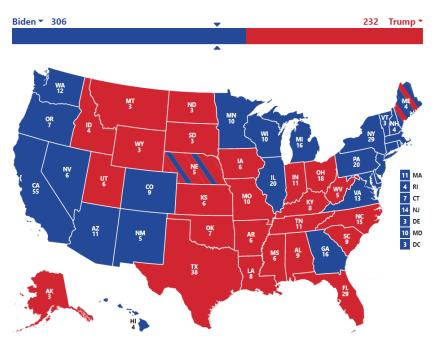
Electoral college representatives convene to cast their vote

JANUARY 5

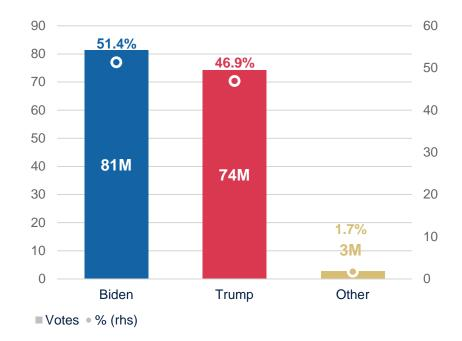
Georgia runoff Senate election **JANUARY 20** Inauguration Day

2020 Presidential election results

ELECTORAL COLLEGE RESULTS (NUMBER)

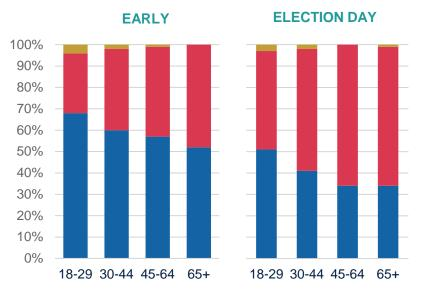


ELECTION RESULTS (MILLIONS OF VOTES AND %)



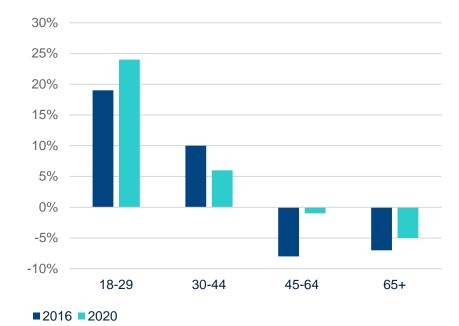
Exit polls by age

ELECTION RESULTS (EARLY VOTERS AND ELECTION DAY VOTERS, %)



■Biden ■Trump ■Other

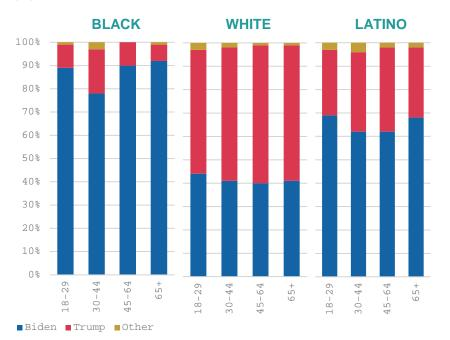
ELECTION RESULTS 2020 VS. 2016 (DEM-REP MARGIN BY AGE, %)



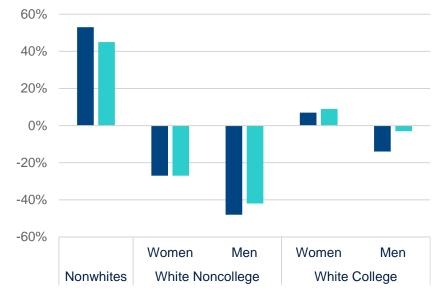
Source: BBVA Research and CNN.

Exit polls by race

ELECTION RESULTS 2020 BY AGE GROUP (%)

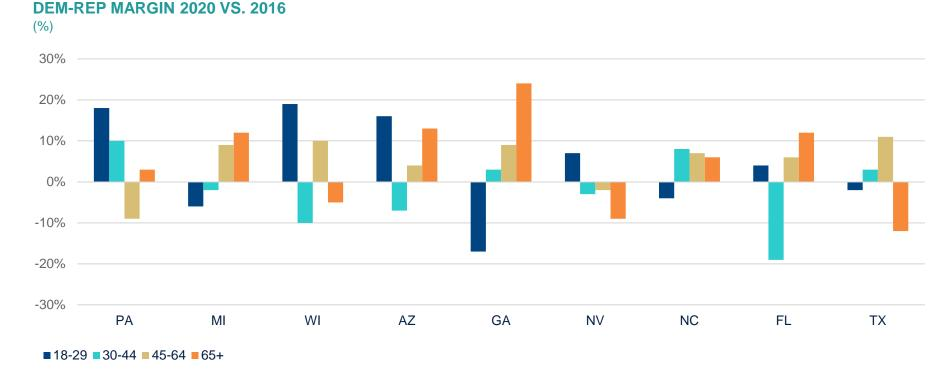


ELECTION RESULTS 2020 VS. 2016 (DEM-REP MARGIN BY EDUCATION & RACE, %)



2016 2020

Exit polls in selected states by age



Source: BBVA Research and The Economist/YouGov.

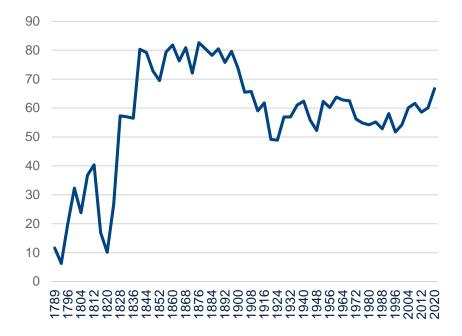
Exit polls in selected states by race



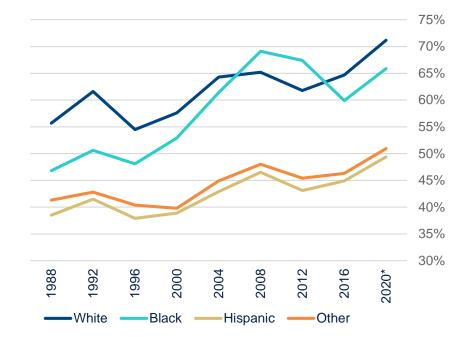
Source: BBVA Research and The Economist/YouGov.

National voter turnout during presidential elections

VOTER TURNOUT (% OF VOTING-ELIGIBLE POPULATION)



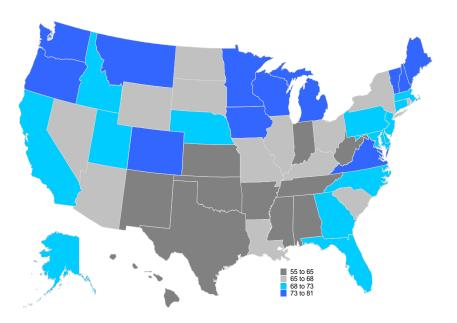
VOTER TURNOUT BY DEMOGRAPHICS (% OF VOTING-ELIGIBLE POPULATION)



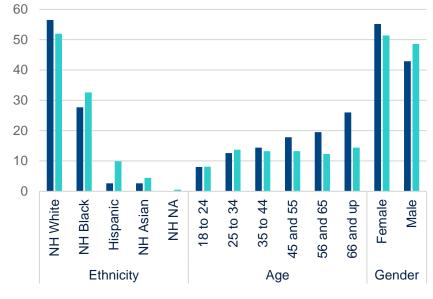
* Estimate/preliminary.

State voters

VOTER TURNOUT (% OF VOTING-ELIGIBLE POPULATION)



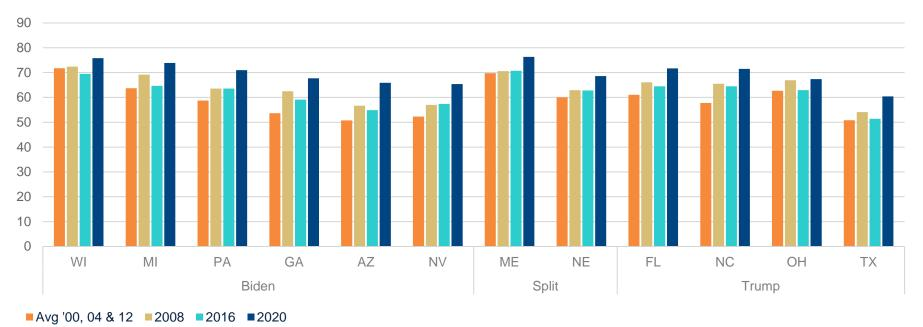
GEORGIA VOTER DEMOGRAPHICS (% OF VOTERS AND POPULATION)



■ 2020 Voters ■ 2019 Population

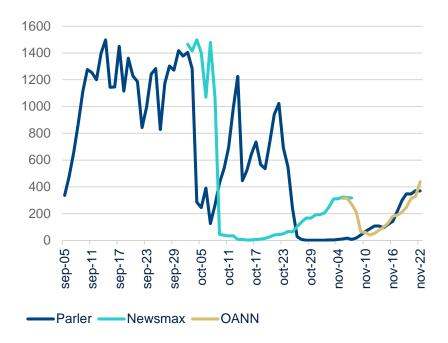
Voter turnout in selected states

VOTER TURNOUT (% OF VOTING-ELIGIBLE POPULATION)

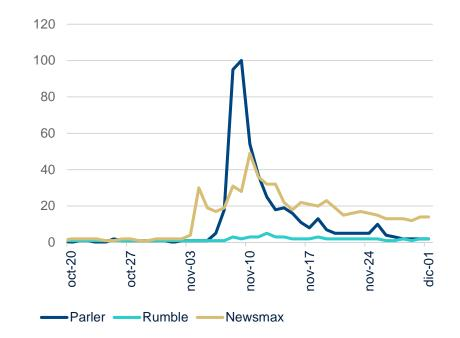


Conservative, libertarian and far-right media

APP STORE RANKING APPS (NUMBER)

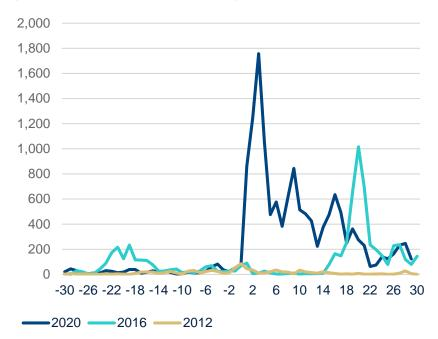


SEARCH FREQUENCY OF MEDIA (THOUSANDS)

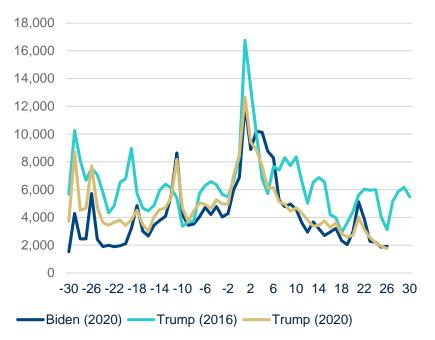


U.S. TV News

MENTIONS RELATED TO ELECTION FRAUD (COUNT BY DAYS TO ELECTION=0)



MENTIONS OF THE PRESIDENTIAL CANDIDATES (COUNT BY DAYS TO ELECTION=0)

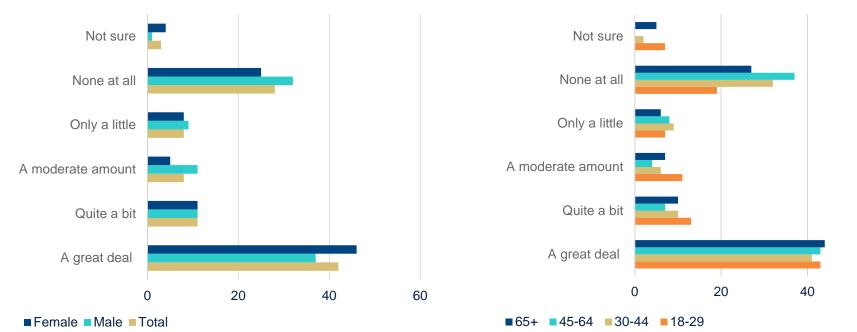


Source: BBVA Research and the GDELT Project.

60

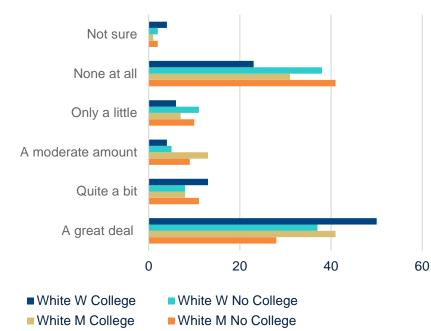
Confidence in election process

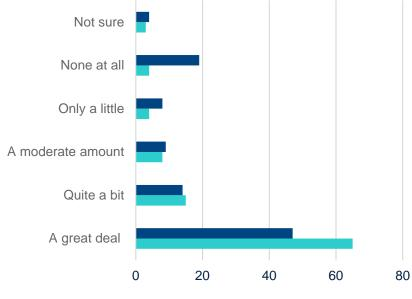
HOW MUCH CONFIDENCE DO YOU HAVE THAT THE 2020 PRESIDENTIAL ELECTION WAS HELD FAIRLY? (%)



Confidence in election process

HOW MUCH CONFIDENCE DO YOU HAVE THAT THE 2020 PRESIDENTIAL ELECTION WAS HELD FAIRLY? (%)

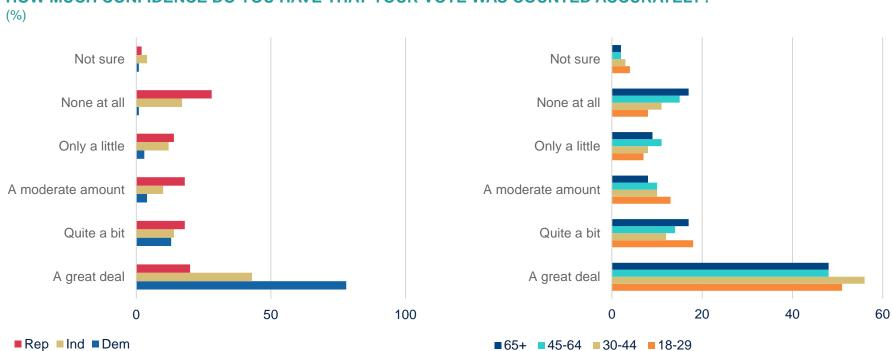




Hispanic

Source: BBVA Research and The Economist/YouGov.

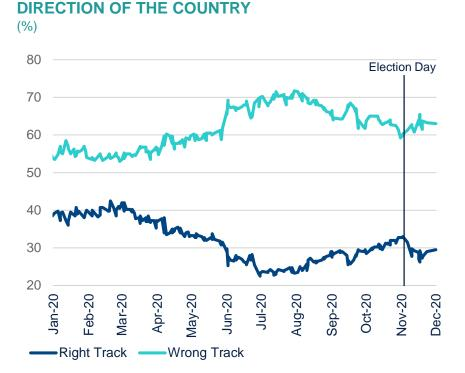
Confidence in election process



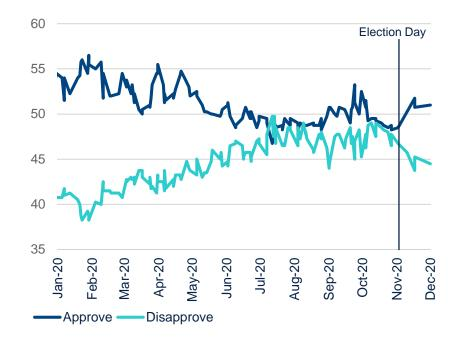
HOW MUCH CONFIDENCE DO YOU HAVE THAT YOUR VOTE WAS COUNTED ACCURATELY?

Source: BBVA Research and The Economist/YouGov.

Approval of the country and the economy



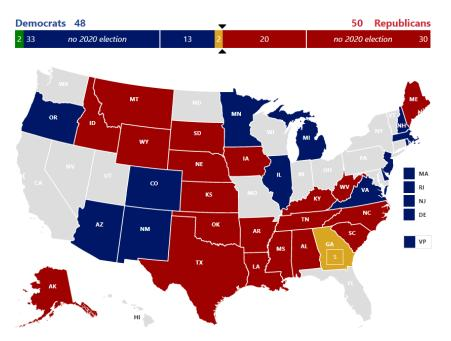
APPROVAL OF THE ECONOMY (%)



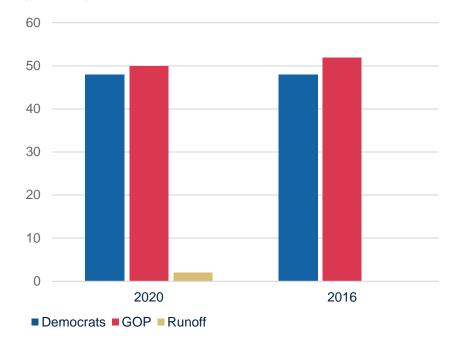
Source: BBVA Research and RealClearPolitics.

Senate election results

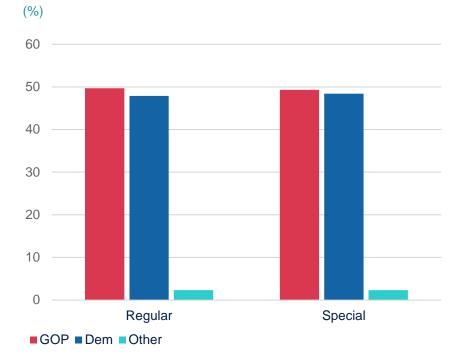
SENATE ELECTION RESULTS (NUMBER)



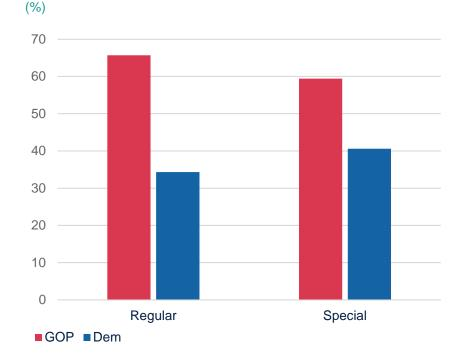
SENATE SEATS (NUMBER)



Georgia Senate election results and runoff odds



GEORGIA SENATE RUNOFF ELECTION ODDS

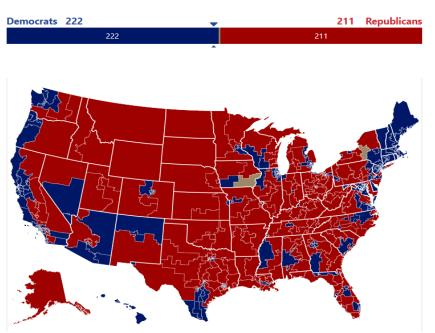


Source: BBVA Research, AP and 270 to Win, last update 12/7/20.

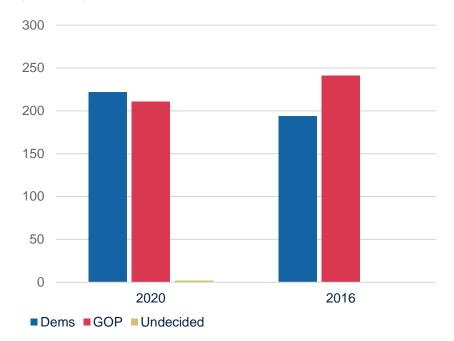
GEORGIA SENATE ELECTION RESULTS

House election results

HOUSE ELECTION RESULTS (NUMBER)



HOUSE SEATS (NUMBER)





U.S. Elections Chartbook

December 2020

Creating Opportunities