

US Labor Market Watch

Strong job growth over the past two months...

Javier Amador / David Cervantes February 9, 2024

... but (lower) job openings and quits point to slower wage growth ahead

- Job creation is off to a strong start in 2024 after surging 353K in January. Although employment growth surged, creation at the start of the year was still well below (-27%) last January's print. Following the significant upward revision (to 333K) of December's print, it has now grown strongly for the past two months and is well above expectations.
- Yet, job creation eased markedly during 2023. Employment grew 2.0% YoY in 2023 (+3 million new jobs), well below 2022's growth: (-)33% less jobs created (Figure 1). Despite recent strength, signs still point to a gradual slowdown/normalization of the labor market.
- The unemployment rate (UR) remained unchanged at 3.7%. Despite the strong employment growth over Dec-Jan, the decline in the labor force (Figure 2) is behind the UR. In January, the labor participation rate stood at 62.5%, which implies that it remained mostly unchanged throughout 2023. It has edged down 0.1pp over the last twelve months.
- Despite the strength seen over the last two months, there are signs that the labor market is coming into a better balance. Despite low unemployment levels and still strong job creation, hiring survey trends do not suggest the labor market is set to accelerate ahead. In fact, the downward trend in the NIFB survey's employment and job openings continues. Lower job openings and quits point to slower wage growth ahead. This is reinforced by higher productivity, which is likely to contribute to keeping wage growth in check.
- Looking ahead, we continue to expect the labor market to come into a better balance as demand continues to adjust gradually. We expect that more moderate economic growth will translate into somewhat higher, and unemployment levels.



Job demand continued to show strength in 2023, and is off to a strong start in 2024...

Figure 1. **NONFARM PAYROLL EMPLOYMENT** (CUM. MoM, THOUS, SA)



Source: BBVA Research based on data by Haver Analytics.

... after surging by 353K in Jan. After revisions, the gain in Dec was almost as strong

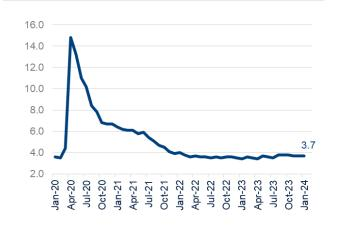
Figure 2. **NONFARM PAYROLL EMPLOYMENT** (MoM, THOUS, SA)



Source: BBVA Research based on data by Haver Analytics.

The UR was unchanged at 3.7% and has hovered around near all-time lows...

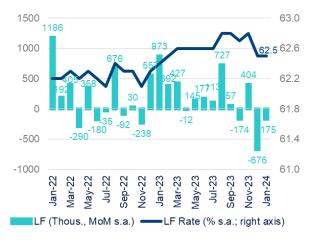
Figure 3. **UNEMPLOYMENT RATE** (% OF LABOR FORCE, SA)



Source: BBVA Research based on data by Haver Analytics.

... with the labor participation rate mostly unchanged in 2023

Figure 4. **LABOR FORCE** (VARIATION %, SA)

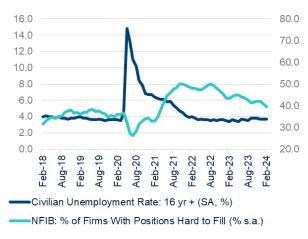


Source: BBVA Research based on data by Haver Analytics.



Positions hard to fill continue to gradually come down signaling excess demand is declining

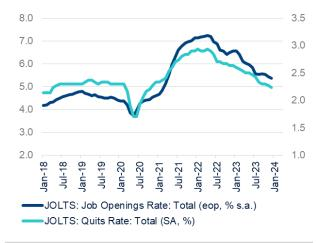
Figure 5. UNEMPLOYMENT RATE AND NFIB: SMALL BUSINESS ECONOMIC TRENDS (%)



Source: BBVA Research based on data by Haver Analytics

Both (lower) job openings and voluntary quits point to a better-balanced labor market

Figure 6. **JOB OPENINGS AND QUITS RATE** (%)



Source: BBVA Research based on data by Haver Analytics.

Small firms' hiring plans stood at below prepandemic levels throughout 2023...

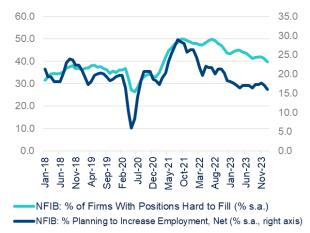
Figure 7. JOB OPENINGS AND NFIB: SMALL BUSINESS ECONOMIC TRENDS
(%)



Source: BBVA Research based on data by Haver Analytics.

... but albeit positions hard to fill continue to come down, they still find them hard to fill

Figure 8. NFIB: SMALL BUSINESS ECONOMIC TRENDS (%)

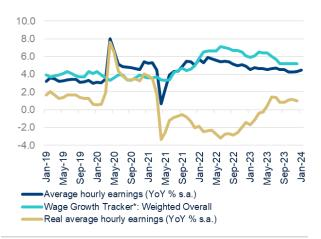


Source: BBVA Research based on data by Haver Analytics.



Wage growth is still growing at a somewhat faster pace than wished by the Fed...

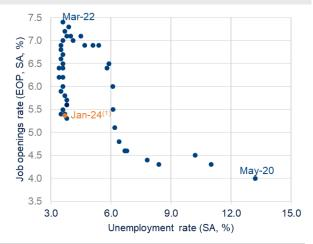
Figure 9. **AVERAGE HOURLY EARNINGS** (ANNUAL VAR. %)



Source: BBVA Research based on data by Haver Analytics.

... but almost all of the adjustment in the labor market has come from lower openings

Figure 10. **THE BEVERIDGE CURVE** (%, SA)



Source: BBVA Research based on data by Haver Analytics.

(1) Forecast

^{*} Weighted Overall: 3-MMA of Median Wage Growth (NSA, Y/Y %Chg)



DISCLAIMER

The present document does not constitute an "Investment Recommendation", as defined in Regulation (EU) No 596/2014 of the European Parliament and of the Council of 16 April 2014 on market abuse ("MAR"). In particular, this document does not constitute "Investment Research" nor "Marketing Material", for the purposes of article 36 of the Regulation (EU) 2017/565 of 25 April 2016 supplementing Directive 2014/65/EU of the European Parliament and of the Council as regards organisational requirements and operating conditions for investment firms and defined terms for the purposes of that Directive (MIFID II).

Readers should be aware that under no circumstances should they base their investment decisions on the information contained in this document. Those persons or entities offering investment products to these potential investors are legally required to provide the information needed for them to take an appropriate investment decision.

This document has been prepared by BBVA Research Department. It is provided for information purposes only and expresses data or opinions regarding the date of issue of the report, prepared by BBVA or obtained from or based on sources we consider to be reliable, and have not been independently verified by BBVA. Therefore, BBVA offers no warranty, either express or implicit, regarding its accuracy, integrity or correctness.

This document and its contents are subject to changes without prior notice depending on variables such as the economic context or market fluctuations. BBVA is not responsible for updating these contents or for giving notice of such changes.

BBVA accepts no liability for any loss, direct or indirect, that may result from the use of this document or its contents.

This document and its contents do not constitute an offer, invitation or solicitation to purchase, divest or enter into any interest in financial assets or instruments. Neither shall this document nor its contents form the basis of any contract, commitment or decision of any kind.

The content of this document is protected by intellectual property laws. Reproduction, transformation, distribution, public communication, making available, extraction, reuse, forwarding or use of any nature by any means or process is prohibited, except in cases where it is legally permitted or expressly authorised by BBVA on its website www.bbvaresearch.com.