



Daily Flash

Asia

Equity markets in Japan and Mainland China reopened today after being closed since Monday for the holidays. The former rose strongly on the day (Nikkei: +2.8%) while the latter finished up slightly after having been down for most of the trading session (Shanghai Composite: +0.3%). Looking ahead after a rather light day of news, next week in Asia the main focus will be the release of a number of economic indicators in China for the last month of 2012, including inflation and exports, as well as three monetary policy meetings in the region (Thailand, Indonesia and South Korea).

India's service sector PMI picks up in December

India's service sector PMI rose to a three month high in December, to 55.6 from 52.1 in November, led by a pick up in new business flows. Stronger December PMI outturns, both in services as well as manufacturing, alongside signs of moderating inflation underpin an improving growth outlook in India, which could be further supported by monetary policy easing by the central bank, as we expect the RBI to lower the repo rate by 25bps at its January 29th policy meeting.

Inflation in the Philippines edges up in December

The Philippines reported that inflation rose to 2.9% y/y in December (consensus: 3.1% y/y) from 2.8% y/y in November, resulting in average inflation of 3.2% for all of 2012 - at the low end of policymakers' 3%-5% target range. While we expect inflation to rise for the Philippines in 2013 (BBVA forecast: 3.9% y/y), it will likely remain comfortably within the target range set by policymakers. Therefore, we believe monetary policy will continue to remain accommodative (the central bank lowered the policy rate to a record low of 3.5% this year in order to support growth) despite recent signs of a pickup in the region's growth momentum.

Jeffrey Cantwell, CFA Economist jeffrey.cantwell@bbva.com.hk +852 2582 3173 William Fitchett Economist william.fitchett@bbva.com.hk +852 2582 3246

With contributions from the BBVA Research Asia Team

Calendar Indicators

China	Date	Period	Prior	Cons.	Actual
HSBC Manufacturing PMI	31-Dec	Dec	50.5	50.9	51.5
Manufacturing PMI	01-Jan	Dec	50.6	51	50.6
Hong Kong	Date	Period	Prior	Cons.	Actual
Retail Sales - Value (YoY)	03-Jan	Nov	4.00%	4.20%	9.50%
Purchasing Managers Index	04-Jan	Dec	52.2		51.7
Indonesia	Date	Period	Prior	Cons.	Actual
Inflation NSA (MoM)	02-Jan	Dec	0.07%	0.54%	0.54%
Inflation (YoY)	02-Jan	Dec	4.32%	4.20%	4.30%
Exports (YoY)	02-Jan	Nov	-7.60%	-7.00%	-4.60%
Core Inflation (YoY)	02-Jan	Dec	4.40%	4.39%	4.40%
Philippines	Date	Period	Prior	Cons.	Actual
Consumer Price Index (YoY)	04-Jan	Dec	2.80%	3.10%	2.90%
Singapore	Date	Period	Prior	Cons.	Actual
GDP (annualized) (QoQ)	02-Jan	4Q A	-5.90%	1.60%	1.80%
GDP (YoY)	02-Jan	4Q A	0.30%	1.40%	1.10%
South Korea	Date	Period	Prior	Cons.	Actual
Consumer Price Index (MoM)	31-Dec	Dec	-0.40%	0.20%	0.20%
Consumer Price Index (YoY)	31-Dec	Dec	1.60%	1.50%	1.40%
Ext Trade - Export (YoY)	01-Jan	Dec	3.90%	0.80%	-5.50%
Ext Trade - Imports (YoY)	01-Jan	Dec	0.70%	-2.20%	-5.30%
HSBC Manufacturing PMI	02-Jan	Dec	48.2		50.1
Thailand	Date	Period	Prior	Cons.	Actual
Consumer Price Index (YoY)	02-Jan	Dec	2.74%	3.22%	3.63%
Core CPI (YoY)	02-Jan	Dec	1.85%	1.80%	1.78%

Indicator of the Week

China: CPI Inflation for December (January 11)

Forecast: 2.3% y/y Consensus: 2.4% y/y Prior: 2.0% y/y

China's December inflation will likely show an increase from the prior month due to strengthening domestic demand as well as rising food prices. Recent economic indicators (including December PMI) have pointed to an ongoing rebound in China's growth momentum, driven by an increase in domestic demand, lending support to the prices of raw materials and other commodities. Meanwhile, food prices continue to increase prior to the Chinese New Year. Looking ahead, inflation is expected to rise further in 2013, averaging 3.3% in 2013, up from 2.6% in 2012. That said, the general inflation outlook is expected to remain relatively benign given the government's stated targets of 4% and 3.5%, respectively, for 2012 and 2013, providing room for further monetary easing in H1 2013 if the external environment deteriorates.

Calendar Events

There are no calendar events scheduled for this week.

Upcoming Calendar Indicators

Australia	Date	Period	Prior	Cons.	Actual
Retail Sales s.a. (MoM)	09-Jan	Nov	0.00%		
China	Date	Period	Prior	Cons.	Actual
New Yuan Loans	10-15 JAN	Dec	522.9B	600.0B	
Money Supply - M2 (YoY)	10-15 JAN	Dec	13.90%	14.00%	
Imports YoY%	10-13 JAN	Dec	0.00%	3.50%	
Exports YoY%	10-13 JAN	Dec	2.90%	5.60%	
Trade Balance (USD)	10-13 JAN	Dec	\$19.63B	\$20.60B	
Consumer Price Index (YoY)	11-Jan	Dec	2.00%	2.40%	
Producer Price Index (YoY)	11-Jan	Dec	-2.20%	-1.80%	
India	Date	Period	Prior	Cons.	Actual
Imports YoY%	10-15 JAN	Dec	6.40%		
Exports YoY%	10-15 JAN	Dec	-4.20%		
Japan	Date	Period	Prior	Cons.	Actual
Current Account Total	11-Jan	Nov	¥376.9B		
Trade Balance - BOP Basis	11-Jan	Nov	-¥450.3B		
Malaysia	Date	Period	Prior	Cons.	Actual
Exports YoY%	09-Jan	Nov	-3.20%		
Industrial Production YoY	10-Jan	Nov	5.80%		
Philippines	Date	Period	Prior	Cons.	Actual
Total Exports (YoY)	10-Jan	Nov	6.10%		
South Korea	Date	Period	Prior	Cons.	Actual
Unemployment Rate (SA)	09-Jan	Dec	3.00%		
Taiwan	Date	Period	Prior	Cons.	Actual
CPI YoY%	07-Jan	Dec	1.59%	1.41%	
Total Exports (YoY)	07-Jan	Dec	0.90%	4.80%	

Upcoming Calendar Events

Thailand - Benchmark Rate, January 9 We expect the benchmark rate to remain unchanged	Current 2.75%	Consensus 2.75%	New 	
Indonesia - BI Reference Rate, January 10 We expect the benchmark rate to remain unchanged	Current 5.75%	Consensus	New 	
South Korea - 7-Day Repo Rate, January 11 We expect the benchmark rate to remain unchanged	Current 2.75%	Consensus	New	

Markets Data

_	INDEX			% change over a weel		% change over 1 Y
ETS	China - Shanghai Comp.	2277.0	0.3	3 2.9	0.3	3.5
MARKETS	Hong Kong - Hang Seng	23331.1	-0.3	3 3.	1 3.0	24.6
	Taiwan - Weighted	7806.0	-0.4	4 2.3	3 1.4	10.2
Š	Japan - Nikkei 225	10688.1	2.8	3 7.5	5 2.8	26.4
STOCK	Korea - Kospi	2011.9	-O.4	4 1.5	5 0.7	7.8
0,	India - Sensex 30	19744.3	-O.	.1 1.5	5 1.6	24.3
	Australia - SPX/ASX 200	4723.8	-0.4	4 1.6	5 1.6	12.8
	Singapore - Strait Times	3223.9	0.0) 1.3	3 1.8	18.9
	Indonesia - Jakarta Comp	4410.0	0.2	2 3.2	2 2.2	12.9
	Thailand - SET	1414.3	0.4	4 2.3	3 1.6	36.5
	Malaysia - KLCI	1692.6	0.0) 1.	1 0.2	12.5
_	Philippines - Manila Comp.	5971.5	0.6	5 2.4	1 2.7	33.1

Last update: today, 18.00 Hong Kong time

	CURRENCY		% change <u>over a day</u>	% change over a weel	Forward k3-month	Forward 12-month
MARKETS	China (CNY/USD)	6.23	0.03	3 0.03	3 6.30	6.32
	Hong Kong (HKD/USD)	7.75	-0.0	1 0.00	7.75	5 7.75
	Taiwan (TWD/USD)	29.0	-0.06	5 0.05	5 28.89	9 28.56
JGE	Japan (JPY/USD)	88.31	-1.2	1 -2.66	5 88.25	5 87.99
FOREIGN EXCHANGE	Korea (KRW/USD)	1064	-0.19	0.64	4 1070) 1082
	India (INR/USD)	55.0	-0.89	-0.3	7 55.87	7 58.24
	Australia (USD/AUD)	1.04	-0.29	0.6	1 0.96	6 0.98
	Singapore (SGD/USD)	1.23	-0.24	4 -0.42	2 1.23	3 1.23
	Indonesia (IDR/USD)	9788	-1.38	3 -1.1	1 9855	5 10184
	Thailand (THB/USD)	30.5	-0.30	0.36	5 30.63	31.04
	Malaysia (MYR/USD)	3.05	-0.53	0.48	3.06	3.10
_	Philippines (PHP/USD)	40.9	-0.46	5 0.20	40.75	5 40.69
				and the second of the second	100011	1.2

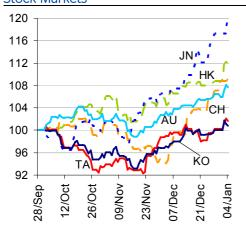
Last update: today, 18.00 Hong Kong time.

_	INDEX	Rate	net change over a day	net change over a week	net change over a month
LES	China (SHIBOR/7D)	4.10	-0.50	0.02	1.22
RAT	Hong Kong (HIBOR/1W)	0.13	0.00	0.00	0.00
¥	Taiwan (TAIBOR/1W)	0.57	0.00	-0.01	-0.01
INTERBANK	Japan (TIBOR/1Y)	0.76	0.00	0.01	0.01
	Korea (KORIBOR/1M)	2.80	0.00	0.00	0.02
	India (MIBOR/7D)	4.00	0.00	0.00	0.92
	Singapore (SIBOR/1W)	0.25	0.00	0.00	0.00
	Indonesia (JIBOR/1W)	4.29	-0.02	-0.19	0.00
	Thailand (BIBOR/1W)	2.78	0.00	0.00	0.00
	Malaysia (KLIBOR/1W)	2.90	0.00	0.00	0.00
_	Philippines (PHIBOR/1W)	0.38	0.63	0.69	-0.50
			The section of the se		O. I. I IZ

Last update: today, 18.00 Hong Kong time

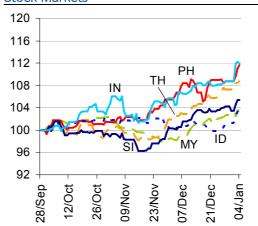
Charts

Chart 1 Stock Markets



Source: BBVA Research and Bloomberg

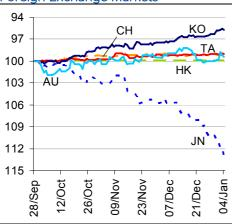
Chart 2 Stock Markets



Source: BBVA Research and Bloomberg

Chart 3

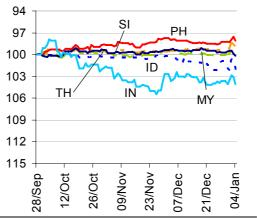
Foreign Exchange Markets



Source: BBVA Research and Bloomberg

Chart 4

Foreign Exchange Markets



Source: BBVA Research and Bloomberg

Stephen Schwartz Chief Economist for Asia stephen.schwartz@bbva.com.hk

Sumedh Deorukhkar Senior Economist (India, Mumbai) sumedh.deorukhkar@grupobbva.com

William Fitchett **Economist** william.fitchett@bbva.com.hk

Fielding Chen Senior Economist fielding.chen@bbva.com.hk

Jeffrey Cantwell, CFA Economist jeffrey.cantwell@bbva.com.hk

Carrie Liu **Economist** carrie.liu@bbva.com Le Xia Senior Economist (China) xia.le@bbva.com.hk

George Xu Economist george.xu@bbva.com.hk

Edward Wu **Economist** edward.wu@bbva.com

BBVA

RESEARCH



| 10/F., Two IFC, 8 Finance Street, Central, Hong Kong | Tel.: +852 2582 3111 | www.bbvaresearch.com

Before you print this message please consider if it is really necessary.

This email and its attachments are subject to the confidentiality terms established in the corresponding regulations and are intended for the sole use of the person or persons indicated in the header. They are for internal use only and cannot be distributed, copied, conveyed or furnished to third parties without prior written consent from BBVA. If this message has been received erroneously, it is forbidden to read, use or copy any of the contents and you are asked to inform BBVA immediately by forwarding the email to the sender and eliminating it thereafter.

BBVA will continue to provide our readers up-to-date reports by emails, but you can also register directly on our website where you can find a full list of our latest reports & presentations http://serviciodeestudios.bbva.com/KETD/ketd/ing/index.jsp

If you wish to be excluded from this mailing list, please write to us on research.emergingmarkets@bbva.com.hk and we shall immediately take you off the list.