



Asia Flash

Asia

China's stock markets declined sharply today on renewed concern about the ongoing squeeze in the interbank market and its impact on smaller banks (see below). The Shanghai Composite fell by -5.3% led by declines in small- and mid-sized banks, and the overall index has now declined by 15.5% since the end of May when the current selloff began. Other Asian markets fell in tandem, led by the Philippines (-3.4%) and Thailand (-2.6%), on concerns about slowing growth in China and lingering ripple effects from last week's US Fed statement on QE tapering.

China's central bank rattles markets with statement on cash squeeze

The central bank issued a statement today on its website explicitly linking the squeeze in the interbank market, which began on June 6, to banks' liquidity management practices, believed to relate to activities in the shadow banking market which the authorities are trying to curtail. As such, the statement confirmed market speculation that the cash squeeze is being tolerated by the PBoC as a warning to banks to curtail their aggressive lending practices and reduce risky activities in the shadow banking market. Interest rates in the money market remain elevated at around 7%, compared to an average of 3-4% prior to June 6. While we expect the PBoC to ease the liquidity shortage soon to prevent damage to the real economy, the statement on the website gave no indications to this effect, giving rise to risks that the tightness may persist for a while longer.

China and UK sign swap line, boosting London as offshore RMB center

The Bank of England (BOE) and People's Bank of China (PBoC) announced over the weekend a 3-year Bilateral Swap Agreement (BSA) worth RMB 200 billion, the latest step toward RMB internationalization. China has now implemented 20 such BSAs including the likes of Hong Kong, South Korea, Australia, and Singapore in its efforts to promote the usage of the RMB in international trade and investment settlements. The latest BSA with the UK will help boost London's prospects in adding the RMB to its portfolio as a leading FX trading center.

Indonesia implements long-awaited fuel price increase to reduce subsidies

After receiving approval on June 17 from Indonesia's legislature for revisions to the 2013 budget, Indonesia's Energy Ministry on Friday announced a 44% increase in low octane gasoline prices (to Rp 6,500 per liter, equivalent to around US\$0.65) and a 22% increase in diesel prices (to Rp 5,500 per liter). The plan was unexpectedly delayed last year due to political resistance, and is the first fuel price increase since 2008. We expect the fuel price increase to add around 2-3 ppts temporarily to headline inflation, which came in at 5.5% y/y in May, just within the official target range of 3.5-5.5%). Though Indonesia maintains low fiscal deficit and debt levels (-1.8% and 24.0% of GDP, respectively), fuel subsidies have diverted spending from higher priorities such as infrastructure and poverty alleviation, and have added pressure on a widening current account deficit. To soften the impact on low income segments, the government plans to implement a cash transfer scheme as it did successfully in 2005-06 and 2008-09.

India takes steps to address domestic coal shortage

India last Friday took steps to address a domestic coal shortage by allowing Coal India (the largest public sector coal company) to sign additional fuel supply agreements and bridge shortages through imports, and permitting higher imported coal costs to be passed on to consumers. A rising energy shortage has, led to frequent power outages and undermined domestic output. Although inflationary over the near term, we expect the recent steps will boost foreign investments in India's power sector.

Briefly noted:

Taiwan's industrial output growth was flat in May, but better than market expectations (consensus: -1.2% y/y), after three consecutive months of declines. On sequential basis after seasonal adjustment, IP increased by 0.98% m/m sa, showing some mild improvement thanks to resilient growth of semiconductor sector (10.3% y/y).

Singapore's headline inflation picked up modestly in May to 1.6% y/y (consensus: 1.7%) compared to 1.5% y/y in April. The positive news on the inflation front was obscured (literally) by thick smog that has covered the city-state and disrupted commerce for the past week from fires in Indonesia.

Vietnam's inflation in June drifted up for the first time this year to 6.69% y/y (consensus: 6.65%) from 6.36% in May, on rising prices of textiles and household appliances. The central bank has lowered policy interest rates 8 times since March 2012 to support economic growth, which reached a decade low of 5.0% in 2012 and the Q1 outturn in 2013 continued to disappoint at 4.9%. GDP growth for the first half of the year will be announced during this week (date not confirmed yet), where markets expect to reach 5.0% y/y.

Stephen Schwartz Chief Economist for Asia stephen.schwartz@bbva.com.hk +852 2582 3218 Carrie Liu Economist carrie.liu@bbva.com.hk +852 2582 3243

With contributions from the BBVA Research Asia Team

Calendar Indicators

China	Date	Period	Prior	Cons.	Actual
Industrial Profits YTD YoY	27 Jun	May	11.40%		
Hong Kong	Date	Period	Prior	Cons.	Actual
Exports YoY%	25 Jun	May	9.00%	5.00%	
Trade Balance	25 Jun	May	-42.7B	-38.4B	
India	Date	Period	Prior	Cons.	Actual
Current Account Balance	28 Jun	1Q		-\$21.00B	
Japan	Date	Period	Prior	Cons.	Actual
All Industry Activity Index (MoM)	27 Jun	Apr	-0.30%	0.40%	
Markit/JMMA Manufacturing PMI	28 Jun	Jun	51.5		
Jobless Rate	28 Jun	May	4.10%	4.00%	
Natl CPI YoY	28 Jun	May	-0.70%	-0.40%	
Tokyo CPI YoY	28 Jun	Jun	-0.20%	0.10%	
Industrial Production (MoM)	28 Jun	May P	0.90%	0.20%	
Retail Trade YoY	28 Jun	May	-0.20%	0.00%	
Singapore	Date	Period	Prior	Cons.	Actual
CPI (YoY)	24 Jun	May	1.50%	1.70%	1.60%
Industrial Production YoY	26 Jun	May	4.70%	0.10%	
South Korea	Date	Period	Prior	Cons.	Actual
Current Account in US\$ Million	27 Jun	May	\$3972.2M		
Industrial Production (YoY)	28 Jun	May	1.70%	-1.10%	
Taiwan	Date	Period	Prior	Cons.	Actual
Unemployment Rate - sa	24 Jun	May	4.19%	4.20%	4.19%
Industrial Production (YoY)	24 Jun	May	-0.80%	-1.20%	-0.07%
Commercial Sales (YoY)	24 Jun	May	1.01%	-1.47%	-1.85%
Thailand	Date	Period	Prior	Cons.	Actual
Customs Exports (YoY)	26 Jun	May	2.89%	-4.00%	
Vietnam	Date	Period	Prior	Cons.	Actual
CPI (YoY)	24 Jun	Jun	6.36%	6.65%	6.69%
Retail Sales YTD (YoY)	25-30 JUN	Jun	11.90%		
Industrial Production Index YoY	25-30 JUN	Jun	5.60%		
GDP Constant Prices YTD (YoY)	25-30 JUN	2Q	4.90%	5.00%	
Exports YTD (YoY)	25-30 JUN	Jun	15.10%		

Calendar Events

Taiwan - Benchmark Interest Rate, Jun 27	Current	Cons.	New
We expect the benchmark rate to remain unchanged	1.875%	1.875%	

Indicator of the Week

Japan: Industrial production (May, June 28th)

Forecast: 0.5% m/m sa	Consensus: 0.2%	Prior: 0.9%
-----------------------	-----------------	-------------

Along with retail sales, PMI, employment and inflation all due out on June 28, industrial production will be closely watched for further signs of an economic pickup under the "3-arrow" policy strategy of the Abe administration. Although markets have been disappointed by recent announcements of the structural reform agenda, recent data have shown encouraging signs that Japan's economy is gaining momentum, which we expect to have continued in May. We expect industrial production growth to remain robust under the positive influences of the ongoing fiscal and monetary stimulus. After the July upper house elections, markets will be looking for further measures on the structural reform front, which are needed to sustain the positive momentum.

Markets Data

_	INDEX			% change over a weel		% change over 1 Y
ETS	China - Shanghai Comp.	1963.2	-5.3	- } -8.9	9 -13.5	-13.2
RK.	Hong Kong - Hang Seng	19814.0	-2.2	-6.7	7 -12.5	5 4.3
Σ	Taiwan - Weighted	7758.0	-0.5	5 -2.9	9.0	7.4
Š	Japan - Nikkei 225	13062.8	-1.3	3 0.2	2 25.7	48.5
STOCK MARKETS	Korea - Kospi	1799.0	-1.3	3 -4.5	5 -9.S	-2.6
0)	India - Sensex 30	18540.9	-1.2	-4.	1 -4.6	9.2
	Australia - SPX/ASX 200	4669.1	-1.5	-3.2	2 0.4	15.3
	Singapore - Strait Times	3074.3	-1.6	-3.4	4 -2.S	8.7
	Indonesia - Jakarta Comp	4429.5	-1. <u>C</u>	-7.2	2 2.6	13.9
	Thailand - SET	1364.1	-2.6	5 -7.3	3 -2.C	18.3
	Malaysia - KLCI	1738.2	-1.C	-1.9	9 2.9	8.4
_	Philippines - Manila Comp.	5971.1	-3.4	· -5.8	3 2.7	16.6
	Last undate today 17:30 Hong Kong time					

Last update: today, 17:30 Hong Kong time

	CURRENCY	Spot	% change over a day	% change over a wee	Forward k3-month	Forward 12-month
ETS	China (CNY/USD)	6.14	<u> -0.1</u>	9 -0.3	3 6.24	4 6.32
MARKET	Hong Kong (HKD/USD)	7.76	0.02	2 0.0	4 7.7!	5 7.75
	Taiwan (TWD/USD)	30.2	-O.1	2 -1.00	30.20	30.05
JGE	Japan (JPY/USD)	97.96	-0.06	6 -3.5	2 97.90	97.47
¥ 	Korea (KRW/USD)	116	1 -0.6	i1 -3.C	116!	5 1171
FOREIGN EXCHANGE	India (INR/USD)	59.7	-0.79	9 -3.1	3 60.8	7 63.35
	Australia (USD/AUD)	0.92	-0.2	2 -3.60) 1.09	9 1.12
EIG	Singapore (SGD/USD)	1.28	-0.2	3 -1.88	8 1.28	3 1.28
FOR	Indonesia (IDR/USD)	10009	0.02	2 -1.2	1062	11126
	Thailand (THB/USD)	31.	0.10) -1.3	5 31.36	<u>31.71</u>
	Malaysia (MYR/USD)	3.22	-0.6	1 -2.70	3.24	4 3.28
_	Philippines (PHP/USD)	43.9	-0.3!	5 -2.20	6 44.14	4 44.46

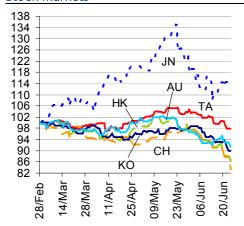
Last update: today, 17:30 Hong Kong time.

INDEX	Rate	net change over a day	net change over a week	net change over a month
China (SHIBOR/7D)	7.10	-1.40	-0.96	2.90
Hong Kong (HIBOR/1W)	O.11	0.00	0.02	0.02
Taiwan (TAIBOR/1W)	0.53	0.00	0.00	0.00
Japan (TIBOR/1Y)	0.76	0.00	0.01	0.01
Korea (KORIBOR/1M)	2.58	0.00	0.00	0.01
India (MIBOR/7D)	10.40	1.00	1.75	6.25
Singapore (SIBOR/1W)	0.25	0.00	0.00	0.00
Indonesia (JIBOR/1W)	4.56	0.00	0.03	0.29
Thailand (BIBOR/1W)	2.77	0.00	0.00	0.00
Malaysia (KLIBOR/1W)	2.90	0.00	0.00	0.00
Philippines (PHIBOR/1W)	1.25	0.00	-0.31	0.31
	China (SHIBOR/7D) Hong Kong (HIBOR/1W) Taiwan (TAIBOR/1W) Japan (TIBOR/1Y) Korea (KORIBOR/1M) India (MIBOR/7D) Singapore (SIBOR/1W) Indonesia (JIBOR/1W) Thailand (BIBOR/1W) Malaysia (KLIBOR/1W)	China (SHIBOR/7D) 7.10 Hong Kong (HIBOR/1W) 0.11 Taiwan (TAIBOR/1W) 0.53 Japan (TIBOR/1Y) 0.76 Korea (KORIBOR/1M) 2.58 India (MIBOR/7D) 10.40 Singapore (SIBOR/1W) 0.25 Indonesia (JIBOR/1W) 4.56 Thailand (BIBOR/1W) 2.77 Malaysia (KLIBOR/1W) 2.90	INDEX Rate over a day China (SHIBOR/7D) 7.10 -1.40 Hong Kong (HIBOR/1W) 0.11 0.00 Taiwan (TAIBOR/1W) 0.53 0.00 Japan (TIBOR/1Y) 0.76 0.00 Korea (KORIBOR/1M) 2.58 0.00 India (MIBOR/7D) 10.40 1.00 Singapore (SIBOR/1W) 0.25 0.00 Indonesia (JIBOR/1W) 4.56 0.00 Thailand (BIBOR/1W) 2.77 0.00 Malaysia (KLIBOR/1W) 2.90 0.00	INDEX Rate over a day over a week China (SHIBOR/7D) 7.10 -1.40 -0.96 Hong Kong (HIBOR/1W) 0.11 0.00 0.02 Taiwan (TAIBOR/1W) 0.53 0.00 0.00 Japan (TIBOR/1Y) 0.76 0.00 0.01 Korea (KORIBOR/1M) 2.58 0.00 0.00 India (MIBOR/7D) 10.40 1.00 1.75 Singapore (SIBOR/1W) 0.25 0.00 0.00 Indonesia (JIBOR/1W) 4.56 0.00 0.03 Thailand (BIBOR/1W) 2.77 0.00 0.00 Malaysia (KLIBOR/1W) 2.90 0.00 0.00

Last update: today, 17:30 Hong Kong time

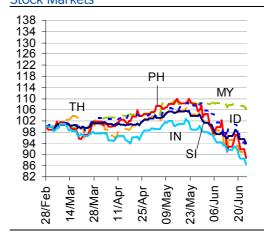
Charts

Chart 1 Stock Markets



Source: BBVA Research and Bloomberg

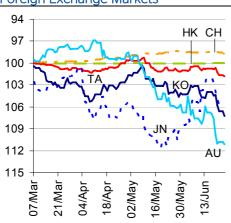
Chart 2 Stock Markets



Source: BBVA Research and Bloomberg

Chart 3

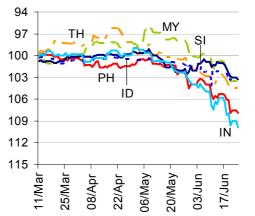
Foreign Exchange Markets



Source: BBVA Research and Bloomberg

Chart 4

Foreign Exchange Markets



Source: BBVA Research and Bloomberg

Stephen Schwartz Chief Economist for Asia stephen.schwartz@bbva.com.hk

Sumedh Deorukhkar Senior Economist (India, Mumbai) sumedh.deorukhkar@grupobbva.com

Fielding Chen Senior Economist fielding.chen@bbva.com.hk

George Xu **Economist** george.xu@bbva.com.hk Le Xia Senior Economist xia.le@bbva.com.hk

Weiwei Liu **Economist** carrie.liu@bbva.com.hk





RESEARCH | 10/F., Two IFC, 8 Finance Street, Central, Hong Kong | Tel.: +852 2582 3111 | www.bbvaresearch.com

Before you print this message please consider if it is really necessary.

This email and its attachments are subject to the confidentiality terms established in the corresponding regulations and are intended for the sole use of the person or persons indicated in the header. They are for internal use only and cannot be distributed, copied, conveyed or furnished to third parties without prior written consent from BBVA. If this message has been received erroneously, it is forbidden to read, use or copy any of the contents and you are asked to inform BBVA immediately by forwarding the email to the sender and eliminating it thereafter.

BBVA will continue to provide our readers up-to-date reports by emails, but you can also register directly on our website where you can find a full list of our latest reports & presentations http://serviciodeestudios.bbva.com/KETD/ketd/inq/index.jsp

If you wish to be excluded from this mailing list, please write to us on research.emergingmarkets@bbva.com.hk and we shall immediately take you off the list.