

Mexico GDP Flash

GDP surprises to the downside with a reduction of -0.7% q/q. This mainly as a result of the strong decline in the industrial output

- The GDP declines in the 2Q13 and its 1Q13 print is revised to the downside. As a result, the annual GDP growth in the first half of the year is 1.4% in the seasonally-adjusted series (SA)
- It is worth noting the quarterly decline in the industrial sector (-1.1% q/q SA), and the first reduction in the services sector since the 2008 crisis (-0.4% q/q SA)
- The magnitude of the GDP reduction in the 2Q13 suggests that the GDP growth for this
 year will be significantly below expectations, and keeps the door open for a monetary
 rate cut in September

Quarterly GDP growth in the 2Q13 came out far below expectations (BBVA Research 0.2% q/q) at -0.7% q/q seasonally-adjusted (SA). This is the first quarterly GDP fall since the 2008 crisis. In addition, the GDP growth in the 1Q13 was revised downward from 0.5% to 0.0% q/q. As a result, the annual GDP growth in the first half of the year turned out to be 1.4% in the seasonally-adjusted series and 1.0% in the original series.

By components, the highlights are the quarterly fall in the industrial sector (-1.1% q/q SA), and the first reduction in the services sector since the 2008 crisis (-0.4% q/q SA). Regarding the industry component, the manufactures shows a slight acceleration that does not offset the weakness in the construction, mining, and electricity, water and gas sectors. In the services sector, 60% of its sub-sectors showed a quarterly reduction.

The lower than expected GDP figure had no significant effect on financial markets. The yields of the TIIE IRS fell marginally, between 2 and 5 basis points for maturities below 12 months. The peso depreciated as the data was released. However, it strengthened afterwards.

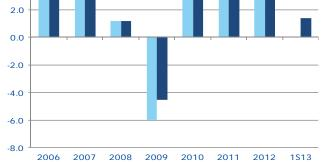
It is estimated that the GDP will accelerate in the second half of the year, however there is uncertainty about its magnitude given the scarcity of 3Q13 data. With less than 10% of the relevant data, the MICA-BBVA model estimates that the GDP growth in the 3Q13 will be around 0.6% q/q. The magnitude of the deceleration in the first half of the year suggests that the GDP growth for this year will be significantly below our previous forecast, and keeps the door open for a monetary rate cut in September.

4.0

GDP Mexico, YoY % SA

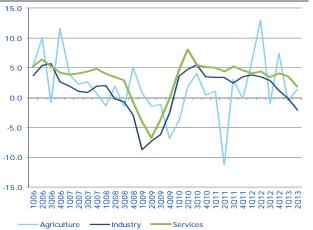
■Base 2003 ■Base 2008





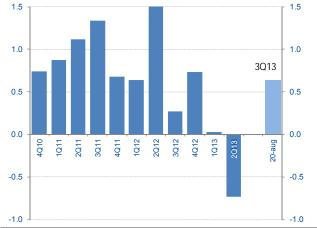
Source: BBVA Research with INEGI data. SA=seasonally adjusted.

Chart 3
GDP Mexico, YoY % SA



Source: BBVA Research with INEGI data. SA=seasonally adjusted.

Chart 4
Estimated GDP growth in 3Q: model MICA-BBVA, QoQ %



Source: BBVA Research.

Arnoldo López Marmolejo arnoldo.lopez@bbva.com

Iván Martínez Urquijo Ivan.martinez.2@bbva.com

Av. Universidad 1200, Col. Xoco, México 03339 D.F. | researchmexico@bbva.bancomer.com | www.bbvaresearch.com | Follow us on Twitter

Disclaimer

This document was prepared by Banco Bilbao Vizcaya Argentaria's (BBVA) BBVA Research and BBVA Bancomer S. A., Institución de Banca Múltiple, Grupo Financiero BBVA Bancomer on behalf of itself and is provided for information purposes only. The information, opinions, estimates and forecasts contained herein refer to the specific date and are subject to changes without notice due to market fluctuations. The information, opinions, estimates and forecasts contained in this document are based upon information available to the public that has been obtained from sources considered to be reliable. However, such information has not been independently verified by BBVA Bancomer, and therefore no warranty, either express or implicit, is given regarding its accuracy, integrity or correctness. This document is not an offer to sell or a solicitation to acquire or dispose of an interest in securities.