

Asia Flash

Asia

Though missing expectations, China's PMI points to further expansion

The official manufacturing PMI for September, released yesterday, inched up to 51.1 from 51.0 in August. The outturn missed expectations, which had been inflated after a deceptively strong HSBC flash estimate of 51.2 on September 23, which was subsequently revised down to 50.2. Nevertheless, the official outturn showed an improvement over the previous month, and is in line with our expectation of a pickup in GDP growth in H2. We expect Q3 GDP growth to accelerate to 7.7% y/y from 7.5% y/y in Q2, which would bring full-year growth above the authorities' 7.5% target.

Indonesia August inflation and trade data help ease financial worries

Lower-than-expected inflation (8.4% vs. consensus: 9.0%) and an unexpected monthly trade surplus (\$0.13 billion vs. consensus: -0.49) provided some welcome relief yesterday for Indonesia's battered financial markets. Along with India, Indonesia has been one of the hardest hit economies from the recent fallout of expected QE tapering. The data may help lift confidence that the authorities' recent measures – which include 125bp of cumulative rate hikes by BI and government measures to curtail the current account deficit – are working in the right direction. Bank Indonesia has also been seeking bilateral swap arrangements with trading partners, most recently with China, as a cushion on reserves. While the stock market has recovered from its recent lows, the currency nevertheless remains under pressure. We expect GDP growth to come in at around 5.5% in 2013, down from our previous forecast of close to 6%.

Japan announces plans to proceed with consumption tax hike

As expected, Japan's Prime Minister Shinzo Abe yesterday confirmed he will go ahead with a planned 3 percentage point hike in the consumption tax to 8% on April 1. The hike is a crucial element of the authorities' efforts to reduce the high fiscal debt burden (around 230% of GDP as of 2013). We welcome the announcement as an important step toward fiscal consolidation and enhancing the prospects that Abenomics will lead to a sustained improvement in medium-term growth. To offset the tax hike's drag on growth in 2014, Mr. Abe also announced a stimulus package of ¥ 6 trillion. The government is set to raise further tax rate to 10% in October 2015. Japan's economy has been showing renewed signs of life, registering growing by around 4% (annual basis) in H1.

Korean exports disappoint in September

Korean exports – a bellwether for the region given it is the first monthly export release – slipped yesterday into negative territory on a year-over-year basis (-1.5% y/y vs. consensus: 2.5%) from 7.7% y/y the previous month. Some of the fall may be due to fewer working days compared to the same month a year ago, as the daily export value (\$2.24 billion). Meanwhile, other activity indicators have continued to improve, including September PMI (49.7 vs. 47.5 in August). Separately, it was also reported yesterday that headline inflation declined to 0.8% y/y (consensus: 1.2% y/y vs August:1.3% y/y), the slowest pace in 14 years. The low inflation outturn provides room for further monetary easing, although with interest rates at 2.50% it looks unlikely that the Bank of Korea will make use of the room (the BoK cut rates by 25bp in May). On current trends, we expect the economy to growth by 2.7% in 2013.

Stephen Schwartz Chief Economist for Asia stephen.schwartz@bbva.com.hk +852 2582 3218 George Xu Economist george.xu@bbva.com.hk +852 2582 3121

With contributions from the BBVA Research Asia Team

Calendar Indicators

Australia	Date	Period	Prior	Cons.	Actual
Retail Sales MoM	o1 Oct	Aug	0.10%	0.30%	0.40%
China	Date	Period	Prior	Cons.	Actual
HSBC/Markit Manufacturing PMI	30 Ѕер	Sep	50.1	51.2	50.2
Manufacturing PMI	o1 Oct	Sep	51.0	51.6	51.1
Non-manufacturing PMI	o ₃ Oct	Sep	53.9		
HSBC/Markit Services PMI	o4 Oct	Sep	52.8		
Hong Kong	Date	Period	Prior	Cons.	Actual
Retail Sales Volume YoY	o ₃ Oct	Aug	8.90%	9.50%	
Retail Sales Value YoY	o ₃ Oct	Aug	9.50%	10.10%	
Indonesia	Date	Period	Prior	Cons.	Actual
Exports YoY	o1 Oct	Aug	-6.20%	5.30%	-6.30%
CPI YoY	o1 Oct	Sep	8.79%	9.00%	8.40%
Foreign Reserves	03-07 Oct	Sep	\$93.0B		
Japan	Date	Period	Prior	Cons.	Actual
Markit/JMMA Manufacturing PMI	30 Ѕер	Sep	52.2		52.5
Industrial Production YoY	30 Ѕер	Aug P	1.80%	0.50%	-0.20%
Retail Trade YoY	30 Ѕер	Aug	-0.30%	1.00%	1.10%
Jobless Rate	o1 Oct	Aug	3.80%	3.80%	4.10%
Tankan Large All Industry Capex	01 Oct	Sep	5.50%	6.00%	5.10%
Malaysia	Date	Period	Prior	Cons.	Actual
Exports YoY	o4 Oct	Aug	4.50%	4.70%	
Philippines	Date	Period	Prior	Cons.	Actual
CPI YoY	o4 Oct	Sep	2.10%	2.40%	
South Korea	Date	Period	Prior	Cons.	Actual
Industrial Production YoY	30 Ѕер	Aug	0.90%	2.10%	3.30%
Industrial Production SA MoM	30 Ѕер	Aug	-0.30%	0.50%	1.80%
CPI YoY	o1 Oct	Sep	1.30%	1.20%	0.80%
Exports YoY	01 Oct	Sep	7.70%	2.50%	-1.50%
Taiwan	Date	Period	Prior	Cons.	Actual
HSBC/Markit Manufacturing PMI	01 Oct	Sep	50.0		52.0
Thailand	Date	Period	Prior	Cons.	Actual
Exports YoY	30 Ѕер	Aug	-1.30%		2.50%
CPI YoY	o1 Oct	Sep	1.59%	1.55%	1.42%

Calendar Events

Australia – RBA Cash Rate Target, Oct 1	Current	Cons.	New
We expect the benchmark rate to remain unchanged	2.50%	2.50%	2.50%
Japan – BOJ Target Rate, Oct 4	Current	Cons.	New
We expect the benchmark rate to remain unchanged	0.10%	0.10%	

Markets Data

	INDEX	Last price	% change over a day	% change over a week		% change over 1 Y
STOCK MARKETS	China – Shanghai Comp.*	2174.7	, o.	7 -2.	1 -4.2	4.2
	Hong Kong – Hang Seng	22984.5	0.	5 -0.	8 1.4	10.3
	Taiwan – Weighted	8216.5	0.	4 -0.	8 6.7	6.4
	Japan – Nikkei 225	14170.5	-2.	2 -3.	1 36.3	61.3
	Korea – Kospi	1999.5	0.	0 0.	1 0.1	0.2
	India – Sensex 30 *	19517.2	0.	7 -2.	0 0.5	3.7
	Australia – SPX/ASX 200	5215.6	0.	2 -1.	1 12.2	17.7
	Singapore – Strait Times	3152.6	· -0.	9 -1.	7 -0.5	2.4
	Indonesia – Jakarta Comp	4387.6	1.	0 -0.	4 1.6	3.1
	Thailand – SET	1409.0	0.	1 -1.	9 1.2	7.9
	Malaysia – KLCI	1770.4	0.	1 -0.	8 4.8	7.2
_	Philippines – Manila Comp.	6362.3	2.	7 -0.	9 9.5	19.0
				Landard Condess		

* close today

Last update: today, 18:30 Hong Kong time

_	CURRENCY	Spot	% change over a day	% change over a week	Forward 3-month	Forward 12-month
FOREIGN EXCHANGE MARKETS	China (CNY/USD)	6.12	0.0	1 -0.0	3 6.1	6.19
	Hong Kong (HKD/USD)	7.7	-0.0	1 -0.03	1 7.7	5 7.7 <u>5</u>
	Taiwan (TWD/USD)	29.6	0.0	2 0.1	1 29.42	2 29.15
	Japan (JPY/USD)	97.40	0.6	2 1.06	5 97.3 <i>4</i>	4 97.0 <u>7</u>
	Korea (KRW/USD)	1074	-0.0	4 0.30	108:	1 1093
	India (INR/USD)	62.	0.2	4 0.49	63.48	67.92
	Australia (USD/AUD)	0.9	-0.5	2 -0.20	1.08	3 1.10
	Singapore (SGD/USD)	1.2	-0.0	2 0.18	3 1.25	1.25
	Indonesia (IDR/USD)	1135	7 0.0	3 1.1	5 11722	12457
	Thailand (THB/USD)	31.	-0.3	2 -0.19	31.47	7 31.98
	Malaysia (MYR/USD)	3.2	0.2	4 -0.19	3.24	3.29
_	Philippines (PHP/USD)	43.4	-0.2	1 0.0	7 43.22	43.32

Last update: today, 18:30 Hong Kong time.

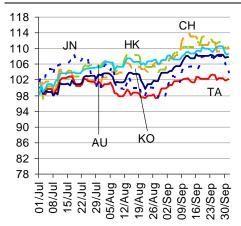
_	INDEX	Rate	net change over a day		net change over a month
RATES	China (SHIBOR/7D)	4.20	0.55	0.35	0.46
	Hong Kong (HIBOR/1W)	O.14	0.00	0.00	0.02
	Taiwan (TAIBOR/1W)	0.51	0.00	0.00	0.00
INTERBANK	Japan (TIBOR/1Y)	0.76	0.00	0.01	0.01
	Korea (KORIBOR/1M)	2.56	0.00	0.00	0.00
Z	India (MIBOR/7D)	4.25	-0.92	-0.23	0.42
	Singapore (SIBOR/1W)	0.25	0.00	0.00	0.00
	Indonesia (JIBOR/1W)	6.07	0.00	0.06	0.28
	Thailand (BIBOR/1W)	2.77	0.00	0.00	0.00
	Malaysia (KLIBOR/1W)	2.90	0.00	0.00	0.00
_	Philippines (PHIBOR/1W)	1.25	0.00	-0.31	0.31

Last update: today, 18:30 Hong Kong time

Charts

Chart 1

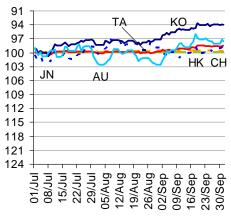
Stock Markets



Source: BBVA Research and Bloomberg

hart 3

Foreign Exchange Markets



Source: BBVA Research and Bloomberg

Chart 2

Stock Markets

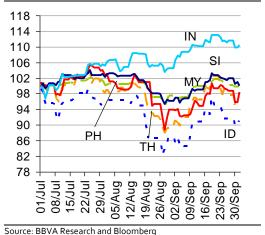
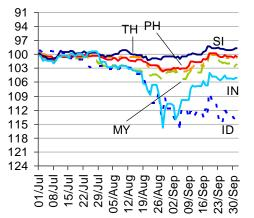


Chart 4

Foreign Exchange Markets



Source: BBVA Research and Bloomberg

Stephen Schwartz Chief Economist for Asia stephen.schwartz@bbva.com.hk

Sumedh Deorukhkar Senior Economist (India, Mumbai) sumedh.deorukhkar@bbva.com

Fielding Chen Senior Economist fielding.chen@bbva.com.hk

George Xu **Economist** george.xu@bbva.com.hk

Le Xia Senior Economist xia.le@bbva.com.hk



RESEARCH 🔁 | 10/F., Two IFC, 8 Finance Street, Central, Hong Kong | Tel.: +852 2582 3111 | www.bbvaresearch.com

Before you print this message please consider if it is really necessary.

This email and its attachments are subject to the confidentiality terms established in the corresponding regulations and are intended for the sole use of the person or persons indicated in the header. They are for internal use only and cannot be distributed, copied, conveyed or furnished to third parties without prior written consent from BBVA. If this message has been received erroneously, it is forbidden to read, use or copy any of the contents and you are asked to inform BBVA immediately by forwarding the email to the sender and eliminating it thereafter.

BBVA will continue to provide our readers up-to-date reports by emails, but you can also register directly on our website where you can find a full list of our latest reports & presentations http://serviciodeestudios.bbva.com/KETD/ketd/ing/index.jsp

If you wish to be excluded from this mailing list, please write to us on research.emergingmarkets@bbva.com.hk and we shall immediately take you off the list.