## Financial Systems Flash

#### Madrid, 4 February 2014 Economic Analysis

BBVA

Financial Systems Unit Ana Rubio +34 91 374 33 42 arubiog@bbva.com

José Félix Izquierdo +34 91 374 42 00 jfelix.izquierd@bbva.com

Victoria Romero Ojeda +34 91 374 31 39 victoria.romero@bbva.com

Macarena Ruesta +34 91 374 33 21 esperanza.ruesta@bbva.com

Olga Gouveia +34 629 366 301 olga.gouveia@bbva.com

Jaime Zurita +34 91 374 78 65 jaime.zurita@bbva.com

# New lending to corporates closed 2013 with growth of 7%

When it comes to evaluating the performance of credit to the private sector, we have to differentiate between live balance (stock) and new transactions (flow). The former is important because it gives us an insight into the level of indebtedness of economic agents by sector, to make international comparisons and assess vulnerabilities. However, flows are very closely related to economic activity. In recent months, the growth in new credit shows signs of profound differences with that of the accumulated stock of credit: while the flows show a tendency to recover positive growth, the stock continues to contract, in the context of the necessary deleveraging of the private sector in Spain<sup>1</sup>.

The flow of new lending in Spain has improved substantially in recent months, particularly loans to corporates, while credit to households is still in the process of adjustment (with the exception of consumer lending). Corporate and household consumer loan portfolios closed the year with positive YoY growth

New lending to corporates has expanded substantially since September 2013, more than we expected. The trend in corporates requesting loans of more than EUR1mn has improved, and in the past two months the YoY growth has been substantially higher than in earlier months, closing the year at +6.1% YoY. Growth in new loans of less than EUR1mn, generally associated with SMEs, reached 9.6% YoY, also a huge improvement over the growth registered earlier in the year. December was the fourth month of positive growth, confirming the turning point identified in the trend in these portfolios during the early part of the summer of 2013 and establishing what looks like a positive trend, at least for the first quarter of 2014.

Growth in new household lending was mixed at the end of 2013: a sharp contraction in mortgage and other loans, but increases in consumer credit. New household lending fell 35.6% YoY in December, but performance differed by customer segment.

<sup>1:</sup> The statistics for credit flows include both the new transactions on new business generated during the period and existing loans where terms and conditions have been changed (maturity date, guarantees, interest rate, principal amount, etc.), including refinancings. Thus the new lending statistics are not a perfect indication of new business, as the proportion of refinancings is not

disclosed. All in all, statistical analysis indicates the presence of very considerable seasonality and a high component of unpredictability which means that the average volatility of YoY variations is more than 8% (see Chart 1).

In general, refinancings are decisions that can increase the probability of a borrower repaying a loan. However, they are inappropriate when the financial institutions try to mask or delay the recognition of a solvency problem. For this reason, on 30 April 2013, the Bank of Spain published a letter in which it recommended reviewing the portfolios of refinanced loans in order to reclassify them by applying stricter risk criteria. This recommendation presumably gave rise to some cleaner flow statistics than observed until then, as the refinancing process was penalised.

**RESEARCH** 

BBVA

- New mortgage lending is still in negative territory, although not to the same extent as indicated by the December figure (-57.8%), which is distorted by the push factor of the withdrawal of tax breaks in December 2012. Thus the average YoY variation in 2013 was -31.9% vs. 2012. Nonetheless, the weakness of household demand will continue to put downward pressure on this type of lending.
- New consumer lending, which has been trending upwards since the beginning of the year, closed December with an increase of 32.4%. Nonetheless, this growth trend is showing signs of exhaustion, as the present rates of growth are lower than those estimated for previous months.
- The outlook for new other household lending continues to improve, although still in negative territory around -18% YoY, in spite of starting the year with a YoY variation nearly 10 points higher than the previous month (-9.6%).

In future, total new lending will post positive growth hand in hand with the economic recovery, driven by the trend in the corporate portfolio.

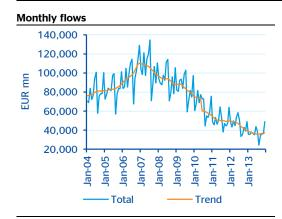
#### Table 1

#### New lending, corporates and households

		Corporates			Households			
	Total new		Up to	More than				
EUR mn	lending	Total	EUR1mn	EUR1mn	Total	Mortgage	Consumer	Other
Month								
Jul-13	38,838	33,851	12,442	21,409	4,987	2,117	1,316	1,554
Aug-13	24,238	21,049	8,577	12,472	3,189	1,301	1,043	845
Sep-13	34,700	31,288	10,517	20,771	3,412	1,418	1,047	947
Oct-13	36,164	31,837	12,273	19,564	4,327	1,907	1,246	1,174
Nov-13	36,268	31,869	11,584	20,285	4,399	1,962	1,171	1,266
Dec-13	48,992	43,853	12,775	31,078	5,139	2,233	1,511	1,395
% change YoY								
Jul-13	-22.5%	-23.9%	-6.9%	-31.2%	-11.6%	-27.0%	9.9%	0.7%
Aug-13	-27.5%	-29.1%	-6.4%	-39.2%	-15.2%	-24.3%	6.6%	-20.6%
Sep-13	-1.8%	-1.0%	-1.4%	-0.8%	-8.7%	-18.5%	16.1%	-13.6%
Oct-13	-15.9%	-16.4%	0.1%	-24.2%	-12.6%	-20.4%	19.2%	-22.1%
Nov-13	-7.2%	-5.0%	4.8%	-9.8%	-20.9%	-32.6%	8.2%	-19.4%
Dec-13	0.2%	7.1%	9.6%	6.1%	-35.6%	-57.8%	32.4%	-9.6%

Source: Bank of Spain & BBVA Research

Chart 1 New lending





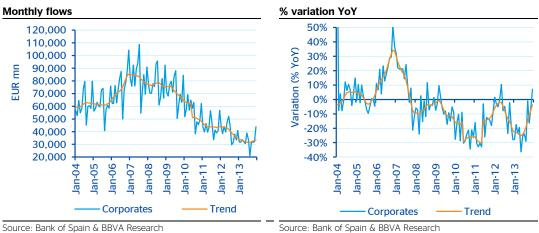
% variation YoY 40% 30% 20% YoY 10% /ariation (% 0% -10% -20% -30% -40% Jan-10 Jan-05 Jan-06 Jan-08 Jan-09 Jan-12 Jan-04 Jan-07 Jan-13 Jan-11 Total Trend

Source: Bank of Spain & BBVA Research

RESEARCH

**BBVA** 

#### Chart 2 New corporate lending



Source: Bank of Spain & BBVA Research

### Chart 3

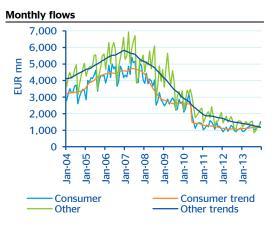






Source: Bank of Spain & BBVA Research

New household lending, consumer and other



% variation YoY 40% **/ariation (% YoY)** 20% 0% -20% -40% -60% Jan-06 Jan-13 Jan-05 Jan-09 Jan-10 Jan-12 Jan-07 Jan-08 Jan-11 Jan-04 Consumer Consumer trend Other Other trends

Source: Bank of Spain & BBVA Research

Source: Bank of Spain & BBVA Research

Source: Bank of Spain & BBVA Research

Chart 4



#### DISCLAIMER

This document has been prepared by BBVA Research Department, it is provided for information purposes only and expresses data, opinions or estimations regarding the date of issue of the report, prepared by BBVA or obtained from or based on sources we consider to be reliable, and have not been independently verified by BBVA. Therefore, BBVA offers no warranty, either express or implicit, regarding its accuracy, integrity or correctness

Estimations this document may contain have been undertaken according to generally accepted methodologies and should be considered as forecasts or projections. Results obtained in the past, either positive or negative, are no guarantee of future performance.

This document and its contents are subject to changes without prior notice depending on variables such as the economic context or market fluctuations. BBVA is not responsible for updating these contents or for giving notice of such changes.

BBVA accepts no liability for any loss, direct or indirect, that may result from the use of this document or its contents.

This document and its contents do not constitute an offer, invitation or solicitation to purchase, divest or enter into any interest in financial assets or instruments. Neither shall this document nor its contents form the basis of any contract, commitment or decision of any kind.

In regard to investment in financial assets related to economic variables this document may cover, readers should be aware that under no circumstances should they base their investment decisions in the information contained in this document. Those persons or entities offering investment products to these potential investors are legally required to provide the information needed for them to take an appropriate investment decision.

The content of this document is protected by intellectual property laws. It is forbidden its reproduction, transformation, distribution, public communication, making available, extraction, reuse, forwarding or use of any nature by any means or process, except in cases where it is legally permitted or expressly authorized by BBVA.