

WORKING Papers

Some new results on interest rate rules in EMU and in the US

> Economic Research Department Nº 0002

Some New Results on Interest Rate Rules in EMU and in the US

R. Doménech^{*a*}, M. Ledo^{*b*} and D. Taguas^{*b*}

^aUniversity of Valencia ^bResearch Department, BBVA

This version, June 2000.

Abstract

This paper offers two new results on interest rate rules. First, we show that the empirical evidence from 1970 onwards for the US is compatible with a Taylor rule when we consider the possibility of changes in the inflation target and in the real interest rate. Second, recursive estimates of a forward-looking version of the Taylor rule for EMU confirm an increasing weight for inflation in the area, possibly as a consequence of the EMS, and, furthermore, a convergence in the nineties to the German value observed for the whole period. This process has coincided with an important reduction in the deviation of inflation across EMU countries.¹

1. Introduction

The analysis of the behavior of the Federal Reserve and, more recently, of the European Central Bank (ECB) has received an increasing attention during the last few years.² This trend can be partially explained by the successful contribution of Taylor (1993), who provides a very simple characterization of the Federal Reserve "reaction function" in terms of the nominal federal funds rate, which depends on two clear objectives of monetary policy: the deviations of current inflation from an inflation target and the deviations of real output from its long-run trend. The fact that this rule seems to track very closely the nominal federal funds rate from 1979 onwards has been considered by many economists as clear evidence that the Fed has implemented an activist stabilization monetary policy. Given this empirical evidence some authors (see Romer, 1999) have even suggested the convenience of changing the standard aggregate demand and supply framework used in macroeconomics to incorporate such an interest rule.

¹ This paper has benefited from the valuable suggestions by J. Andrés. R. Doménech acknowledges the financial support of CICYT SEC99-0820 and Instituto de Economía Internacional (UV-EG). *Address for comments*: R. Doménech, Dpto. Análisis Económico, Universidad de Valencia, 46022-Valencia (SPAIN). *e-mail*: rafael.domenech@uv.es.

 $^{^2}$ Although this literature is constantly growing, Clarida, Gali and Getler (1999) and Taylor (1999) are good starting surveys to find a large list of references on this topic.

The original Taylor rule was carefully examined in recent studies at both theoretical and empirical levels. At the theoretical level, despite its simplicity, the Taylor rule seems to stabilize inflation and output in a way close to optimal policy rules in many macroeconomic models (see, e.g., Taylor, 1999).³ At the empirical level, it was extended in several directions. The first one allows for interest rate smoothing, since central banks seem to adjust interest rates gradually over time to their target levels (see, e.g., Goodfriend, 1991). The second extension was the estimation of forward looking versions of the Taylor rule (see, e.g., Clarida, Gali and Gertler, 1998 and 1999), in some cases enlarging the set of goal variables, for example, including the real exchange rate. As a result of these two extensions most estimates of central banks interest rules incorporate an adjusting mechanism to the interest rate target and expectations, at least, about future inflation and output gaps.

The Taylor rule has been used as a benchmark to evaluate stabilization policy of the Fed, the ECB and other central banks, as the Bundesbank or the central banks of Japan, England, France or Italy. In Fact, we can interpret Taylor-type interest rules as interesting exercises in order to examine the monetary policy of central banks. As Clarida, Gali and Gertler (1998 and 2000), Judd and Rudebusch (1998), Peersman and Smets (1999) or Gerlach and Schnabel (2000) have shown, the results of these exercises tend to find that central bankers were more permissive with inflation during the seventies, since in their reaction functions the response of interest rates to current or expected inflation was lower than during the eighties or nineties. In some European countries, the more recent experience of fighting against inflation can be partially explained by their commitment to establishing a single currency which promoted the nominal convergence process.

In this paper we initially compare the performance of the Taylor rule in the United States and in Europe. Since we are interested in estimating an interest rule for the ECB, we use weighted data for countries in EMU, exploring to what extend monetary policy in the past could be an appropriate guide for the future. Preliminary results add evidence in line with the most recent literature. But, a more detailed analysis shows some new features. In the US the short run interest rate and the Taylor rule had the same dynamics, not only in the eighties or nineties, but also in the seventies. Thus, a stabilization role for monetary policy for these years could be obtained simply by including in the monetary rule changes in the inflation target and/or in the equilibrium real interest rates. Conversely to previous ones, these results suggest a change in the idea that

³ Svensson (2000) argues than in small open economy models the optimal reaction function will, in general, not be a Taylor rule since national central banks also use information about foreign inflation, interest rates and output.

monetary policy has not been activist enough in the seventies. In EMU, this "variable rule" does not seem to be a good explanation, but the results are fairly good for Germany. As monetary policies in the rest of EMU countries converged to the Bundesbank pattern given the compromises assumed with the EMS, the fight against inflation became a priority. Recursive estimates of a forward-looking version of the Taylor rule for EMU confirm an increasing weight for inflation in this area and, furthermore, a convergence from the mid eighties onwards to the German value observed for the whole period.

When we estimate forward-looking rules for the US and EMU, the results for at least the last decade reveal that monetary policy reacts to inflation in a similar way in both areas. Nevertheless, the importance of output gaps is slightly higher in EMU than in the US, as Peersman and Smets(1999) have pointed out. Whether or not this difference is a result of the limited leeway for fiscal policy in Europe is beyond the scope of this paper.

The paper is structured as follows. In the second section we review the behavior of the original Taylor rule in the US and EMU, and we explore the fact that a change in the inflation target in the US helps us to recover an anti-inflationary bias in the monetary policy in the United States for the seventies. The third section presents the recursive estimates of a forward-looking interest rate rule. Most attention is devoted to analyzing the increasing inflation weight in EMU countries. We conclude in Section 4.

2. The Taylor rule

The original interest rule proposed by Taylor (1993) decomposed the target nominal interest rate (i_t^*) , used as an instrument by the central bank, in three different terms: the current inflation plus the equilibrium real interest rate $(\pi_t + r_t^*)$, and the response to deviations of current inflation from its target $(\pi_t - \pi_t^*)$ and of output from its long-run trend level $(y_t - \overline{y}_t)$. That is,

$$i_t^* = (\pi_t + r_t^*) + (\beta - 1)(\pi_t - \pi_t^*) + \gamma(y_t - \overline{y}_t)$$

or

$$i_t^* = (r_t^* + \pi_t^*) + \beta(\pi_t - \pi_t^*) + \gamma(y_t - \overline{y}_t).$$
(1)

In order to make this rule operational, Taylor proposed $\beta = 1.5$, $\gamma = 0.5$ and $r_t^* = \pi_t^* = 0.02$. Additionally current inflation was defined as the difference of the log of the GDP deflator in t with respect to four quarters before, and the current output gap as the difference of real GDP with respect to a log linear trend estimated from 1984:1 to 1992:3.

In Figures 1 and 2 we have represented the Taylor rule for the United States and

EMU area from 1970:1 to 1999:4 using the assumptions and definitions given above, except for the output gap.⁴ In the Appendix we describe the source and definitions of the variables, as well as the aggregation procedure to obtain EMU variables. Figures 3 and 4 plot the inflation rates and the output gaps used in the computations of i_t^* .

As we can see in Figures 1 and 2, a common characteristic between the United States and EMU countries is that the target interest rule defined in equation (1) was above the nominal interest rate during the seventies. In the United States this result changes from 1979:4 onwards, whereas in EMU countries the target was above the nominal interest rate until 1984:2. Another important difference was that the deviation of the nominal interest rate from the Taylor rule during the seventies was much larger in Europe than in the US. In other words, according to the Taylor rule, monetary policy in EMU countries was more permissive of inflation and over a longer period of time than in the United States. In fact, this result is confirmed in Figure 3, where inflation in EMU countries was clearly higher than in the US until 1986.

In Table 1 we present additional results regarding the Taylor rule, with the estimation of the following equation:

$$i_t = a_0 + a_1 i_t^* + \varepsilon_t \tag{2}$$

where i_t is the current nominal interest rate and i_t^* is the target defined in equation (1).

In the case of the United States, the usual interpretation (Clarida, Gali and Gertler, 2000, or Judd and Rudebush, 1998) of these results is that the rule explains reasonably well the Volcker and Greenspan period, but not the Burns and Miller mandates: compared with the results obtained from 1970:1 to 1999:4, the \overline{R}^2 increases notably in the Volcker and Greenspan years and, more importantly, the estimated coefficient for a_1 is close to unity, indicating that Taylor's assumptions about the values of β and γ seem to be well suited to the behavior of the interest rate in this period. However, when we estimate equation (2) for the seventies, the \overline{R}^2 also increases, a_1 is again close to unity, and we cannot reject the hypothesis of a_1 being the same in both subsamples.⁵ The main differences between the seventies and the Volker and Greenspan period is in the estimated value of a_0 , that is a function of r_t^* and π_t^* . Clearly, it is not possible to distinguish between variations in a_0 given by increases in r_t^* or by decreases in π_t^* without additional assumptions, and probably what happened at the end of the seventies was a mixture

⁴ For the United States we use the Congressional Budget Office estimates of output gap. In the case of Europe, we have estimated the output gap as the deviation of the log of GDP from a quadratic function of time.

 $^{^{5}}$ The estimated equation from 1970:1 to 1979:4 includes a time dummy which is equal to 1.0 in the first and second quarter of 1975.

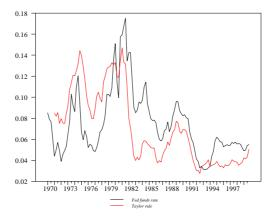


Figure 1: Taylor rule for the United States.

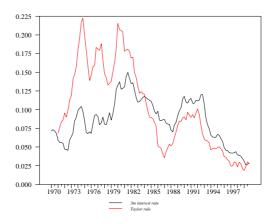


Figure 2: Taylor rule for EMU countries.

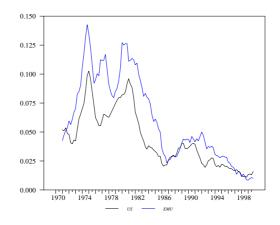


Figure 3: Inflation (four quarter average rate of growth of prices).

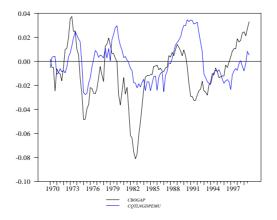


Figure 4: Output gap (%).

of both types of changes. If different values of π_t^* are the main source of the changes in a_0 , a reasonable hypothesis to test is that, although the weights of inflation and the output gap in the rule were very similar during the whole period, monetary policy pursued different inflation objectives in both subsamples, it being more aggressive in the post-Volcker years.⁶

In Table 2 we offer some statistics of the main variables involved in the original Taylor rule for two different subsamples, in order to provide some estimates of the equilibrium real funds rate and the inflation target. Our assumption about π_t^* is that in the seventies probably it was not too far from the average inflation in this period, whereas the inflation target in the Volcker and Greenspan period was equal to 0.02. Defining the cyclical or short-run component of the interest rate target as

$$i_t^c = 1.5(\pi_t - \pi_t^*) + 0.5(y_t - \overline{y}_t)$$

we can obtain two estimates of r_t^* :

$$r_t^* = \overline{i_t} - \pi_t^* - \overline{i_t^c}$$

where the bar over the variables denotes the averages across each subsample. Given these assumptions, a possible alternative interpretation of the main differences in monetary policy between the seventies and the Volcker and Greenspan years is that, although the Fed implemented activist stabilization policies in both periods, the inflation objective was more ambitious from 1980 onwards, in a context of higher real interest rates (probably even higher in the Volcker years).

In Figure 5 we have represented an alternative "variable rule" obtained with these two different inflation targets ($\pi_{70-79}^* = 0.065$, $\pi_{80-99}^* = 0.02$) and the estimated values of the equilibrium real funds rates ($r_{70-79}^* = 0.011$, $r_{80-99}^* = 0.036$). The difference with the original Taylor rule is obvious, since the rule with variable π_t^* and r_t^* tracks the Fed funds rate much better. When we estimate equation (2) using this variable rule we can accept the hypothesis $a_0 = 0.0$ and $a_1 = 1.0$ with a significance level equal to 0.10 (the \overline{R}^2 of the restricted model is equal to 0.713 for the whole period). The highest and most persistent deviation of the interest rate from the rule occurred from 1982 to 1985. The explanation of this deviation is an open question since there are alternative explanations. One possibility is that during these years the Fed persisted in a policy of higher interest rates, well above the rule, until policymakers considered that inflation was under control,

⁶ Orphanides (2000) also finds that activist stabilization policies can explain reasonably well the empirical evidence on interest rates during the seventies, but offers an alternative explanation based on real time data for the US economy.

close to the inflation target, as it occurred at the end of 1985. A second explanation is that the equilibrium real interest rate was higher in this period due to the large federal budget deficits (e.g., the ratio of the budget deficit over the GDP was approximately equal to 6.0 per cent, the largest figure during the last 40 years). Thirdly, estimates of the output gap in these years vary significantly when we use alternative procedures. Thus, whereas the CBO figure was equal to -0.081, the output gap estimated by the Hodrick-Prescott filter was -0.047. Finally, it is possible that β was higher than 1.5, the value assumed by Taylor, during the Volcker mandate. We analyze the latter possibility in the next section.

The evidence for the EMU area is in some respects more unfavorable with some of the assumptions of the original Taylor rule. As we can see in Figure 2, the original Taylor rule seems to track the nominal interest rate only from mid eighties onwards. Moreover, the rule is beyond doubt above the observed interest rates in the seventies and early eighties, whereas in the remaining years it is clearly below. Additionally, conversely to US experience, we do not find any indication that this result could be driven by a change in the constant term $r_t^* + \pi_t^*$ that appears in equation (1). As shown in Table 2, although the constant term (a_0) almost doubles in the eighties and nineties with respect to the seventies, the coefficient of a_1 is still well below unity.⁷

The comparison of Figure 6 for EMU countries with Figure 5 for the United States also clarifies the performance on the interest rule. In this figure we are allowing for different equilibrium real interest rates across subperiods, and different inflation targets.⁸ As we can see, this variable rule performs rather well during the nineties. A possible explanation for these differences is that, simultaneously, the inflation target has been different in the EMU countries, and that monetary policy was in general less active and more accommodative until the mid eighties than in the United States. In other words, if β was lower than the value assumed in the original Taylor rule in the seventies and early eighties, this can explain why the target interest rate implied by the rule is well above the observed interest rate and, conversely, we can also explain the result obtained in Table 1, where the estimated value of a_1 is below 1.0.

It is important to note that what we consider to be the monetary policy in the EMU area in most of the years of our sample is only a weighted average of eleven, and not always coincident, monetary policies. Therefore, the failure of the Taylor rule

⁷ The hyothesis $a_1 = 1.0$ from 1980:1 to 1999:4 is clearly rejected at the 99 per cent significance level.

⁸ We use the same values of r_t^* and π_t^* as for the United States. The choice of the same values of r_t^* can be justified by the notable degree of capital mobility between these countries and small differences in the risk premium.

to explain the behavior of interest rates should be interpreted taking into account that EMU countries had different inflation targets (π_t^*) and conducted their monetary policy with diverse sensitivities to inflation (i.e., different β). Moreover, most of these countries were engaged in the ERM, at least in part of the sample years we consider. In these circumstances, for some countries interest rates could not reflect appropriately domestic macroeconomic conditions, as expected in the rule (see Clarida, Gali and Gertler, 1998, for more details of the UK, France and Italy experience). This issue is related to the Bundesbank's dominance of the current monetary policy of the ECB. Assuming that the ECB has inherited the reputation and the targets of the Bundesbank's monetary policy there are two interesting hypotheses to test:

- 1. To what extent the Taylor rule can explain the behavior of German interest rates
- 2. To what extent the superior performance of the interest rule during the nineties is a consequence of the convergence process of the monetary policy of different EMU countries to that of the Bundesbank.

We try to answer the second question in the next section, for the moment we shall focus on the performance of the interest rule to explain the behavior of short-run interest rates in Germany. In Figure 7 we have presented the results of a variable interest rule, with a constant inflation target ($\pi_t^* = 0.02$) and variable equilibrium real interest rate ($r_{70-79}^* = 0.011$, $r_{80-99}^* = 0.036$). In this case the interest rule seems to track reasonably well interest rates for the whole period. Surprisingly, the estimated value of a_1 is higher in the seventies than during the remaining years (the rule is more volatile than the observed interest rates), although this result can be partially explained by the economic expansion following the German reunification in 1991 and the particular performance of the consumer price index in 1986.⁹

These results show that the "variable rule" seems to fit very well the behavior of German interest rates, but not the interest rate for all EMU countries. The second hypothesis, the convergence of monetary policy to the Bundesbank pattern is analyzed in the following section.

⁹ Again the consideration of these two subsamples (with 1980 as the splitting year) can be justified by economic reasons. For example, Clarida, Gali and Getler (1998) estimate their forwardlooking interest rule after March 1979, when Germany entered the EMS.

Interest rates and Taylor rules				
$i_t = a_0 + a_1 i_t^* + \varepsilon_t$				
	USA	EMU		
1970: 1 - 1999: 4				
a_0	0.036	0.053		
	(7.18)	(11.8)		
a_1	0.539	0.325		
	(8.50)	(8.40)		
\overline{R}^2	0.374	0.377		
1970: 1 - 1979: 4				
a_0	-0.019	0.024		
	(-2.12)	(3.03)		
a_1	0.908	0.375		
	(10.6)	(7.18)		
\overline{R}^2	0.741	0.591		
1980: 1 - 1999: 4				
a_0	0.017	0.044		
	(4.45)	(12.3)		
a_1	1.026	0.560		
	(15.3)	(15.1)		
\overline{R}^2	0.747	0.742		

Table 1

Table 2Averages for the United States

	70:1-79:4	95:1-99:4
i_t	0.073	0.055
π_t	0.064	0.017
$y_t - \overline{y}_t$	-0.005	0.007
π_t^*	0.065	0.020
i_t	-0.003	-0.001
r_t^*	0.011	0.036
$r_t^* + \pi_t^*$	0.076	0.056

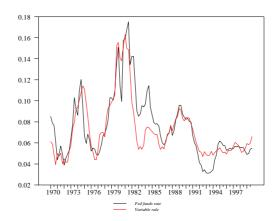


Figure 5: An alternative estimate of the Taylor rule for the United States with a variable inflation target ($\pi^*_{70-79} = 0.065$, $\pi^*_{80-99} = 0.02$) and a variable equilibrium real funds rate ($r^*_{70-79} = 0.011$, $r^*_{80-99} = 0.036$).

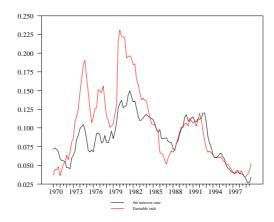


Figure 6: An alternative estimate of the Taylor rule for EMU countries with a variable inflation target ($\pi^*_{70-79} = 0.065$, $\pi^*_{80-99} = 0.02$) and a variable equilibrium real funds rate ($r^*_{70-79} = 0.011$, $r^*_{80-99} = 0.036$).

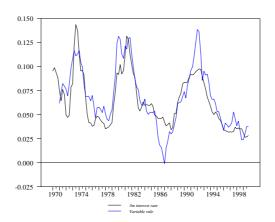


Figure 7: An alternative estimate of the Taylor rule for Germany with a variable equilibrium real funds rate $(r_{70-79}^* = 0.011, r_{80-99}^* = 0.036)$.

3. Recursive estimates of forward-looking interest rules in the US and EMU

Given the evidence presented in the preceding section, the recursive estimation of the interest rule can provide additional information about the changes along the sample years of inflation and output gap weights in the rule (i.e., γ and β), and also about the term composed by the equilibrium real interest rate and the target inflation (r_t^* and π_t^* respectively).

Our starting point is the forward-looking interest rule proposed by Clarida, Galí and Gertler (1998 and 2000), which assumes that the instrument of monetary policy is the interbank lending rate. In contrast to the Taylor rule, the target rate i_t^* is a function of the gaps between expected inflation and output and their target levels:

$$i_t^* = (r_t^* + \pi_t^*) + \beta_t (E[\pi_{t+i}/I_t] - \pi_t^*) + \gamma_t E[(y_{t+j} - \overline{y}_{t+j})/I_t]$$
(3)

where E is the expectation operator and I_t comprises information available when the central bank decides its target rate. We can consider that the original Taylor rule is just a particular case of the rule implied by equation (3), in which i = j = 0, $\beta_t = 1.5$, $\gamma = 0.5$ and I_t also includes the information about current prices and the output gap. However, the forward-looking rule has the advantage of considering other situations in which, for example, the central bank is more concerned with future inflation. Another important feature of equation (3) is that we allow for changes in r_t^* , π_t^* , β_t and γ_t . For some given values of r_t^* and π_t^* , we can characterize monetary policy as stabilizing if $\beta_t > 1.0$ or as accommodative if $\beta \leq 1.0$, since in this case an increase in inflation is accompanied by a decrease of the ex-post real interest rate. The same characterization of monetary policy applies for values of γ_t greater (stabilizing) or lower (accommodative) than zero.

Since the target interest rate is not observable, we have to use an operational version of equation (3) in order to estimate its different parameters. The easiest way of solving this problem is just to consider the following equation:

$$i_t = (r_t^* + (1 - \beta)\pi_t^*) + \beta_t E[\pi_{t+i}/I_t] + \gamma_t E[(y_{t+j} - \overline{y}_{t+j})/I_t] + u_t$$
(4)

where u_t is a random variable orthogonal to any variable in the information set. However, the empirical evidence for the United States and for some European countries suggests that central banks tends to smooth the changes in interest rates (see, among others, Rudebusch (1995), Judd and Rudebusch (1998) or Clarida, Gali and Gertler, 1998 and 2000). Thus, it is convenient to consider an alternative specification to (4) allowing for a partial adjustment from the actual level of the interest rate to its target:

$$i_{t} = \rho(L)i_{t-1} + (1-\rho)\left(\alpha_{t} + \beta_{t}E[\pi_{t+i}/I_{t}] + \gamma_{t}E[(y_{t+j} - \overline{y}_{t+j})/I_{t}]\right) + u_{t}$$
(5)

where $\alpha_t = r_t^* + (1-\beta)\pi_t^*$, $\rho(L) = \rho_1 + \rho_2 L + \ldots + \rho_n L^{n-1}$ and $\rho \equiv \sum_{i=1}^n \rho_i$.

As suggested by Clarida, Galí and Gertler (1998 and 2000), the Generalized Method of Moments produces efficient estimators of ρ , α_t , β_t and γ_t in the class of instrumental variable estimators defined by the orthogonality conditions

$$E\left\{\mathbf{z}_{t}\left[i_{t}-\rho(L)i_{t-1}-(1-\rho)\left(\alpha_{t}+\beta_{t}\pi_{t+i}+\gamma_{t}(y_{t+j}-\overline{y}_{t+j})\right)\right]\right\}=0$$

where \mathbf{z}_t is a vector of instruments included in the information set I_t .

As the number of instruments usually exceeds the number of parameters to be estimated, the GMM estimation computes an optimal weighting matrix W of the instruments such that $u'\mathbf{z}W\mathbf{z}'u$ is asymptotically distributed as χ^2 with degrees of freedom equal to the number of overidentifying restrictions. We use this test to evaluate the validity of our instrument set.

In contrast to Clarida, Gali and Gertler, our approach consists in the recursive estimation of equation (5) using the GMM estimator. As the sample period runs from 1970:1 to 1999:4, we consider alternatively a moving window of 40 quarters and recursive estimates adding one observation each time from 1979:3 onwards. This strategy gives us additional information of the changes in ρ , α , β and γ . The choice of a starting sample running from 1970:1 to 1979:2 is motivated by

- the evidence presented in Section 2 for the United States,
- the different characterization of monetary policy between the seventies and the eighties and nineties offered, among others, by Judd and Rudebusch (1998) or Clarida, Gali and Gertler (1998),
- the fact that this period contains enough variability in the interest rates, in inflation and in the output gap

3.1 Results for the United States

Results for the GMM estimates of equation (5) for the US for different samples are shown in Table 3. The best results are obtained with i = j = 1, so the Federal Reserve seems to target inflation and output gap a quarter ahead. The instruments used in this estimation are four lags of the explanatory variables, the nominal interest rates in the US and EMU, the exchange rate dollar/euro (er_t) and the log of an oil price index (p_t^{oil}).

USA					
	70:1-99:4	70:1-79:2	79:3-99:4	79:3-99:4	
α	-0.030	-0.026	0.017	0.020	
	(2.75)	(2.81)	(2.91)	(5.45)	
β (π^e_{t+1})	1.536	1.454	1.740	1.629	
·	(9.52)	(9.38)	(7.74)	(12.8)	
$\gamma (y_{t+1}^c)$	0.794	0.898	0.318	0.322	
·	(5.20)	(5.01)	(2.34)	(3.49)	
ρ (i_{t-1})	0.679	0.699	0.698	0.572	
	(14.3)	(15.2)	(13.9)	(10.3)	
$d_{79:4-99:4}$	0.083				
	(9.10)				
$d_{87:1-99:4}$	-0.035				
	(4.96)				
$\phi (er_{t+1}^{euro/\$})$	· · ·			0.105	
$\tau (-t+1)$				(5.63)	
\overline{R}^2	0.836	0.797	0.837	0.848	

Table 3				
Interest rates reaction functions				
LIGA				

For the whole sample 1970:1-1999:4, we include in the estimation two dummy variables ($d_{79:4-99:4}$ and $d_{87:1-99:4}$), which are equal to one from 1979:4 and 1987:1 onwards, respectively, and zero otherwise. All the coefficients are significant and remain relatively stable among the different samples. The slight fall in the weight of the output gap occurred in the period 1979:3-1999:4 is the sole change, but its value is not far from the one proposed by Taylor. The value of β is close to the 1.5 suggested by Taylor and the parameter of interest rate smoothing is close to 0.7. The last column in Table 3 includes the exchange rate as an additional explanatory variable. Even if its coefficient is significant, the most important finding is the stability of the rest of coefficients which show the robustness of the estimation.

To analyze further the stability of the coefficients we have run recursive estimates of equation (5) starting with a sample of forty quarterly data for the period 1970:1-1979:2. We add a new observation each time. Figures 8 and 10 show the stability of β and γ coefficients for the US economy. In particular, the weight of inflation is above 1, and even though it moderately increases from its initial value, it shows that monetary policy has played an activist role not only in the eighties or nineties but even in the seventies. This result contrasts with the ones by Clarida, Gali and Getler (2000), who estimate β

equal to 0.86. A possible explanation of this difference is that these authors impose β to be the same during the sixties and seventies. When we compare columns [2] and [3] in Table 2, our results show that the main variation which occurred at the end of the seventies was in the estimated value of α , reflecting the changes in the inflation target and in the equilibrium real interest rate.

3.2 Results for EMU

In Table 4 we present the GMM estimates of equation (5) for EMU, when the target horizon is i = 2 and j = 1, which offers the best results. As before, we consider as instruments four lags of the first difference of the (log) consumer price index (π_t^c), the output gap (y_t^c), the nominal interest rates (in EMU and in the US), the exchange rate dollar/euro (er_t) and the log of an index price of oil (p_t^{oil}).

In column (1) we present the results for the whole sample 1970:1-1999:4, when we include in the estimation of equation a dummy variable $(d_{83:1-99:4})$ which is equal to 1 from 1983:1 onwards and 0 otherwise. The interest rule provides a better explanation of the interest rate behavior than it does for the Unites States, possibly because interest rate smoothing is also higher in EMU. The output gap coefficient γ is statistically significant. Again, the estimated value of β is significantly greater than 1.0, but it seems to be very unstable. In column (2) we have estimated the same equation for the period 1970:1-1979:4. As we can see, the value of β is significantly below unity. Finally, in column (3) we estimate the interest rule for the period 1983:1-1999:4, when we find evidence of a change in the constant term α_t .¹⁰ Again the value of β is significantly greater than 1.0, of and close to the value estimated for the whole period, whereas γ is lower than its value for the rest of the years in the sample.

Taking as given $\rho = 0.878$ (i.e., the estimated value of ρ for the whole sample), we have done a recursive estimation of equation (5), using the same starting sample as that for the USA (i.e.: 1970:1-1979:2), and adding a new observation each time. In Figures 10 and 11 we present the estimated values of β and γ . The changes in β confirm the evidence suggested by Table 4: β was close to 1.0 until the mid eighties when it started to grow until the mid nineties. Not surprisingly, this process occurred until the value of β for the whole EMU converged to its estimated value for Germany ($\beta = 1.639$). These results contrast with the relative constancy of β for the United States. It is also interesting to note that this convergence process to the estimated β for Germany has coincided with the convergence in inflation rates among EMU countries, as we can observe in Figure 12. Thus, the standard deviation of inflation remains relatively constant from 1980 to 1986

¹⁰ In this case we include the additional term $\lambda \Delta i_{t-1}$ in equation (5) to get rid of any serial correlation in the residuals.

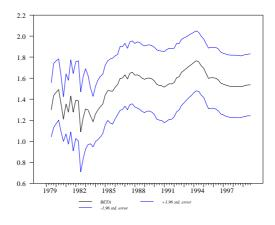


Figure 8: Recursive estimation of β for the USA, 1970:1-1999:4.

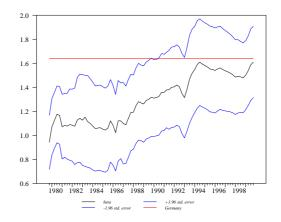


Figure 9: Recursive estimation of β for EMU, 1970:1-1999:4.

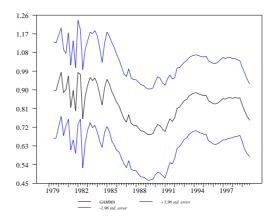


Figure 10: Recursive estimation of γ for the USA, 1970:1-1999:4.

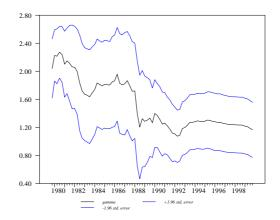


Figure 11: Recursive estimation of γ for EMU, 1970:1-1999:4.

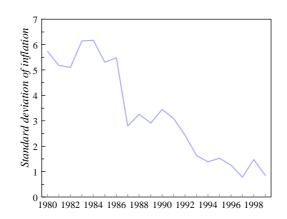


Figure 12: Standard deviation of inflation (GDP deflactor) in EMU countries, 1980-1999.

as in the case of β . When β started to increase from a value close to 1.0 to 1.6 between 1986 and 1994 (a process only detained during the EMS turmoil at the end of 1992 and the beginning of 1993), the standard deviation of inflation fell from 5.0 to 1.0. During these years, countries such as Spain or Portugal engaged in the exchange rate mechanism of the EMS, abandoning looser past monetary policies. Finally, from 1994 onwards both the standard deviation of the inflation rate and the response of nominal interest rates to the deviations of inflation from its target remained relatively constant, with only minor changes. Therefore, changes in β can be explained by changes in the monetary policy of the countries finally participating in EMU towards a more tight desinflation policy from the mid eighties onwards.

Interest rates reaction functions EMU					
	70:1-99:4	70:1-82:4	83:1-99:4	83:1-99:4	
α	-0.060	0.005	0.022	0.021	
	(3.59)	(0.69)	(4.20)	(4.49)	
β (π^e_{t+2})	1.604	0.806	1.625	1.676	
	(9.43)	(9.87)	(12.6)	(13.2)	
γ (y_{t+1}^c)	1.303	1.308	0.800	0.674	
·	(4.25)	(4.02)	(5.04)	(5.20)	
ρ (i_{t-1})	0.878	0.772	0.883	0.865	
	(45.0)	(15.9)	(39.1)	(39.7)	
$d_{83:1-99:4}$	0.084				
	(6.79)				
λ (Δi_{t-1})			0.394	0.409	
			(7.03)	(6.25)	
$\phi (er_{t+1}^{euro/\$})$				0.074	
· · · · · · · · · · · · · · · · · · ·				(1.49)	
\overline{R}^2	0.967	0.903	0.981	0.981	

Table 4

The weight of the output gap decreases from a value well above 1 in the first recursive estimation to one which doubles the 0.5 proposed by Taylor. The fact that this coefficient is greater than in the US reveals that monetary policy has focused more on growth in EMU countries. A possible explanation would be that these countries did not have a lot of leeway in fiscal policy at that time. Moreover, the output gap influences future inflation and this relationship could be higher if there are more real rigidities as could have happened in the European countries. For example, regarding the uncertainty in the output gap estimation, Gerlach and Smets (1999) conclude that output gap matters for the monetary policy in EMU, even if the central bank cares solely about inflation.

4. Conclusions

The Taylor rule has become a useful tool for explaining the behavior of central banks. Its simplicity allows to explain the reaction function of monetary policy simply by including as explanatory variables the deviations of inflation from its target and the deviations of real output from its trend. Forward-looking behavior or the room for interest rate smoothing improves the performance of these rules.

Conventional wisdom reveals that central banks, in particular the Federal Reserve in the US, were more permissive with inflation during the seventies than in the last two decades. But some new papers put this result into question. In particular, Orphanides (2000) focuses on the use of data without the benefit of hindsight. In this paper we look for a new explanation: even when we use the revised data it is difficult to sustain a less activist monetary policy in the US in the seventies. In fact, it is impossible to reject a similar behavior in short-run interest rates and in the Taylor rule. The problem is in the level of these two variables. These suggest that simply by including changes in the inflation target it is possible to recover a stabilization role for monetary policy. In the period 1970:1-1979:4, under Burns and Miller, the Federal Reserve would have had a higher inflation target than in the 1980:1-2000:1, under Volcker and Greenspan, but the importance of inflation deviations in its reaction functions was similar. Including the average rate of inflation in the seventies as the target for this period, the resulting "variable rule" fits the behavior of interest rates quite well.

In EMU, the limited weight for inflation in the seventies was the result of different behaviors in monetary policies in the eleven countries. In Germany, there has traditionally been a strong commitment to fighting against inflation. In other countries, the EMS and the route towards nominal convergence, as imposed by the Maastricht Treaty, contributed to increasing the weight of inflation in monetary policy. This is what recursive estimates of a forward-looking version of the Taylor rule show. Moreover, in the nineties, the weight of inflation in EMU countries finally converged to the value observed in the German economy. A possible explanation of this results is the following. Until mid eighties, the central banks of European countries show different attitudes towards inflation: while some countries (e.g., Germany) implemented activist monetary policies in order to avoid double digit inflation rates, in others (e.g., Spain), central banks were more permissive with inflation. This picture started to change from 1985 onwards, when some countries joined the EMS, as a way to fight inflation importing the credibility of the Bundesbank, and previous members assumed their commitment to avoid realignments of the exchanges rates. This process explains the significance of German nominal interest rates in the interest rules estimated for individual countries in preceding studies and, in our case, it accounts for the gradual increase of the inflation coefficient in a weighted interest rule, which tries to summarize the monetary policy of participating countries in EMU.

Forward-looking versions of the Taylor rule seem useful to explain the behavior of central banks in the US and EMU. In the case of EMU, the interest rule does not present any evidence of instability from the end of the EMS turmoil in 1992 and 1993 onwards and, therefore, it is a good candidate to explain the ECB monetary policy. The main results show that the current weight of inflation is similar in both areas and close to the value proposed by Taylor (1.5) and the weight of output gaps is slightly higher in EMU than in the US but, anyway, not far from the original 0.5 proposed. Limited room for manoeuvre on the fiscal front as a potential explanation for this difference is a topic for further research which would imply the use of more structural macroeconomic models.

5. Appendix: Data sources

For all countries we use quarterly time series data for the period 1970:1-1999:4 when they are available. For the United States, we use the Commerce Department data for real GDP, measured in chain-weighted 1992 US dollars. The baseline output gap is obtained from the potential output estimation published by the Congressional Budget Office (CBO). Alternative measures of detrended GDP, using the Hodrick-Prescott filter or a quadratic trend, are also considered. The inflation rate is taken as the four quarter average rate of growth of the chain-weighted GDP deflator published by the Commerce Department and the three-month interest rate is the rate of negotiable certificates of deposits from the Federal Reserve. The instrument set includes the 3-month Treasury bill secondary market rates, the federal funds rates, the ten-year Treasury securities rates, and the M2 money supply, all of them from the Federal Reserve. The price of Brent oil is also included as an instrument.

For EMU, we use the BBVA database for GDP, consumer price index and 3-month interest rates. The original source of national data is OECD *Main Economic Indicators*, and the aggregation procedure is a PPP-based weighted average. The weights for real GDP and interest rates are obtained from the real GDP series expressed in a common currency in 1990. The CPI weights are from real consumption expenditure series in common currency in the same year, 1990. The choice of a fixed conversion rate from one basis year, instead of the current rate for each year, helps to preserve the dynamics of original series. Otherwise, exchange rate variability would have contaminated their behavior.

In the BBVA database, the effects of German reunification upon macroeconomic variables are not considered. Before 1991, West German data are used. Thereafter, data referred to the whole of Germany. In some cases, models must incorporate dummy variables in order to correct this break. For Germany, we use the data for real GDP, consumer price index and short-term interest rates as published in the OECD Main Economic Indicators.

The data set is available at http://iei.uv.es/~rdomenec/rules/rules.html.

6. References

Ball, L. (1997): "Efficient Rules for Monetary Policy". NBER Working Paper No. 5952.

- Ball, L. (1999): "Policy Rules for Open Economies", in John B. Taylor (Ed.): *Monetary Policy Rules*, University of Chicago Press.
- Clarida, R.; J. Gali and M. Gertler (1998), "Monetary Policy Rules in Practice: Some International Evidence". *European Economic Review*, 42, 1033-1067.
- Clarida, R.; J. Gali and M. Gertler (1999): "The Science of Monetary Policy: A New Keynesian Perspective". *Journal of Economic Literature*, 37, 1661-1707.
- Clarida, R.; J. Gali and M. Gertler (2000): "Monetary Policy Rules and Macroeconomic Stability: Evidence and Some Theory". *Quarterly Journal of Economics* (forthcoming).
- Gerlach, S. and G. Schnabel (1999): "The Taylor Rule and Interest Rates in the EMU Area". *Economics Letters*, 67, 165-171.
- Gerlach, S. and F. Smets (1999): "Output Gaps and Monetary Policy in the EMU Area". *European Economic Review*, 43, 801-812.
- Goodfried, M. (1991): "Interest Rate Smoothing and the Conduct of Monetary Policy". Carnegie-Rochester Conference Series on Public Policy, 7-30.
- Judd, J. P. and G. D. Rudebusch (1998): "Taylor rule and the Fed: 1970-1997". FRBSF Economic Review, 3, 3-16.
- Orphanides, A. (2000): "Activist Stabilization Policy and Inflation: The Taylor Rule in the 1970s". Board of Governors of the Federal Reserve System.
- Peersman, G. and F. Smets (1999): "Uncertainty and the Taylor Rule in a Simple Model of the Euroarea Economy". Paper presented at the Federal Reserve Bank of San Francisco Conference on "Monetary Policy and Monetary Institutions", 5-6 March 1999.
- Rudebusch, G. D. (1995): "Federal Reserve Interest RAte Targeting, rational Expectations and the Term Structure". *Journal of Monetary Economics*, 35, 245-274.
- Taylor, John B. (1993): "Discretion Versus Policy Rules in Practice". Carnegie-Rochester Conference Series on Public Policy, 39, 195-214.
- Taylor, John B. (1999): "The Robustness and Efficiency of Monetary Policy Rules as Guidelines for Interest Rate Setting by the European Central Bank". Stanford University. (Available at http://www.stanford.edu/~johntayl/Papers/taylor2.pdf)

WORKING PAPERS

- 0001 **Fernando C. Ballabriga, Sonsoles Castillo:** BBVA-ARIES: un modelo de predicción y simulación para la economía de la UEM.
- 0002 **Rafael Doménech, María Teresa Ledo, David Taguas:** Some new results on interest rate rules in EMU and in the US
- 0003 Carmen Hernansanz, Miguel Sebastián: The Spanish Banks' strategy in Latin America.
- 0101 Jose Félix Izquierdo, Angel Melguizo, David Taguas: Imposición y Precios de Consumo.
- 0102 Rafael Doménech, María Teresa Ledo, David Taguas: A Small Forward-Looking Macroeconomic Model for EMU
- 0201 **Jorge Blázquez, Miguel Sebastián:** ¿Quién asume el coste en la crisis de deuda externa? El papel de la Inversión Extranjera Directa (IED)
- 0301 Jorge Blázquez, Javier Santiso: Mexico, ¿un ex emergente?
- 0401 Angel Melguizo, David Taguas: La ampliación europea al Este, mucho más que economía.
- 0402 Manuel Balmaseda: L'Espagne, ni miracle ni mirage.
- 0501 Alicia García Herrero: Emerging Countries' Sovereign Risk:Balance Sheets, Contagion and Risk Aversion
- 0502 Alicia García-Herrero and María Soledad Martínez Pería: The mix of International bank's foreign claims: Determinants and implications
- 0503 Alicia García Herrero, Lucía Cuadro-Sáez: Finance for Growth:Does a Balanced Financial Structure Matter?
- 0504 **Rodrigo Falbo, Ernesto Gaba**: Un estudio econométrico sobre el tipo de cambio en Argentina
- 0505 **Manuel Balmaseda, Ángel Melguizo, David Taguas:** Las reformas necesarias en el sistema de pensiones contributivas en España.
- 0601 Ociel Hernández Zamudio: Transmisión de choques macroeconómicos: modelo de pequeña escala con expectativas racionales para la economía mexicana
- 0602 Alicia Garcia-Herrero and Daniel Navia Simón: Why Banks go to Emerging Countries and What is the Impact for the Home Economy?
- 0701 **Pedro Álvarez-Lois, Galo Nuño-Barrau**: The Role of Fundamentals in the Price of Housing: Theory and Evidence.

- 0702 Alicia Garcia-Herrero, Nathalie Aminian, K.C.Fung and Chelsea C. Lin: The Political Economy of Exchange Rates: The Case of the Japanese Yen
- 0703 Ociel Hernández y Cecilia Posadas: Determinantes y características de los ciclos económicos en México y estimación del PIB potencial
- 0704 Cristina Fernández, Juan Ramón García: Perspectivas del empleo ante el cambio de ciclo: un análisis de flujos.
- 0801 Alicia García-Herrero, Juan M. Ruiz: Do trade and financial linkages foster business cycle synchronization in a small economy?
- 0802 Alicia García-Herrero, Eli M. Remolona: Managing expectations by words and deeds: Monetary policy in Asia and the Pacific.
- 0803 José Luis Escrivá, Alicia García-Herrero, Galo Nuño and Joaquin Vial: After Bretton Woods II.
- 0804 Alicia García-Herrero, Daniel Santabárbara: Is the Chinese banking system benefiting from foreign investors?
- 0805 **Joaquin Vial, Angel Melguizo:** Moving from Pay as You Go to Privately Manager Individual Pension Accounts: What have we learned after 25 years of the Chilean Pension Reform?
- 0806 Alicia García-Herrero y Santiago Fernández de Lis: The Housing Boom and Bust in Spain: Impact of the Securitisation Model and Dynamic Provisioning.
- 0807 Ociel Hernández, Javier Amador: La tasa natural en México: un parámetro importante para la estrategia de política monetaria.
- 0808 Patricia Álvarez-Plata, Alicia García-Herrero: To Dollarize or De-dollarize: Consequences for Monetary Policy
- 0901 K.C. Fung, Alicia García-Herrero and Alan Siu: Production Sharing in Latin America and East Asia.
- 0902 Alicia García-Herrero, Jacob Gyntelberg and Andrea Tesei: The Asian crisis: what did local stock markets expect?
- 0903 Alicia Garcia-Herrero and Santiago Fernández de Lis: The Spanish Approach: Dynamic Provisioning and other Tools
- 0904 **Tatiana Alonso:** Potencial futuro de la oferta mundial de petróleo: un análisis de las principales fuentes de incertidumbre.
- *0905* **Tatiana Alonso:** Main sources of uncertainty in formulating potential growth scenarios for oil supply.
- 0906 Ángel de la Fuente y Rafael Doménech: Convergencia real y envejecimiento: retos y propuestas.
- 0907 **KC FUNG, Alicia García-Herrero and Alan Siu:** Developing Countries and the World Trade Organization: A Foreign Influence Approach.

- 0908 Alicia García-Herrero, Philip Woolbridge and Doo Yong Yang: Why don't Asians invest in Asia? The determinants of cross-border portfolio holdings.
- 0909 Alicia García-Herrero, Sergio Gavilá and Daniel Santabárbara: What explains the low profitability of Chinese Banks?.
- *0910* **J.E. Boscá, R. Doménech and J. Ferri:** Tax Reforms and Labour-market Performance: An Evaluation for Spain using REMS.
- 0911 **R. Doménech and Angel Melguizo:** Projecting Pension Expenditures in Spain: On Uncertainty, Communication and Transparency.
- 0912 J.E. Boscá, R. Doménech and J. Ferri: Search, Nash Bargaining and Rule of Thumb Consumers
- 0913 Angel Melguizo, Angel Muñoz, David Tuesta and Joaquín Vial: Reforma de las pensiones y política fiscal: algunas lecciones de Chile
- 0914 **Máximo Camacho:** MICA-BBVA: A factor model of economic and financial indicators for short-term GDP forecasting.
- 0915 Angel Melguizo, Angel Muñoz, David Tuesta and Joaquín Vial: Pension reform and fiscal policy: some lessons from Chile.
- 0916 Alicia García-Herrero and Tuuli Koivu: China's Exchange Rate Policy and Asian Trade
- 0917 Alicia García-Herrero, K.C. Fung and Francis Ng: Foreign Direct Investment in Cross-Border Infrastructure Projects.
- 0918 Alicia García Herrero y Daniel Santabárbara García; Una valoración de la reforma del sistema bancario de China
- 0919 C. Fung, Alicia Garcia-Herrero and Alan Siu: A Comparative Empirical Examination of Outward Direct Investment from Four Asian Economies: China, Japan, Republic of Korea and Taiwan
- 0920 Javier Alonso, Jasmina Bjeletic, Carlos Herrera, Soledad Hormazábal, Ivonne Ordóñez, Carolina Romero and David Tuesta: Un balance de la inversion de los fondos de pensiones en infraestructura: la experiencia en Latinoamérica
- 0921 Javier Alonso, Jasmina Bjeletic, Carlos Herrera, Soledad Hormazábal, Ivonne Ordóñez, Carolina Romero and David Tuesta: Proyecciones del impacto de los fondos de pensiones en la inversión en infraestructura y el crecimiento en Latinoamérica

The analyses, opinions and findings of these papers represent the views of their

authors; they are not necessarily those of the BBVA Group.

The BBVA Economic Research Department disseminates its publications at the following website: http://serviciodeestudios.bbva.com



Interesados dirigirse a:

Servicio de Estudios Económicos BBVA

P. Castellana 81 planta 7

48046 Madrid

http://serviciodeestudios.bbva.com