

Mexico Weekly Flash

Next week...

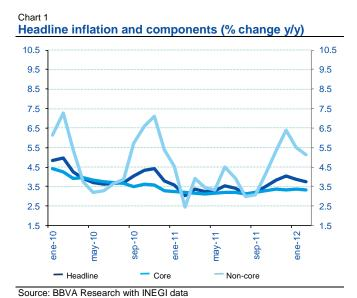
Monetary policy meeting minutes - debate remains

- This coming Friday 11 sees the release of the minutes from the monetary policy decision on April 27. After Banxico left the lending rate unchanged and showed a less accommodating tone than in the last release, we expect Board discussions to revolve around maintaining the monetary policy stance. In this regard, Board member stances on the appropriateness of cutting the interest rate after the lower-than-expected inflation figures from March and the first two weeks of April will be important.
- The exchange of opinions resulting from an unchanged inflation risk balance with regard to the previous release will
 also be important to see. Especially after recent inflation figures support the arguments of most members which,
 according to the latest minutes, believe upward risks have decreased.
- Lastly, attention will need to focus on the debate surrounding recent financial market performance and the way in which its influence on the risk balance is dealt with. This after the paragraph on the monetary stance after the last statement emphasized the role the markets have on future rate reductions. It should be stated that, with regard to this point, the last minutes set out that one of the board members attributed the postponement of a rate cut to uncertainty surrounding the global economic scenario.

Upswing in risk aversion on global markets. The favorable corporate reporting season comes to a close

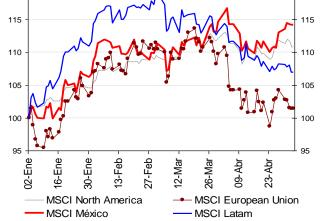
Weak global macro indicators and expectations on the ECB were the main drivers on markets last week. After starting the week at 12.9 ppd, the MXN saw falls toward 13.2 in response to US jobs data. In turn, corporate reports in Mexico support the IPC: leverage at historical lows and funding requirements covered for the year.

Chart 2





MSCI: Selected regions (100=Jan 01, 2012)



Source: BBVA Research, Banxico, Indeval

No part of this document can be reproduced, taken away or transmitted to those countries (or persons or entities from such) where distribution may be prohibited by current law. Non-compliance with these restrictions may constitute an infraction of the law in the pertinent jurisdiction. SEE IMPORTANT INFORMATION AT THE END OF THE DOCUMENT 120

Calendar: Indicators

April Inflation (Wednesday, May 9)

Forecast: -0.31m/m 3.41% y/y Cons

Consensus: -.36% m/m

Previous: 0.05

Next Wednesday sees the release of April's inflation figures, with a forecast fall mainly being due to non-core factors such as the continued reduction in livestock prices and the fall in electricity prices in different areas. We expect core inflation to rise by 0.11% m/m, kept in check due to lower price pressures for goods prices and a reduction in tourist services prices due to the start of the low season. April should be one of the best months of the year for inflation. Nonetheless, since many factors contributing to this good result are volatile, we should watch out for possible reversals, specifically in prices of agricultural products. Despite this, we believe the inflation outlook for the year has already improved considerably and inflation will likely come in below 4% for the year.

Revised March Trade Balance (Wednesday, May 9)

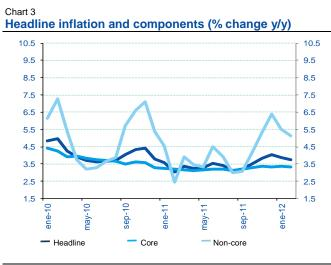
Appropriate: +1.575 bn USD Consensus: N.A.

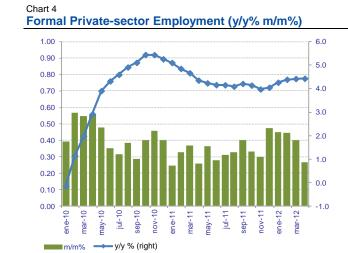
Previous: +458 md

According to the relevant trade balance data for March, Mexico recorded a trade surplus of 1.575 billion dollars with an oil surplus of 1.689 bn. Although the non-oil deficit for the period was just 123 md, the low growth rate in manufacturing exports (0.3% m/m real), lower than the monthly average over the last 12 months (0.6% m/m) stands out. This figure stands out due to the fact that imports for intermediate consumer goods in February, which boost manufacturing export growth, increased 3.9% m/m. In this way, manufacturing sales overseas were expected to see better growth. With this, the monthly growth rate in intermediate imports of -1.2% m/m real in March may be a sign of a slowdown in foreign demand.

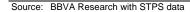
Total employment in 1Q12, unemployment rate (Friday, May 11)Forecast: 5%Consensus: N.A.Previous: 5%

The National Occupation and Employment Survey (ENOE) indicators to be released on Thursday will provide a broader overview of employment in the first quarter. This will be very important since some moderation in private formal employment and distribution was seen in April (0.27% m/m vs. 0.43% m/m over the previous three months, on average) and growth in other employment (nearly 60%) will provide further clues for job market analysis. It should be stated that to 4Q11, 65.2% of workers received between 0 and 3x minimum wage. In turn, information on the unemployment rate will also be important which remained around 5% of the EAP, as well as complementary employment rates such as under-employment or employment in critical conditions.





Source: BBVA Research with INEGI data



Markets

• Risk aversion continues to dominate markets

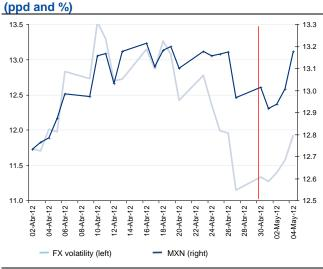
Negative economic indicators and focus on the European risk with the ECB's stance and Spanish debt issuances stood out last week. With a slight break in performance on developed and emerging country markets, the latter saw better performance despite the weakness of macroeconomic signals. In turn, Draghi's comments on the prudent use of sovereign bond purchases and interest rates remaining on hold stood out, tempering the rate cut the market seemed to start discounting. We continue to believe that market sentiment in the fact of economic signals and sovereign risk could continue to see a short-term negative bias, although we insist that adjustments would be moderate given high market liquidity.

• Earnings season ends in Mexico, with figures supporting an IPC target of 42,100pts at the end of the year.

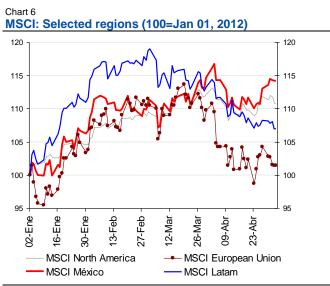
Sales increased 17.2% annually (coming in 5pp above our estimates), EBITDA was in line with a near 12% increase, while net profits saw 19.1% annual growth. The balance continues to show clear strengths with historical Net Debt / EBITDA below 1.2x (excluding Cemex, it is below 1.0x). Furthermore, the basket of companies suffices to cover maturities until the end of 2013. Finally, in historical terms and ring-fencing market movement, the value of Mexican companies came in 3.6% cheaper in terms of EV/EBITDA (9.0x) and 7.6% in terms of net profits (19.2x) thanks to the slight deleveraging and increased earnings.

MXN highly sensitive to US cyclical data

Last week flagged up the MXN's sensitivity to global news, specifically to events in the US (non-farm payroll on Friday) in a context where the Bank of Mexico kept its policy rate unchanged despite the fixed-income market starting to discount a cut. In this sense, the MXN traded in a wide range between 12.88 and 13.18 over the week. Maximum weekly levels were near 13.23, where the Banxico intervention mechanism would kick in. It should be said that in this context non-trading positions in Chicago increased by USD100mn to come in at a total USD1.6bn. The MXN's sensitivity will continue in the face of statements from Fed members and the chance of surprise inflation figures.







Source: BBVA Research and Bloomberg

Source: BBVA Research and Bloomberg

Technical Analysis

IPC Stock Market Index



The Amx bounce (16% in 2 weeks), the largest issuer on the IPC, helped the market see a positive weekly balance and stay above the 30-day rolling average (39,197pts). Over-buying in this issuer could lead to profit-taking placing the IPC below this support level and push it to the 38,000pts zone. We recommend maintaining a low investment level and expect a return to the floor or, otherwise, a break up through 40,000pts.

Previous Rec.: The spread between the rolling 10-day and 30-day averages closed and the market could retake an upward trend toward the 39,500 and 40,000 pts resistances.

The dollar again tested the support zone over the week, marked by the 30- and 50-day rolling averages, bouncing off these. It will again seek out the MXN13.20 level which it was unable to break in previous weeks. If it manages the break, MXN13.40 would be the next target.

Previous Rec.: The 10-session run in this range continues to point to an upward break toward MXN13.40, as long as it does not return below MXN13.00.



03/01/2012

3Y M BOND

MXN

13.9

12.4

12.9

12.4

11.9



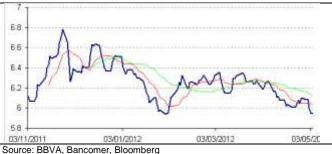
03/03/2012

83/05/20

3-YEAR M BOND: (yield): Hitting resistance at 4.9% and halting upswing. It may again test the 30-day moving average (4.75%). If it breaks this floor, the downward move may run to 4.7 or 4.6%.

Previous Rec.: Resistances at 4.9% and 5.05%, with support at 4.75%.

10Y M BOND



10Y M BOND (yield): Despite having started a bounce from 6%, it could not maintain the move. Below this floor, we continue to believe that over-selling is high. We continue to consider a bounce toward 6.15%.

Previous Rec.: It could keep bouncing to 6.4%, maintaining the floor at 6%.

No part of this document can be reproduced, taken away or transmitted to those countries (or persons or entities from such) where distribution may be prohibited by current law Non-compliance with these restrictions may constitute an infraction of the law in the pertinent jurisdiction. SEE IMPORTANT INFORMATION AT THE END OF THE DOCUMENT

Markets

• Fall on stock markets and general currency drops over the week after lower-than-expected US employment data and non-manufacturing output.

Chart 7 Stock Markets: MSCI Indices (Apr 4, 2012 index = 100)

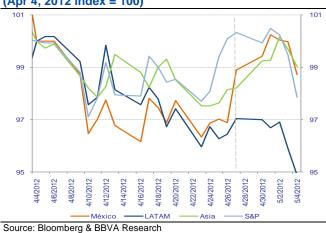
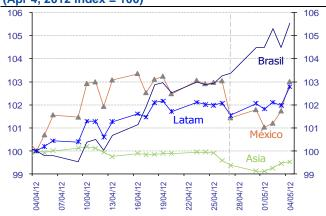


Chart 8 Foreign exchange: dollar exchange rates (Apr 4, 2012 index = 100)



Source: Bloomberg and BBVA Research. Note: LATAM includes Argentina, Brazil, Chile, Colombia and Peru. Asia includes the Philippines, South Korea, Taiwan, Singapore, Indonesia and Thailand. Non-weighted averages

 Slight increase in risk aversion at the end of the week due to US job data pointing to a slowdown in the recovery speed

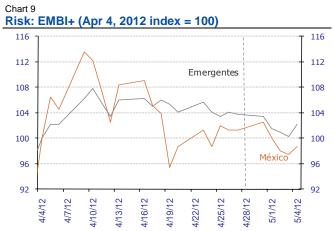
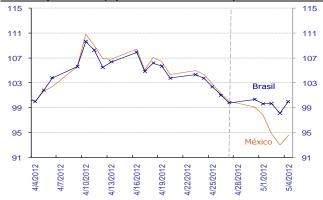


Chart 10 **Risk: 5-year CDS (Apr 4, 2012 index=100)**



Source: Bloomberg & BBVA Research

•

Long-term rates fall in Mexico and the US due to expected slowdown in US economic output

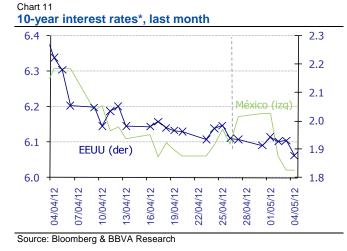


Chart 12 Carry-trade Mexico index (%)

Source: Bloomberg & BBVA Research



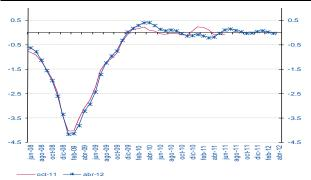
Source: BBVA Research with data from Bloomberg

No part of this document can be reproduced, taken away or transmitted to those countries (or persons or entities from such) where distribution may be prohibited by current law. Non-compliance with these restrictions may constitute an infraction of the law in the pertinent jurisdiction. SEE IMPORTANT INFORMATION AT THE END OF THE DOCUMENT

Activity, inflation, monetary conditions

Output holds positive performance, situation indicators point to 1Q12 with guarterly rates around 0.5%.

Chart 13 **BBVA Research Synthetic Activity Indicator for the** Mexican economy



Source: BBVA Research with data from INEGI, AMIA and BEA Weighted sum of 21 different indicators of activity, expenditure and expectation, based on trend series.

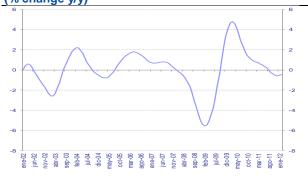
Both the recent inflation and output surprises were downward.





Source: BBVA Research with data from Banxico from the monthly surveys on the expectations of economic specialists in the private sector.

Chart 14 **Advance Indicator of Activity** (% change y/y)



Source: INEGI

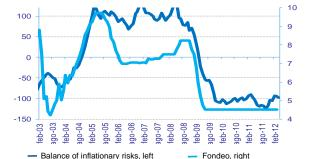


Source: BBVA Research with data from Bloomberg. Difference between recorded data and the Bloomberg consensus for seven activity variables in Mexico. Standardized index. Rises (falls): positive (negative) surprises.

Monetary conditions slightly strained due to recent exchange rate appreciation.



Chart 18 **Balance of Inflationary Risks* and Lending Rate** (standardized and %; monthly averages)



Source: BBVA Research. * Standardized and weighted index (of inflation and economic growth) based on economic indicators of economic activity and inflation. A rise in the index points to a greater weight of inflationary risks over growth risks and thus a greater possibility of monetary restriction

No part of this document can be reproduced, taken away or transmitted to those countries (or persons or entities from such) where distribution may be prohibited by current law Non-compliance with these restrictions may constitute an infraction of the law in the pertinent jurisdiction SEE IMPORTANT INFORMATION AT THE END OF THE DOCUMENT

Claudia Ceja claudia.ceja@bbva.bancomer.com +5255 5621 9715 Octavio Gutiérrez Engelmann o.gutierrez3@bbva.bancomer.com +5255 5621 9245 Iván Martínez ivan.martinez.2@bbva.com

Pedro Uriz pedro.uriz2@bbva.com



Julian Cubero juan.cubero@bbva..com

Ociel Hernández o.hernandez@bbva.bancomer.com +5255 5621 9616 Rodrigo Ortega r.ortega@bbva.bancomer.com +52 55 5621 9701 Alejandro Fuentes Pérez a.fuentes@bbva.bancomer.com +52 55 5621 9705 Arnoldo López arnoldo.lopez@bbva.com

Cecilia Posadas c.posadas@bbva.com

Av. Universidad 1200, Col. Xoco, Mexico 03339 D.F. researchmexico@bbva.bancomer.com www.bbvaresearch.com

IMPORTANT DISCLOSURES

The BBVA Group companies identified by the research analysts' names included on page 7 of this report have participated in or contributed to its preparation, including the information, opinions, estimates, forecasts and recommendations therein.

For recipients in the European Union, this document is distributed by Banco Bilbao Vizcaya Argentaria, S.A. (hereinafter called "BBVA"). BBVA is a bank supervised by the Bank of Spain and by Spain's Stock Exchange Commission (CNMV), registered with the Bank of Spain with number 0182.

For recipients in Mexico, this document is distributed by BBVA Bancomer, S.A. Institución de Banca Múltiple, Grupo Financiero BBVA Bancomer (hereinafter called "BBVA Bancomer"). BBVA Bancomer is a bank supervised by the Comisión Nacional Bancaria y de Valores de México.

For recipients in USA, this document is being distributed by BBVA Securities Inc. (hereinafter called "BBVA Securities"), a subsidiary of Banco Bilbao Vizcaya Argentaria, S.A. ("BBVA") registered with and supervised by the U.S. Securities and Exchange Commission and a member of the Financial Industry Regulatory Authority ("FINRA") and the Securities Investor Protection Corporation. U.S. persons wishing to execute any transactions should do so only by contacting a representative of BBVA Securities in the U.S. Unless local regulations provide otherwise, non-U.S. persons should contact and execute transactions through a BBVA branch or affiliate in their home jurisdiction.

BBVA and BBVA Group companies or affiliates (art. 42 of the Royal Decree of 22 August 1885 Code of Commerce), are subject to the BBVA Group Policy on Conduct for Security Market Operations which establishes common standards for activity in these entities' markets, but also specifically for analysis and analysts. This BBVA policy is available for reference at the following web site: www.bbva.com.

Analysts residing outside the U.S. who have contributed to this report are not registered with or qualified as research analysts by FINRA or the New York Stock Exchange and may not be considered "associated persons" of BBVA Securities (as such term is construed by the rules of FINRA). As such, they are not subject to NASD Rule 2711 restrictions on communications with subject companies, public appearances and trading of securities held in research analysts' accounts.

BBVA is subject to a Code of Conduct for Security Market Operations, which details the standards of the above-mentioned overall policy for the EU. Among other regulations, it includes rules to prevent and avoid conflicts of interests with the ratings given, including information barriers. This Code of Conduct for Security Market Operations is available for reference at the following web site: www.bbva.com / Corporate Governance.

BBVA Bancomer is subject to a Code of Conduct and to Internal Standards of Conduct for Security Market Operations, which details the standards of the above-mentioned overall policy for Mexico. Among other regulations, it includes rules to prevent and avoid conflicts of interests with the ratings given, including information barriers. These Code and the Internal Standards is available for reference at the following web site: www.bancomer.com/GrupoBBVABancomer/Conócenos.

BBVA Securities is subject to a Capital Markets Code of Conduct, which details the standards of the above-mentioned overall policy for USA. Among other regulations, it includes rules to prevent and avoid conflicts of interests with the ratings given, including information barriers.

EXCLUSIVELY FOR RECIPIENTS RESIDENT IN MEXICO

In the past twelve months, BBVA Bancomer has granted banking credits to the following companies covered in this report: AXTEL, ALSEA, BACHOCO, CONSTRUCCION Y SERVICIOS INTEGRALES SIGMA, DAIMLER MEXICO, EL PALACIO DE HIERRO, FACILEASING, GCC CEMENTO, GENOMMA LAB INTERNACIONAL, GEO EDIFICACIONES, GRUPO CARSO, GRUPO CASA SABA, INDUSTRIAS IDEAL, PEMEX CORPORATIVO, RUBA DESARROLLOS, TIENDAS CHEDRAUI, URBI DESARROLLOS URBANOS, VOLKSWAGEN LEASING.

In the past twelve months, BBVA Bancomer has granted Representación Común services to the following companies covered in this report: N/A

As far as it is known, a Director, Executive Manager or Manager reporting directly to the BBVA Bancomer General Manager has the same position in the following companies that may be covered in this report: Alfa, Alsea, Amx, Asur, Bimbo, CMR, Dine, Femsa, GAP, Gmodelo, Grupo financiero Inbursa, Grupo Carso, Grupo Posadas, Hogar, Invex, Kof, Kuo, Liverpool, Maseca, Oma, Peñoles, Sanborns Hermanos, Sears Roebuck, Telecom, Telefónica Móviles México, Telmex, Tenaris, Tlevisa, Urbi, Vitro.

BBVA Bancomer, and, as applicable, its affiliates within BBVA Bancomer Financial Group, may hold from time to time investments in the securities or derivatives financial instruments with underlying securities covered in this report, which represents 10% or more of its securities or investment portfolio, or 10% or more of the issue or underlying of the securities covered.

DISCLAIMER

This document and the information, opinions, estimates, forecasts and recommendations expressed herein have been prepared to provide BBVA Group's customers with general information and are current as of the date hereof and subject to changes without prior notice. Neither BBVA nor any of its affiliates is responsible for giving notice of such changes or for updating the contents hereof.

This document and its contents do not constitute an offer, invitation or solicitation to purchase or subscribe to any securities or other instruments, to undertake or divest investments, or to participate in any trading strategy. Neither shall this document nor its contents form the basis of any contract, commitment or decision of any kind.

Investors who have access to this document should be aware that the securities, instruments or investments to which it refers may not be appropriate for them due to their specific investment goals, financial positions or risk profiles, as these have not been taken into account to prepare this report. Therefore, investors should make their own investment decisions considering the said circumstances and obtaining such specialized advice as may be necessary. Other than the disclosures relating to BBVA Group, the contents of this document are based upon information available to the public that has been obtained from sources considered to be reliable. However, such information has not been independently verified by BBVA or any of its affiliates and therefore no warranty, either express or implicit, is given regarding its accuracy, integrity or correctness. To the extent permitted by law, BBVA and its affiliates accept no liability of any type for any direct or indirect losses or damages arising from the use of this document or its contents. Investors should note that the past performance of securities or instruments or the historical results of investments do not guarantee future performance.

The market prices of securities or instruments or the results of investments could fluctuate against the interests of investors. Investors should be aware that they could even face a loss of their investment. Transactions in futures, derivatives, options on securities or highyield securities can involve high risks and are not appropriate for every investor. Indeed, in the case of some investments, the potential losses may exceed the amount of initial investment and, in such circumstances; investors may be required to pay more money to support those losses. Thus, before undertaking any transaction with these instruments, investors should be aware of their operation, as well as the rights, liabilities and risks implied by the same and the underlying securities. Investors should also be aware that secondary markets for the said instruments may not exist.

BBVA or any of its affiliates' salespeople, traders, and other professionals may provide oral or written market commentary or trading strategies to its clients that reflect opinions that are contrary to the opinions expressed herein. Furthermore, BBVA or any of its affiliates' proprietary trading and investing businesses may make investment decisions that are inconsistent with the recommendations expressed herein. No part of this document may be (i) copied, photocopied or duplicated by any other form or means (ii) redistributed or (iii) quoted, without the prior written consent of BBVA. No part of this report may be copied, conveyed, distributed or furnished to any person or entity in any country (or persons or entities in the same) in which its distribution is prohibited by law. More specifically, this document is in no way intended for, or to be distributed or used by an entity or person resident or located in a jurisdiction in which the said distribution, publication, use of or access to the document contravenes the law which requires BBVA or any of its affiliates to obtain a licence or be registered. Failure to comply with these restrictions may breach the laws of the relevant jurisdiction.

The remuneration system concerning the analysts responsible for the preparation of this report is based on multiple criteria, including the revenues obtained by BBVA and, indirectly, the results of BBVA Group in the fiscal year, which, in turn, include the results generated by the investment banking business; nevertheless, they do not receive any remuneration based on revenues from any specific transaction in investment banking.

In the United Kingdom, this document is directed only at persons who (i) have professional experience in matters relating to investments falling within article 19(5) of the financial services and markets act 2000 (financial promotion) order 2005 (as amended, the "financial promotion order"), (ii) are persons falling within article 49(2) (a) to (d) ("high net worth companies, unincorporated associations, etc.") of the financial promotion order, or (iii) are persons to whom an invitation or inducement to engage in investment activity (within the meaning of section 21 of the financial services and markets act 2000) may otherwise lawfully be communicated (all such persons together being referred to as "relevant persons"). This document is directed only at relevant persons. Any investment or investment activity to which this document relates is available only to relevant persons and will be engaged in only with relevant persons.

BBVA Hong Kong Branch (CE number AFR194) is regulated by the Hong Kong Monetary Authority and the Securities and Futures Commission of Hong Kong.

This document is distributed in Singapore by the BBVA's office in this country for general information purposes and it is generally accessible. In this respect, this document does not take into account the specific investment goals, the financial situation or the need of any particular person and it is exempted from Regulation 34 of the Financial Advisors Regulation ("FAR") (as required in Section 27 of the Financial Advisors Act (Chapter 110) of Singapore ("FAA"))

BBVA, BBVA Bancomer or BBVA Securities are not authorised deposit institutions in accordance with the definition of the Banking Act 1959 nor are they regulated by the Australian Prudential Regulatory Authority (APRA)

GENERAL DISCLAIMER FOR THE EVENT THAT THE READERS HAVE ACCESSED TO THE REPORT THROUGH THE INTERNET

Internet Access

In the event that this document has been accessed via the internet or via any other electronic means which allows its contents to be viewed, the following information should be read carefully:

The information contained in this document should be taken only a general guide on matters that may be of interest. The application and impact of the laws may vary substantially depending on specific circumstances. BBVA does not warrant that this report and/or its contents published on the Internet are appropriate for use in all geographic areas, or that the financial instruments, securities, products or services that can be referenced on it are available or appropriate for sale or use in all jurisdictions or to all investors or counterparties. Recipients of this report acceding to it through the Internet are acceding on their own initiative and are responsible for compliance with local regulations applicable to them.

Changes in regulations and the risks inherent in electronic communications may cause delays, omissions, or inaccuracy in the information contained in this site. Accordingly, the information contained in the site is supplied on the understanding that the authors and editors do not hereby intend to supply any form of consulting, legal, accounting or other advice.

All images and texts are the property of BBVA and may not be downloaded from the Internet, copied, distributed, stored, re-used, re-transmitted, modified or used in any way, except as specified in this document, without the express written consent of BBVA. BBVA reserves all intellectual property rights to the fullest extent of the law.